

FOR RELEASE DECEMBER 7, 2023

# Spirituality Among Americans

7 in 10 U.S. adults describe themselves as spiritual in some way, including 22% who are spiritual but not religious

BY Becka A. Alper, Michael Rotolo, Patricia Tevington, Justin Nortey, Asta Kallo

#### FOR MEDIA OR OTHER INQUIRIES:

Becka A. Alper, Senior Researcher Achsah Callahan, Communications Manager

202.419.4372

www.pewresearch.org

#### **RECOMMENDED CITATION**

Pew Research Center, December, 2023, "Spirituality Among Americans"

# **About Pew Research Center**

Pew Research Center is a nonpartisan, nonadvocacy fact tank that informs the public about the issues, attitudes and trends shaping the world. It does not take policy positions. The Center conducts public opinion polling, demographic research, computational social science research and other data-driven research. It studies politics and policy; news habits and media; the internet and technology; religion; race and ethnicity; international affairs; social, demographic and economic trends; science; research methodology and data science; and immigration and migration. Pew Research Center is a subsidiary of The Pew Charitable Trusts, its primary funder.

© Pew Research Center 2023

# **Acknowledgments**

Pew Research Center is a subsidiary of The Pew Charitable Trusts, its primary funder. This survey and related research on religion and spirituality in the United States was funded by The Pew Charitable Trusts with support from the Lilly Endowment Inc., Templeton Religion Trust, The Arthur Vining Davis Foundations and the M.J. Murdock Charitable Trust.

This report is a collaborative effort based on the input and analysis of the following individuals. Find related reports online at <a href="mailto:pewresearch.org/religion">pewresearch.org/religion</a>.

### **Primary Researcher**

Becka A. Alper, Senior Researcher

### **Research Team**

Alan Cooperman, Director, Religion Research
Gregory A. Smith, Associate Director, Religion Research
Besheer Mohamed, Senior Researcher
Michael Rotolo, Research Associate
Patricia Tevington, Research Associate
Justin Nortey, Research Analyst
Asta Kallo, Research Assistant

### **Methods Team**

Andrew Mercer, Senior Research Methodologist
Dorene Asare-Marfo, Panel Manager
Dana Popky, Associate Panel Manager
Anna Brown, Research Methodologist
Arnold Lau, Research Methodologist

### **Editorial and Graphic Design**

Dalia Fahmy, Senior Writer/Editor
Rebecca Leppert, Copy Editor
Bill Webster, Senior Information Graphics Designer

### **Communications and Web Publishing**

Achsah Callahan, Communications Manager Reem Nadeem, Digital Producer Anna Schiller, Associate Director, Communications Stacy Rosenberg, Director, Digital Strategy

In addition, Pew Research Center is grateful to a panel of expert advisers who provided valuable advice on this project: Nancy T. Ammerman, professor emerita of sociology of religion at Boston University; Ryan Cragun, professor of sociology at The University of Tampa; Penny Edgell, professor of sociology at the University of Minnesota; Jacqui Frost, assistant professor of sociology at Purdue University; John C. Green, director emeritus of The Ray C. Bliss Institute of Applied Politics and distinguished professor emeritus of political science at The University of Akron; Jaime Kucinskas, chair and associate professor of sociology at Hamilton College; and Brian Steensland, department chair and professor of sociology at Indiana University-Purdue University Indianapolis (IUPUI).

# How we did this

Pew Research Center conducted this survey to explore what spirituality means to Americans and to see whether various beliefs, practices and experiences that people may think of as spiritual are common. For this report, we surveyed 11,201 respondents from July 31 to Aug. 6, 2023. All respondents to the survey are part of Pew Research Center's American Trends Panel (ATP), an online survey panel recruited through national random sampling of residential addresses, which gives nearly all U.S. adults a chance of selection. The survey is weighted to be representative of the U.S. adult population by gender, race, ethnicity, partisan affiliation, education, religious affiliation and other categories.

For more, refer to the <u>ATP's Methodology</u> and the <u>Methodology</u> for this report. Read the <u>questions</u> used in this report.

# **Table of Contents**

About Pew Research Center	2
Acknowledgments	3
How we did this	5
Table of Contents	6
Overview	7
1. Measuring spirituality	24
2. Spiritual beliefs	35
3. Spiritual practices	51
4. Spiritual experiences	61
5. Who are 'spiritual but not religious' Americans?	69
Methodology	87

# **Spirituality Among Americans**

7 in 10 U.S. adults describe themselves as spiritual in some way, including 22% who are spiritual but not religious


In recent decades, Americans have become less likely to identify with an organized religion. Yet a new Pew Research Center survey shows that belief in spirits or a spiritual realm beyond this world is widespread, even among those who don't consider themselves religious. The survey finds that:

- 83% of all U.S. adults believe people have a soul or spirit in addition to their physical body.
- 81% say there is something spiritual beyond the natural world, even if we cannot see it.
- 74% say there are some things that science cannot possibly explain.
- 45% say they have had a sudden feeling of connection with something from beyond this world.
- 38% say they have had a strong feeling that someone who has passed away was communicating with them from beyond this world.
- 30% say they have personally encountered a spirit or unseen spiritual force.

Overall, 70% of U.S. adults can be considered "spiritual" in some way, because they think of themselves as spiritual people or say spirituality is very important in their lives.

### Most Americans believe people have a soul or spirit

% of U.S. adults who say ...



Source: Survey of U.S. adults conducted July 31-Aug. 6, 2023. "Spirituality Among Americans"

#### PEW RESEARCH CENTER

These are among the key findings of a new Pew Research Center survey of American spirituality, conducted July 31-Aug. 6, 2023, among a nationally representative sample of 11,201 members of our American Trends Panel.

This report covers the following topics:

- Measuring spirituality
- Spiritual beliefs
- Spiritual practices
- Spiritual experiences
- Who are 'spiritual but not religious' Americans?

# Is spirituality increasing?

Because this is the first time Pew Research Center has asked many of these questions about beliefs, practices and experiences that may be viewed as spiritual, we do not know whether they are more – or less – common today than they were in the past.

Previous research has found a <u>decline in traditional religious beliefs and practices</u>. That includes a drop in the shares of U.S. adults who say they <u>believe in God</u> with absolute certainty, <u>attend</u> <u>religious services regularly</u>, pray daily and consider religion to be very important in their lives.

Some news articles have speculated that young Americans may be turning away from organized religion and <u>replacing it with their own mix of spiritual elements</u> drawn from many sources, including <u>Asian religions</u> and <u>Native American traditions</u>, as well as New Age beliefs about crystals, <u>tarot cards</u> and the like. Media coverage has often focused, in particular, on people who describe themselves as <u>"spiritual but not religious."</u>

While Pew Research Center surveys have documented <u>a decline since 2007 in the percentage of Americans who identify as Christian</u>, the evidence that "religion" is being *replaced* by "spirituality" is much weaker, partly because of the difficulty of defining and separating those concepts.

This survey is intended to help fill the gap. We plan to use our new questions about spiritual beliefs, practices and experiences as a baseline, re-asking them periodically to see which measures are rising, which are falling and which are stable. And rather than imposing a definition of spirituality, we will let survey respondents tell us what it means to them and how they practice it.

### Sidebar: What is spirituality?

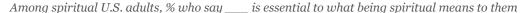
In an effort to understand what Americans have in mind when they talk about spirituality, the survey asked respondents to explain, in their own words, what "spiritual" means to them. Fully 27% define "spiritual" by mentioning beliefs or faiths associated with organized religion, such as belief in God (12%); Jesus, the Holy Spirit or elements of Christian theology (8%); or obedience to religious teachings (5%).


Many also say the word "spiritual" is about connections (24%), frequently with God but also, in some cases, with one's inner self. One-in-ten Americans say the term relates to understanding themselves or guiding their own behavior, including being kind or respectful (4%), finding inner peace (2%), purpose or meaning (2%) or a sense of guidance and direction (2%).

These open-ended responses illustrate the difficulty of separating "spirituality" from "religion" and suggest that for many Americans, there is no clear dividing line.

To further explore the meaning of spirituality and its overlap with religion, the survey presented "spiritual" Americans (i.e., those who consider themselves spiritual or who say spirituality is very important in their lives) with a list of items and asked them to say which ones are "essential" to what being spiritual means to them. They could select as many items as they wished.

# Most spiritual Americans say being connected with 'something bigger than myself' is essential to being spiritual





Note: "Spiritual" are those who say they think of themselves as spiritual or that spirituality is very important in their lives. Source: Survey of U.S. adults conducted July 31-Aug. 6, 2023. "Spirituality Among Americans"

#### PEW RESEARCH CENTER

Overall, the top three answers – out of 10 possible items – were "being connected with something bigger than myself" (74%), "being connected with God" (70%) and "being connected with my true self" (64%).

#### PEW RESEARCH CENTER

Smaller but still substantial shares of respondents (roughly four-in-ten or more) chose items such as "being open-minded," "being connected with nature," "following a religious faith," "finding a set of beliefs that I make for myself" and "being connected with other people."

For more discussion of what Americans mean by spirituality, jump to <a href="Chapter 1">Chapter 1</a>

# Americans' beliefs about spirits and the afterlife

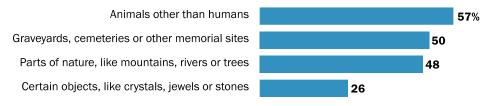
An overwhelming majority of U.S. adults (83%) say they believe that people have a soul or spirit in addition to their physical body. A smaller majority (57%) believes that animals other than humans can have their own spirits or spiritual energies.

Half of Americans believe that spirits can inhabit burial places, such as graveyards, cemeteries or other memorial sites. And a similar share (48%) says that parts of the natural landscape – such as mountains, rivers or trees – can have spirits or spiritual energies.

About a quarter of U.S. adults believe that spirits or spiritual energy can reside in certain objects, such as crystals, jewels or stones (26%).

# Roughly half of Americans believe that animals, graveyards and parts of nature can have spirits or spiritual energies





Source: Survey of U.S. adults conducted July 31-Aug. 6, 2023. "Spirituality Among Americans"

### What do Americans believe about life after death?

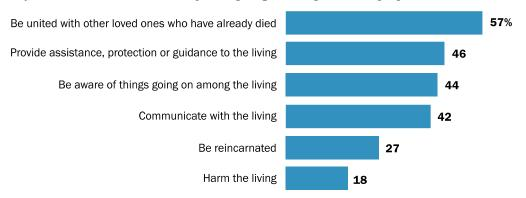
The survey finds that 71% of Americans believe in heaven, while somewhat fewer – 61% – believe in hell and 60% believe in both. These numbers have held steady in recent years.¹ But there is less consensus about whether the dead have various powers, such as the ability to follow what is happening in this world and to watch out for loved ones who are alive.

We explored these beliefs for the first time by asking whether it is "definitely true," "probably true," "probably not true" or "definitely not true" that people who have already died can do a variety of things. (Respondents also were able to say they were "not sure.")

More than half of U.S. adults (57%) believe that in the afterlife, people definitely or probably can reunite with loved ones who also have died.

### 42% of Americans believe the dead can communicate with the living

% of U.S. adults who believe it is definitely or probably true that people who have died can ...



Source: Survey of U.S. adults conducted July 31-Aug. 6, 2023. "Spirituality Among Americans"

### PEW RESEARCH CENTER

About four-in-ten or more Americans say that dead people definitely or probably can assist, protect or guide the living (46%), be aware of what's going on among the living (44%) or communicate with people who are still living (42%). Overall, U.S. adults are more than twice as likely to say that the dead can *help* the living (46%) as they are to say that the dead can *harm* the living (18%).

<sup>&</sup>lt;sup>1</sup> Pew Research Center has asked about belief in heaven and hell on four previous occasions in American Trends Panel (ATP) surveys since 2017. The results have been fairly stable, hovering between 71% and 74% of U.S. adults who say they believe in heaven and 60% to 62% who say they believe in hell. Refer to the Topline for details.

About a quarter of U.S. adults believe it is definitely or probably true that the dead can be reincarnated (27%), defined in the survey as being "reborn again and again in this world."<sup>2</sup>

<sup>&</sup>lt;sup>2</sup> Several of our surveys have asked about reincarnation in a "Yes/No" format, most recently on the ATP in 2021, as well as in a 2009 telephone survey about mystical experiences. However, those surveys are not directly comparable with the 2023 survey of spirituality among Americans because of differences in question wording and/or methodology.

# Spiritual experiences and practices

Some kinds of spiritual experiences seem to be relatively common. For example, 46% of U.S. adults say that at least once or twice a month they feel a deep sense of wonder about the universe. A similar share (44%) say they feel a deep sense of spiritual peace and well-being that often.

# 44% of Americans say they feel a deep sense of spiritual peace and well-being at least once or twice a month



Source: Survey of U.S. adults conducted July 31-Aug. 6, 2023. "Spirituality Among Americans"

#### PEW RESEARCH CENTER

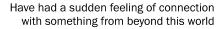
Feeling a deep sense of connection with humanity and feeling "the presence of something from beyond this world" are less common. Still, about one-fifth of Americans or more say they have such feelings at least once or twice a month.

To gauge experiences that may be relatively rare, we asked respondents whether they have ever had specific otherworldly experiences.

Fully 45% say they have had a sudden feeling of connection with something from beyond this world, and 38% say they've had a strong feeling that someone who previously passed away was communicating with them from beyond this world. Three-in-ten say they believe in spirits or unseen spiritual forces *and* also say they have personally encountered one.

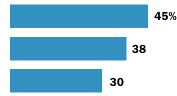
# 45% of Americans have ever had a sudden feeling of connection with something from beyond this world

% of U.S. adults who say they ...



Have had a strong feeling that someone who has passed away was communicating with them from beyond this world

Believe spirits or unseen spiritual forces exist and they have personally encountered one



Source: Survey of U.S. adults conducted July 31-Aug. 6, 2023. "Spirituality Among Americans"

### How do Americans practice spirituality?

To measure some common spiritual practices, we asked survey respondents how often they pursue five activities: looking inward or centering themselves, meditating, doing yoga, exercising and spending time in nature.

Whether these activities are spiritual depends, of course, on one's definition of spirituality. As previously noted, many Americans explain the meaning of "spiritual" by talking about various kinds of connections – such as with God or something bigger than themselves, with their innermost selves, with loved ones who have died or with all humanity.

With that understanding of spirituality in mind, we asked survey respondents to select the *most important reason* why they engage in each of these activities: Is it to "feel connected" with something bigger than themselves, with their "true self" or with other people? Is it to get health benefits, including relaxation? To have fun and enjoy the experience? Or for other reasons?

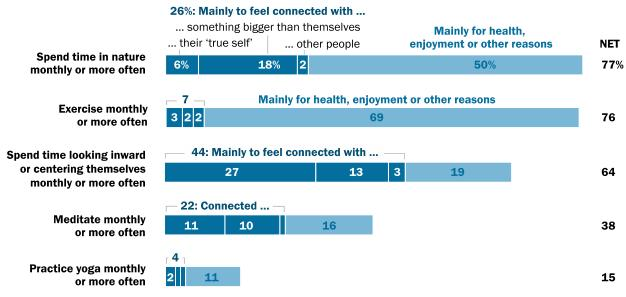
A total of 77% of U.S. adults say they spend time in nature at least a few times a month, and 26% say they do so mainly to feel connected, such as with something bigger than themselves (18%) or with their "true self" (6%). Half of Americans say they spend time in nature mainly for health benefits, to enjoy themselves or for other reasons.

By comparison, fewer Americans (64%) say they look inward or center themselves at least a few times each month. But a relatively large share – 44% of all U.S. adults – say they look inward or center themselves mainly to feel connected, including 27% who do it mainly to feel connected with their "true self."

Roughly four-in-ten Americans meditate at least a few times a month (38%), including 22% of U.S. adults who meditate mainly to connect with their "true self" (11%) or with something bigger than themselves (10%).

# Many Americans say they explore nature or center themselves mainly to connect with their 'true self' or with something bigger than themselves

% of U.S. adults who say they do each of the following



Note: Those who did not answer the question about the main reason they engage in the corresponding activity are not shown. Figures may not add to subtotals indicated due to rounding.

Source: Survey of U.S. adults conducted July 31-Aug. 6, 2023.

PEW RESEARCH CENTER

### How many Americans gather in spiritual communities?

Americans are more likely to report gathering in religious communities than meeting in spiritual groups. Fully 39% of U.S. adults say they are involved in a religious community, such as a church or religious congregation, while 14% say they are involved in "a spiritual community, such as a group that helps [them] find a connection with something bigger than [themselves], nature or other people."

Moreover, most people who are involved in a spiritual community are also involved in a religious one: 10% of U.S. adults say they are involved in both kinds of groups, while just 4% of all U.S. adults say they are involved in a spiritual community and *not* a religious one.

<sup>&</sup>quot;Spirituality Among Americans"

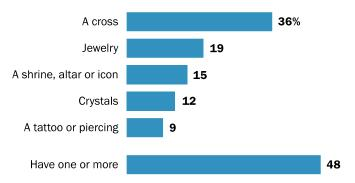
# What kinds of things do Americans have for spiritual reasons?

More than one-third of U.S. adults say they have a cross for spiritual purposes, and 19% say they have some jewelry (which could also be a cross) that serves a spiritual purpose.

Also, 15% of Americans say they maintain a shrine, altar or icon in their home; 12% possess crystals for spiritual purposes; and 9% have a tattoo or piercing for a spiritual purpose.

# 48% of Americans have at least one of the following for spiritual purposes

% of U.S. adults who say they have \_\_\_\_ for spiritual purposes



Source: Survey of U.S. adults conducted July 31-Aug. 6, 2023. "Spirituality Among Americans"

# How many Americans are spiritual?

**Seven-in-ten U.S. adults think of themselves as spiritual or say that spirituality is very important in their lives.** To be sure, most of these people also consider themselves religious or say that religion is very important in their lives. There is enough overlap between what people mean by "spirituality" and what they have in mind by "religion" that nearly half of U.S. adults indicate they are *both* religious and spiritual.

**Still, 22% of U.S. adults fall into the category of spiritual but** *not* **religious.** The new survey offers a rich portrait of this group, showing what beliefs they hold, how they practice their spirituality, and how they tend to differ from U.S. adults who embrace the "religious" label.

# 22% of Americans are spiritual but not religious

% of U.S. adults who are \_\_\_\_



Note: Figures may not add to 100% or to subtotals indicated due to rounding. "Spiritual" are those who say they think of themselves as spiritual or that spirituality is very important in their lives. "Religious" are those who say they think of themselves as religious or that religion is very important in their lives.

Source: Survey of U.S. adults conducted July 31-Aug. 6, 2023.


"Spirituality Among Americans"

# What do 'spiritual but not religious' people believe?

The survey finds that on many questions, "**spiritual but not religious**" **Americans – SBNRs, for short – are no** *more* **spiritual, on average, than U.S. adults who are both religious and spiritual.** For example, large majorities in both groups say they believe "people have a soul or spirit in addition to their physical body." Smaller majorities of both groups believe in the existence of "spirits or unseen spiritual forces."

# By several measures, SBNRs are no more spiritual than Americans who are both religious and spiritual

% of U.S. adults who say ...



Note: "SBNRs" are those who are spiritual but not religious. "Spiritual" are those who say they think of themselves as spiritual or that spirituality is very important in their lives. "Religious" are those who say they think of themselves as religious or that religion is very important in their lives.

Source: Survey of U.S. adults conducted July 31-Aug. 6, 2023.

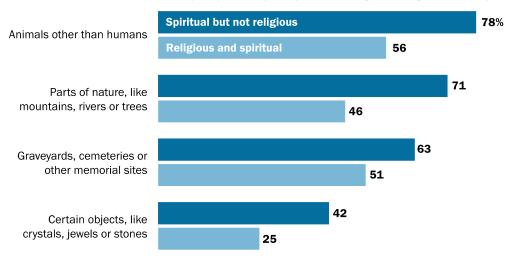
"Spirituality Among Americans"

PEW RESEARCH CENTER

But SBNRs are more likely to see spiritual forces at work in nature. For example, 71% of SBNRs believe that spirits or spiritual energies can be found in parts of nature like mountains, rivers or trees. Far fewer adults who are both religious and spiritual (46%) share this belief. Also, most SBNRs say that being connected with nature is "essential" to what being spiritual means to them (59%), an outlook that is less common among Americans who describe themselves as both religious and spiritual (35%).

# SBNRs are more likely than religious-and-spiritual Americans to say animals, places, objects can have spirits

% of U.S. adults who believe each of the following things can have spirits or spiritual energies



Note: "SBNRs" are those who are spiritual but not religious. "Spiritual" are those who say they think of themselves as spiritual or that spirituality is very important in their lives. "Religious" are those who say they think of themselves as religious or that religion is very important in their lives.

Source: Survey of U.S. adults conducted July 31-Aug. 6, 2023.

"Spirituality Among Americans"

PEW RESEARCH CENTER

**SBNRs are much less likely than Americans who are both religious and spiritual to believe in the God of the Bible** (20% vs. 84%). On the other hand, they are much *more* likely to say they believe there is "some other higher power or spiritual force in the universe" (73% vs. 15%).

**Spiritual but not religious Americans express more negative views of organized religion than religious-and-spiritual adults do.** For example, 42% of SBNRs say religion causes division and intolerance, while just 12% of religious-and-spiritual adults take that position. And 13% of SBNRs say that the statement "religion encourages people to do the right thing and treat other people well," describes their views a "great deal" compared with 57% of Americans who are both religious and spiritual.

**Very few SBNRs attend religious worship services.** Just 2% say they attend weekly or more often, compared with 40% of adults who are both religious and spiritual. SBNRs are also less likely than religious-and-spiritual Americans to say they are involved in a spiritual community that is extremely or very important to them (5% vs. 14%).

But SBNRs are somewhat more likely than religious-and-spiritual U.S. adults to spend time "looking inward or centering" themselves: 78% of SBNRs say they do this at least a few times each month, as do 67% of adults who are both religious and spiritual.

And, although they don't consider themselves religious or say religion is very important in their lives, **many SBNRs** *do* **claim a religious affiliation.** When asked about their present religion, 45% say they are affiliated with a religion – including 21% who identify as Protestant and 12% who identify as Catholic – while 54% say they are religiously unaffiliated (i.e., atheist, agnostic or "nothing in particular").

For more information on spiritual but not religious Americans, including their political leanings and their age, education, gender and other demographic characteristics, go to <a href="#">Chapter 5</a>.

# 1. Measuring spirituality

How does one go about counting the number of spiritual people in the United States? And how do Americans define spirituality? In preparation for this survey, we reviewed the academic literature on spirituality and consulted with scholars who have published on the topic. It quickly became clear that there is no single, widely accepted definition of spirituality.

Some experts view spirituality as a broad realm and see organized religions as a small part of it.<sup>3</sup> Others view religion and spirituality as overlapping circles, often with religious traditions being the bigger circle in American life.<sup>4</sup> Some define spirituality as beliefs or experiences connected with the supernatural: "something beyond" humans or beyond the material world. Others think spirituality also can be about looking inward into the depths of the self, or about <u>feeling connected</u> with other humans, other creatures or nature.

One common perception is that the label of "religious" has been <u>tarnished by scandals</u>, while the label of "spiritual" carries <u>mostly positive associations</u>. As a result, it's possible that declining numbers of Americans may describe themselves as religious and rising numbers may call themselves spiritual, even if their underlying beliefs and practices haven't really changed. This means it is important to measure the way people label themselves separately from what they believe, what they have experienced, and how they practice whatever they consider to be religion and/or spirituality.

<sup>&</sup>lt;sup>3</sup> Sun, Anna. 2022. <u>"Fearful asymmetry: Rethinking the boundaries between religion and spirituality."</u> In Steensland, Brian, Jaime Kucinskas and Anna Sun, eds. "Situating Spirituality."

<sup>&</sup>lt;sup>4</sup> Boston University sociologist Nancy Ammerman has warned against framing spirituality as an alternative to organized religion, contending that "this either/or distinction not only fails to capture the empirical reality of American religion, it does no justice to the complexity of spirituality." Ammerman, Nancy T. 2013. "Spiritual but not religious? Beyond binary choices in the study of religion." Journal for the Social Scientific Study of Religion.

For all these reasons, we did not begin this research project with preconceived definitions of spirituality or religion. Rather, we took a practical or functional approach, posing a series of questions to a nationally representative sample of U.S. adults:

- Do you think of yourself as spiritual? (Yes or No)
- Do you think of yourself as religious? (Yes or No)
- How important is spirituality in your life? (Very, Somewhat, Not too, or Not at all important)
- How important is religion in your life? (Very, Somewhat, Not too, or Not at all important)

We also posed a follow-up question to those who think of themselves as spiritual or who say spirituality is very important to them, presenting a list of 10 possible aspects of spirituality and asking them to say which ones are essential to them.

And, we asked *all* the survey respondents, no matter how they labeled themselves, to tell us in their own words what "spiritual" means to them.

This chapter details how our sample of more than 11,000 U.S. adults answered that set of questions and how we categorized them, depending on their answers, into four groups:

- Religious and spiritual (48% of U.S. adults)
- Spiritual but not religious (22%)
- Religious but not spiritual (10%)
- Neither spiritual nor religious (21%)

Other chapters look, separately, at how the respondents answer many other questions about their beliefs, practices and experiences.

This approach allows us to compare the beliefs, practices and experiences of people in each of our four categories and, especially, to look for the distinguishing characteristics of Americans who are in the spiritual but not religious (SBNR) category, which is summarized briefly in the <u>Overview of this report</u> and detailed in the <u>final chapter</u>.

# Who says they are spiritual or religious?

The survey asked whether Americans think of themselves as spiritual and, separately, whether they think of themselves as religious. Among Americans overall:

- 64% think of themselves as spiritual, and 53% think of themselves as religious.
- 38% think of themselves as both religious and spiritual.
- 25% think of themselves as spiritual but not religious, and 14% consider themselves religious but not spiritual.

U.S. adults were also asked how important spirituality is in their lives and, separately, how important religion is in their lives.

- 40% say spirituality is very important in their lives, and 38% say that religion is very important.
- 30% of Americans say that both spirituality and religion are very important in their lives.
- 10% say spirituality is very important in their lives but religion is not, and 8% say religion is very important but spirituality is not.

# The survey asked U.S. adults whether they think of themselves as spiritual and also whether they think of themselves as religious ...

% who said yes to	
Both questions	38
Just the 'spiritual' question	25
Just the 'religious' question	14
Neither question	22

# ... we also asked them how important spirituality is in their lives and how important religion is in their lives ...

% who said 'very important' to				
Both questions	30			
Just the 'spirituality' question	10			
Just the 'religion' question	8			
Neither guestion	52			

# ... when we put it all together, the data shows that 22% are spiritual but not religious

% who are	
Spiritual but not religious	22
Religious and spiritual	48
Religious but not spiritual	10
Neither spiritual nor religious	21
Source: Survey of U.S. adults conducted July 3	31-Aug. 6, 2023.

Putting these all together, 70% of Americans think of themselves as spiritual or say that spirituality is very important in their lives. And 58% think of themselves as religious or say that religion is very important in their lives. In total:

- 22% of Americans are spiritual but not religious (SBNR).
- 48% are religious and spiritual.
- 10% are religious but not spiritual.
- 21% are neither spiritual nor religious.

### How religious affiliation fits into this picture

Most Americans who are affiliated with a religion are both religious and spiritual (64%). This includes 79% each of evangelical Protestants and members of the historically Black Protestant tradition, as well as 56% each of mainline Protestants and Catholics.

Of the U.S. religious groups that are large enough to be analyzed separately in this report, Jews are the most likely to be spiritual but not religious (29%) and the least likely to be both religious and spiritual (27%).<sup>5</sup>

The survey included respondents of many other religious backgrounds, including members of the Church of Jesus Christ of Latter-day Saints (widely known as Mormons), Muslims, Hindus and Buddhists. But there are <u>not enough respondents from these smaller groups</u> to report on their answers separately.

About half of religiously unaffiliated adults – those who answer a question about their religion by saying they are atheist, agnostic or "nothing in particular" – are neither spiritual nor religious (48%), including 80% of atheists and 58% of agnostics.

<sup>&</sup>lt;sup>5</sup> This is consistent with prior research, including Pew Research Center's report on <u>Jewish Americans in 2020</u>, which finds that U.S. Jews are <u>less religious</u>, on average, than the overall U.S. <u>public</u> by conventional measures such as belief in God and attendance at religious services.

### 22% of Americans are spiritual but not religious

% of U.S. adults who are ...

	Spiritual but not religious	Religious and spiritual	Religious but not spiritual	Neither spiritual nor religious	NET Religious	NET Spiritual
	%	%	%	%	%	%
U.S. adults	22	48	10	21=100	58	70
Religiously affiliated	14	64	13	8	77	79
Protestant	11	72	12	5	83	83
Evangelical	8	79	10	3	89	87
Mainline	19	56	15	10	71	75
Historically Black Prot.	8	79	10	4	89	87
Catholic	14	56	18	12	74	70
Jewish	29	27	11	33	38	56
Religiously unaffiliated	38	12	3	48	14	49
Atheist	19	1	<1	80	1	20
Agnostic	38	3	1	58	4	41
Nothing in particular	43	17	4	36	21	60
Men	19	44	11	26	54	63
Women	24	52	9	15	61	76
Ages 18-29	24	31	13	32	44	55
30-49	24	44	8	24	52	68
50-64	22	54	9	15	64	76
65+	17	59	11	14	70	76
White	22	46	9	23	54	68
Black	17	67	8	8	75	84
Hispanic	21	46	16	18	61	66
Asian	23	37	11	29	48	61
Rep/lean Rep	16	58	11	15	69	74
Dem/lean Dem	27	38	9	27	46	65

Note: Figures may not add to 100% or to subtotals indicated due to rounding. "Spiritual" are those who say they think of themselves as spiritual or that spirituality is very important in their lives. "Religious" are those who say they think of themselves as religious or that religion is very important in their lives. White, Black and Asian adults include those who report being only one race and are not Hispanics are of any race. Estimates for Asian adults are representative of English speakers only.

Source: Survey of U.S. adults conducted July 31-Aug. 6, 2023.

<sup>&</sup>quot;Spirituality Among Americans"

### **Essential elements of spirituality**

To further gauge how Americans think about spirituality, the survey asked those who are spiritual whether each of 10 items is "essential," "important but not essential," or "not important" to what being spiritual means to them.

Most **spiritual Americans** say "being connected with something bigger than myself" (74%) is essential to what being spiritual means to them, along with "being connected with God" (70%) and "being connected with my true self" (64%).

Many also say "being open-minded" (53%), "being connected with nature" (43%), "following a religious faith" (40%), "being connected with other people" (39%) or "finding a set of beliefs that I make for myself" (39%) are essential to being spiritual.

Fewer spiritual Americans say "being connected with loved ones who have passed" (31%) or "continuing family traditions" (27%) are essential to what being spiritual means to them.

# Connecting with 'something bigger than myself' or with God most essential to being spiritual

Among spiritual U.S. adults, % who say each of the following is \_\_\_\_\_ to what being spiritual means to them

....

	Essential	Important, but not essential	Not important
	%	%	%
Being connected with something bigger than myself	74	19	6
Being connected with God	70	16	14
Being connected with my 'true self'	64	25	11
Being open-minded	53	33	13
Being connected with nature	43	38	19
Following a religious faith	40	29	30
Being connected with other people	39	46	14
Finding a set of beliefs that I make for myself	39	29	31
Being connected with loved ones who have passed	31	35	33
Continuing family traditions	27	44	28

Note: Those who did not answer are not shown. "Spiritual" are those who say they think of themselves as spiritual or that spirituality is very important in their lives.

Source: Survey of U.S. adults conducted July 31-Aug. 6, 2023. "Spirituality Among Americans"

What do people in different religious groups think is essential to being spiritual?

**Evangelical Protestants** and members of the **historically Black Protestant** tradition who describe themselves as spiritual (either by saying that they think of themselves as spiritual or that spirituality is very important in their lives) stand out for a tendency to say that "being connected with God" is essential to what being spiritual means to them. Fully 92% of evangelicals and 89% of members of historically Black Protestant churches who are spiritual take this position. They are also the most likely of the large religious groups analyzed to say that "following a religious faith" is essential.

Compared with spiritual adults who are affiliated with a religion, **unaffiliated spiritual adults** are more likely to say that "being open-minded" (70%) and "being connected with nature" (63%) are essential to what being spiritual means to them.

Across the board, spiritual Americans in most of the demographic groups included in this analysis say that "being connected with something bigger than myself" is essential to what being spiritual means to them.

The survey also asked spiritual adults whether there is anything else (other than the 10 listed items) they consider essential to what spirituality means to them. Respondents could answer this open-ended question however they wished. Among the more common answers were being kind or respectful (9%); believing in Jesus, the Holy Spirit or other elements of Christian theology (5%); and following religious teachings or scripture (4%).

(For more details, go to the Topline.)

# What spiritual Americans consider essential to their spirituality

Among spiritual U.S. adults, % who say \_\_\_\_ is essential to what being spiritual means to them

	Being connected with something bigger than myself	Being connected with God	Being connected with my 'true self'	Being open- minded	Being connected with nature		Being connected with other people	Finding a set of beliefs that I make for myself	Being connected with loved ones who've passed	Continuing family traditions
	%	%	%	%	%	%	%	%	%	%
Religiously affiliated	77	81	60	49	37	49	39	36	31	30
Protestant	80	86	55	44	30	53	38	32	25	26
Evangelical	83	92	49	36	23	60	36	24	19	23
Mainline	75	73	58	53	42	34	39	40	34	28
Historically Black Prot.	78	89	76	57	35	60	40	44	32	32
Catholic	74	76	66	54	44	42	40	46	41	39
Religiously unaffiliated	64	34	75	70	63	9	39	46	32	19
Agnostic	75	14	80	76	73	<1	51	49	35	11
Nothing in particular	63	40	74	69	61	11	36	45	31	21
Men	71	68	60	50	40	40	35	35	28	25
Women	76	72	66	56	44	40	42	41	33	29
Ages 18-29	67	50	69	59	48	30	39	43	32	22
30-49	74	67	65	55	44	39	38	39	33	27
50-64	75	77	63	53	41	42	40	37	30	29
65+	78	79	59	48	40	44	40	37	30	29
White	75	69	58	51	39	38	38	36	29	25
Black	78	82	78	60	43	49	43	44	34	31
Hispanic	73	71	70	56	54	41	41	42	35	36
Asian	58	54	62	61	48	36	48	48	39	31
Rep/lean Rep	76	79	55	42	34	47	35	33	28	28
Dem/lean Dem	74	60	73	66	52	32	43	45	35	27

Note: "Spiritual" are those who say they think of themselves as spiritual or that spirituality is very important in their lives. White, Black and Asian adults include those who report being only one race and are not Hispanic. Hispanics are of any race. Estimates for Asian adults are representative of English speakers only. Atheists and Jewish Americans are not shown because of insufficient sample size. Source: Survey of U.S. adults conducted July 31-Aug. 6, 2023.

<sup>&</sup>quot;Spirituality Among Americans"

# What does 'spiritual' mean?

In addition to asking spiritual respondents what they view as essential to being spiritual, we also asked all surveyed respondents to describe, *in their own words*, what the term "spiritual" means to them. We categorized their responses based on the types of beliefs, experiences or other concepts they mentioned.

Fully 27% give descriptions tied to **organized religion**. For example, they cite belief in God (12%), or belief in Jesus, the Holy Spirit or other elements of Christian theology (8%). On the other hand, 4% say explicitly that spirituality is separate from or **outside of organized religion** – including opposition to, or nonparticipation in, organized religion (1%).

About one-third of respondents (32%) offer responses that mention beliefs in what we categorized as "**something else**," such as belief in a higher power (14%) or belief in the unseen or otherworldly (7%).

About one-quarter of Americans, when asked to describe the term "spiritual" in their own words, mention **connections** (24%), such as with God (12%), nature (4%) or with themselves (4%).

One-in-ten Americans say the term relates to **understanding themselves or guiding their own behavior**, including efforts to be kind or respectful (4%), finding inner peace (2%), purpose and meaning (2%) or a sense of guidance and direction (2%).

# Many Americans say 'spiritual' means belief in higher power or God

% of U.S. adults who say the term "spiritual" means ...

	%
Belief in organized religion	27
Belief in God	12
Belief in Jesus, the Holy Spirit or other elements of Christian theology	8
Obedience to God/following scripture, religious teachings	5
Faith/faithfulness	4
Religion/religious	4
Belief in something else	32
Belief in higher power	14
Belief in the unseen/otherworldly	7
Souls/spirits	6
Belief in something more/bigger than self	3
Life after death	3
Energy/vibrations	2
Universe	2
Belief outside of organized religion	4
Belief outside of religion/the church	3
Opposition/nonparticipation in organized religion	1
Connections	24
Connections with God	12
Connections with nature, outside world	4
Connections with self	4
Connections with higher power	3
Connections with other people, humanity	2
Connecting with something more/bigger than self	1
Connecting with the unseen/otherworldly	1
Related to self and others	10
Being kind/respectful	4
Inner peace	2
Purpose/meaning	2
Sense of guidance/direction	2
Mindfulness	1

Note: This was an open-ended question. Results may not add to subtotals indicated because more than one response was permitted. Up to three responses were coded. Not all responses are shown. Refer to Topline for full list of responses.

Source: Survey of U.S. adults conducted July 31-Aug. 6, 2023.

<sup>&</sup>quot;Spirituality Among Americans"

### In their own words, how some respondents described what 'spiritual' means to them

Here are a few of the thousands of answers we got to this open-ended question, lightly edited for spelling and grammar:

"Being one with your soul, emotions, feelings, actions."

"It means having a relationship with God and a belief system that includes a responsibility to do what is right."

"Connecting with the creator who is the source of my existence. Providing strength, guidance, hope and peace. The word of God provides direction for my life."

"I believe that God is, in part, a spirit, and that each of us (humans) has a spirit. God is the Holy Spirit, and I have given my life – all of it (spirit, mind, body) – to Him. To live spiritually is walking in the knowledge and conviction of that previous statement and personally living in accordance with the Bible in how it instructs."

"Not adhering to any particular religion, but acknowledging higher powers that exist above all that is."

"Believing in something larger and more creative than science."

"I believe there is a God who is a higher power to all that exists. I don't have to attend a church to feel that God is everywhere and in the beauty of everything."

"I believe that there is a force bigger than me just not necessarily a god or deity."

"Spiritual means to discover your own self by deep meditation and contemplation. Love everyone, hate none."

"That [I] respect the Earth and life of the planet. Live intentionally as possible, with care."

"One with the universe!"

"I associate spiritual with religious. Something that takes me outside of my everyday life. Both a chance to have moments of reflection and solace and continue generational customs and practices."

"[B]eing spiritual means to tune in with your inner self and your soul and reflect on what you believe controls things. To think about and believe whatever you feel exists that's bigger than us and whether or not it has a grand plan for us and our world."

"The belief that a supreme being is the creator and ultimate controller of the universe, and that humans' existence in this realm is transient."

"To me, spiritual means to be in touch with nature, see the beauty in everything, feel the love of Mother Nature, to know that there is something out there that is greater than me, that loves me, that looks out for me. I find that mostly in nature – the sun, the moon, trees, flowers, wild bunnies running through my yard, the deer standing stoically as if posing for me to enjoy their beauty. In addition, I try to follow the teaching of Jesus, because he had some pretty good advice."

# 2. Spiritual beliefs

Americans hold a wide range of beliefs about spirits and related matters. Some views that may be considered spiritual – such as belief in God or another "higher power" – are very common across all major demographic groups, including among many religiously unaffiliated Americans.

Some other beliefs – such as in the possibility of reincarnation, or in spiritual energy within crystals and stones – are much less common.

About nine-in-ten U.S. adults believe in God or another higher power, including 54% who say they believe in "God as described in the Bible" and 34% who say they don't believe in the biblical depiction of God but do believe there is "some other higher power or spiritual force in the universe."

More than eight-in-ten Americans believe that people have a soul or spirit (83%) and 81% say there is something spiritual beyond the natural world, even if we cannot see it.

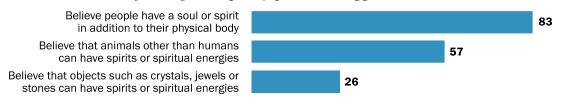
In addition, majorities of U.S. adults believe in heaven (71%) and hell (61%), and more than half say that it is "probably" or "definitely" true that the deceased can be reunited with loved ones who have already died. (Far fewer say this is "probably not" or "definitely not" true.)

### 88% of Americans believe in God of the Bible or another higher power

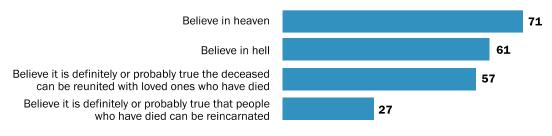
% of U.S. adults who believe the following about the supernatural



% of U.S. adults who believe the following about spirits/spiritual energy



% of U.S. adults who believe the following about the afterlife



Source: Survey of U.S. adults conducted July 31-Aug. 6, 2023. "Spirituality Among Americans"

#### **PEW RESEARCH CENTER**

This chapter goes into depth on these topics and also presents Americans' views on related questions such as:

- What is the nature of spirits, and do (nonhuman) animals have spirits? Can places like cemeteries and parts of nature like mountains have spirits or spiritual energies?
- What happens after people die? Do their spirits remain in contact with the living world? Can they help or harm the living?

## Belief that people have a soul or spirit

Most Americans (83%) believe that people have a soul or spirit in addition to their physical body. Overwhelming majorities of Protestants (93%) and Catholics (91%) express this belief, as do smaller majorities of Jews (69%) and the religiously unaffiliated (67%).

Older Americans are more likely to believe people have a soul or spirit. Among U.S. adults ages 50 and older, 88% hold this belief, compared with 81% of those ages 30 to 49 and 74% of adults under 30.

This belief is somewhat more common among women than men, and also more prevalent among Republicans and independents who lean toward the Republican Party than among Democrats and Democratic leaners.

### Most U.S. adults believe that humans have a soul

% of U.S. adults who believe people have a soul or spirit in addition to their physical body

	%
U.S. adults	83
Religiously affiliated	91
Protestant	93
Evangelical	95
Mainline	92
Historically Black Protestant	89
Catholic	91
Jewish	69
Religiously unaffiliated	67
Atheist	31
Agnostic	60
Nothing in particular	78
Men	78
Women	88
Ages 18-29	74
30-49	81
50-64	89
65+	87
White	83
Black	89
Hispanic	81
Asian	77
Rep/lean Rep	89
Dem/lean Dem	79

Note: White, Black and Asian adults include those who report being only one race and are not Hispanic. Hispanics are of any race. Estimates for Asian adults are representative of English speakers only.

Source: Survey of U.S. adults conducted July 31-Aug. 6, 2023. "Spirituality Among Americans"

### Belief in God or a higher power

Americans overwhelmingly believe in God or some other higher power.

More than half of U.S. adults (54%) say they believe in "God as described in the Bible," while about one-third (34%) say they do not believe in God as described in the Bible but *do* believe there is some other higher power or spiritual force in the universe.

One-in-ten U.S. adults do not believe there is any higher power or spiritual force in the universe.

Americans who identify with a religion are more likely to say they believe in the God of the Bible than to say they believe in some other higher power or spiritual force (73% vs. 24%).

Large majorities of evangelicals (91%) and members of the historically Black Protestant tradition (86%) say they believe in God as described in the Bible, as do two-thirds of Catholics and mainline Protestants.

Similar shares of agnostics (64%) and those who describe their religion as "nothing in particular" (63%) believe in a higher power or spiritual force.

Most self-identified atheists do not believe there is *any* God, higher power or spiritual force (77%). But 22% of U.S. adults who describe themselves as atheists say they believe there is some "higher power or spiritual force" in the universe.

U.S. adults ages 30 and older are more likely to say they believe in God as described in the Bible, while those under 30 are more likely to believe in some other higher power or spiritual force.

Seven-in-ten Black Americans believe in God as described in the Bible, as do 57% of Hispanic Americans and 53% of White Americans. A minority of Asian Americans (35%) believe in God as described in the Bible. While a majority of Republicans and GOP leaners believe in God as described in the Bible (69%), Democrats and Democratic leaners are more divided: 41% believe in the God of the Bible, 43% believe in another higher power or spiritual force and 16% do not believe in either.

## 54% of Americans believe in God as described in the Bible

% of U.S. adults who say they ...

	Believe in God as described in the Bible	Believe in higher power/spiritual force	Do not believe in any higher power or spiritual force
	%	%	%
U.S. adults	54	34	10
Religiously affiliated	73	24	2
Protestant	83	16	1
Evangelical	91	8	<1
Mainline	66	31	2
Historically Black Prot.	86	12	1
Catholic	67	30	2
Jewish	39	42	16
Religiously unaffiliated	13	56	29
Atheist	<1	22	77
Agnostic	3	64	32
Nothing in particular	20	63	14
Men	52	33	14
Women	57	35	7
Ages 18-29	36	46	17
30-49	51	37	12
50-64	62	29	8
65+	66	26	7
White	53	33	13
Black	70	26	2
Hispanic	57	35	7
Asian	35	49	15
Rep/lean Rep	69	25	5
Dem/lean Dem	41	43	16

Note: Those who did not answer or who did not provide a clear response are not shown. White, Black and Asian adults include those who report being only one race and are not Hispanic. Hispanics are of any race. Estimates for Asian adults are representative of English speakers only.

Source: Survey of U.S. adults conducted July 31-Aug. 6, 2023.

<sup>&</sup>quot;Spirituality Among Americans"

### Belief in other spirits or unseen forces

We also asked respondents: "Regardless of whether you believe in God or a higher power in the universe, do you believe that other spirits or unseen spiritual forces exist?" Nearly two-thirds of Americans (65%) say they believe in spirits or unseen spiritual forces, while 14% say they do not. Around one-fifth are unsure.

Protestants (72%) and Catholics (68%) are much more likely than Jewish Americans (33%) to believe in spirits or spiritual forces.

Among religious "nones" – those who answer a survey question about their religion by saying they are atheist, agnostic or "nothing in particular" – about half believe in spirits or unseen spiritual forces. Americans whose religious identity is "nothing in particular" (62%) are far more likely than self-identified agnostics (43%) and atheists (17%) to say they believe in spirits or spiritual forces.

Black (72%) and Hispanic Americans (70%) are more likely than White (62%) and Asian (58%) adults to believe in spirits or spiritual forces. Republicans and Republicanleaning independents (70%) are somewhat more likely than Democrats and Democratic leaners (59%) to believe in these things.

We also asked respondents who believe in spirits about their views on the *nature* of those spirits. About one-in-ten of all U.S. adults believe that spirits generally are helpful, while 4% say they generally are harmful.

A plurality of U.S. adults (39%) say that spirits can be both helpful and harmful. About one-in-ten Americans say that spirits are neither helpful nor harmful.

## Most U.S. adults believe that spirits or unseen spiritual forces exist

% of U.S. adults who say ...

	Spirits and unseen spiritual forces are generally			Regardless of belief in God or higher power, spirits or unseen spiritual	
	Helpful	Harmful	Both	Neither	
	%	%	%	%	%
U.S. adults	12	4	39	9	65
Religious affiliated	14	5	43	8	71
Protestant	12	6	45	8	72
Evangelical	8	9	53	6	78
Mainline	18	2	32	11	64
Historically Black Prot.	13	4	43	9	69
Catholic	17	1	39	9	68
Jewish	8	1	15	8	33
Religiously unaffiliated	10	1	30	9	51
Atheist	4	0	8	5	17
Agnostic	7	<1	28	8	43
Nothing in particular	12	2	37	10	62
Men	10	4	36	9	60
Women	14	3	42	9	69
Ages 18-29	9	4	41	8	61
30-49	10	3	44	8	66
50-64	15	4	39	10	69
65+	14	4	31	9	60
White	13	3	36	9	62
Black	12	4	47	8	72
Hispanic	11	5	44	7	70
Asian	11	2	35	8	58
Rep/lean Rep	13	5	43	8	70
Dem/lean Dem	12	2	34	9	59

Note: Question about nature of spirits was only asked of those who said that regardless of their belief in God or a higher power, they believe that spirits or unseen spiritual forces exist. Totals in first four columns do not sum to total in the fifth column as those who didn't answer the question about the nature of spirits aren't shown. White, Black and Asian adults include those who report being only one race and are not Hispanic. Hispanics are of any race. Estimates for Asian adults are representative of English speakers only. Source: Survey of U.S. adults conducted July 31-Aug. 6, 2023.

"Spirituality Among Americans"

## Belief beyond science and the natural world

When asked which comes closer to their views – even if neither is exactly right – 81% of U.S. adults take the position that "there is something spiritual beyond the natural world, even if we cannot see it." Far fewer (17%) say "the natural world is all there is."

Large shares of Protestants (92%) and Catholics (87%) say there is something spiritual beyond the natural world, while smaller majorities of Jews and religiously unaffiliated adults say the same (63% each).

Self-described atheists are the only religious or nonreligious group with a majority saying that the natural world is all there is (75%).

About three-quarters of Americans say there are some things that science cannot possibly explain, while onequarter say there is a scientific explanation for everything, even if we don't understand how everything works.

## 81% of U.S. adults say there is something spiritual beyond the natural world, even if we cannot see it

% of U.S. adults who say ...

	There is something spiritual beyond the natural world, even if we cannot see it	The natural world is all there is	There are some things science cannot possibly explain	There is a scientific explanation for everything, even if we don't understand how everything works
	%	%	%	%
U.S. adults	81	17	74	25
Religiously affiliated	89	9	83	16
Protestant	92	6	86	13
Evangelical	93	5	90	9
Mainline	91	6	81	18
Historically Black Prot.	89	9	83	16
Catholic	87	10	82	17
Jewish	63	35	57	41
Religiously unaffiliated	63	35	56	44
Atheist	24	75	21	78
Agnostic	61	37	45	54
Nothing in particular	75	23	68	31
Men	77	21	70	30
Women	85	12	79	20
Ages 18-29	76	22	63	36
30-49	80	19	70	29
50-64	85	12	81	18
65+	83	14	82	17
White	80	18	74	26
Black	88	10	82	17
Hispanic	83	15	74	25
Asian	72	25	65	34
Rep/lean Rep	87	11	83	17
Dem/lean Dem	76	23	65	34

Note: Those who did not answer are not shown. White, Black and Asian adults include those who report being only one race and are not Hispanic. Hispanics are of any race. Estimates for Asian adults are representative of English speakers only.

Source: Survey of U.S. adults conducted July 31-Aug. 6, 2023.

<sup>&</sup>quot;Spirituality Among Americans"

Protestants (86%) and Catholics (82%) are especially likely to say there are some things that science cannot possibly explain, while fewer Jews (57%) and people who describe their religion as "nothing in particular" (68%) hold this view. About half of agnostics and 78% of atheists say there is a scientific explanation for everything.

## Where do spirits and spiritual energies reside?

In addition to asking whether humans have a soul or spirit, the survey explored Americans' views on whether certain places, objects or parts of the natural landscape can have spirits.

Respondents were asked whether each of the following can have "spirits or spiritual energies": parts of nature like mountains, rivers or trees; certain objects like crystals, jewels or stones; animals other than humans; and graveyards, cemeteries or other memorial sites.

Most U.S. adults believe that animals other than humans can have spirits or spiritual energies (57%).

Slightly fewer say that graveyards, cemeteries or other memorial sites (50%) and parts of nature like mountains, rivers or trees (48%) can have spirits. And about a quarter of Americans say objects such as crystals, jewels or stones can have spiritual energies (26%).

## 57% of Americans believe animals can have spirits or spiritual energies

% of U.S. adults who believe \_\_\_\_ can have spirits or spiritual energies

	Animals other than humans	Graveyards, cemeteries or other memorial sites	,	Objects such as crystals, jewels or stones
	%	%	%	%
U.S. adults	57	50	48	26
Religiously affiliated	56	52	46	25
Protestant	52	47	41	21
Evangelical	45	40	34	17
Mainline	65	53	49	24
Historically Black Prot.	55	62	51	32
Catholic	58	58	49	28
Jewish	53	41	43	23
Religiously unaffiliated	60	47	54	29
Atheist	33	18	26	9
Agnostic	59	43	55	25
Nothing in particular	68	56	62	36
Men	51	44	43	20
Women	63	56	53	31
Ages 18-29	63	61	56	31
30-49	62	55	53	32
50-64	56	48	46	25
65+	47	34	37	14
White	56	46	44	22
Black	59	61	54	35
Hispanic	58	56	55	35
Asian	57	56	54	23
Rep/lean Rep	55	47	42	22
Dem/lean Dem	60	53	55	29

Note: White, Black and Asian adults include those who report being only one race and are not Hispanic. Hispanics are of any race. Estimates for Asian adults are representative of English speakers only.

Source: Survey of U.S. adults conducted July 31-Aug. 6, 2023.

<sup>&</sup>quot;Spirituality Among Americans"

The belief that animals other than humans can have spirits or spiritual energies is held by half or more members of almost every religious and nonreligious group analyzed in this survey, save for two exceptions: evangelical Protestants (45%) and atheists (33%).

On many questions in the survey – such as belief in God and belief in heaven and hell – evangelicals and atheists are at opposite ends of the spectrum of public opinion. But on the question of whether (nonhuman) animals have spirits, they tend to express the same view: No. Taking into account how these groups answered a separate question about whether people have a soul or spirit, it appears that many evangelicals believe that *only* humans have spirits, while most atheists believe that *neither* humans nor animals have spirits.

Members of the historically Black Protestant tradition (62%) and Catholics (58%) are among those most likely to believe that graveyards and cemeteries can have spiritual energies.

The belief that parts of nature, such as mountains, rivers or trees, can have spirits or spiritual energies is somewhat more common among "nones" — especially among those who say their religion is "nothing in particular" — than among the religiously affiliated. Those who identify as "nothing in particular" are also among the most likely to believe that objects like crystals and jewels can have spirits.

#### Beliefs about the afterlife

What do Americans believe about life after death? The survey asked respondents about the existence of heaven and hell and also probed what they think people who have died are capable of doing.

#### **Heaven and hell**

Seven-in-ten Americans believe in heaven (71%), and six-in-ten believe in hell (61%).

Overwhelming majorities of evangelical Protestants and members of historically Black Protestant churches believe in both heaven and hell, while smaller majorities of mainline Protestants and Catholics hold these beliefs.

Jews are far more likely to believe in heaven (48%) than in hell (20%). The vast majority of religiously unaffiliated Americans do not believe in either, with few atheists who believe in heaven (4%) or hell (3%).

About eight-in-ten Republicans and adults who lean toward the Republican Party believe in heaven, compared with about six-in-ten Democrats and Democratic leaners. Nearly three-quarters of Republicans believe in hell, while half of Democrats say the same.

Black Americans are more likely than other large racial and ethnic groups in the survey to believe in heaven and hell.

### Americans more likely to believe in heaven than hell

% of U.S. adults who believe in ...

	Heaven	Hell
	%	%
U.S. adults	71	61
Religiously affiliated	87	76
Protestant	93	83
Evangelical	97	91
Mainline	85	68
Historically Black Protestant	95	90
Catholic	87	73
Jewish	48	20
Religiously unaffiliated	36	29
Atheist	4	3
Agnostic	18	13
Nothing in particular	51	41
Men	66	57
Women	77	66
Ages 18-29	60	53
30-49	69	59
50-64	76	65
65+	79	66
White	69	58
Black	86	79
Hispanic	75	61
Asian	64	55
Rep/lean Rep	82	73
Dem/lean Dem	61	50

Note: White, Black and Asian adults include those who report being only one race and are not Hispanic. Hispanics are of any race. Estimates for Asian adults are representative of English speakers only.

Source: Survey of U.S. adults conducted July 31-Aug. 6, 2023. "Spirituality Among Americans"

Pew Research Center has asked about belief in heaven and hell before, including in a 2021 survey on human suffering, which we conducted during the COVID-19 pandemic. At the time, 73% of U.S. adults said they believe in heaven, and 62% said they believe in hell. Our 2007 and 2014 Religious Landscape Studies showed a similar pattern, although those surveys used somewhat different wording and were conducted by telephone – and therefore are not directly comparable to more recent ones. For more detail on surveys that have asked about heaven and hell since 2017, refer to the Topline.

#### What are the dead capable of?

We asked respondents whether they believe it is "definitely true," "probably true," "probably not true," or "definitely not true" that people who have died can do various things, such as be aware of what is happening among people who are still alive and help (or harm) them. We also asked whether the dead can communicate with the living, whether they can reunite with loved ones in the afterlife, and whether they can be reborn in this world.

In this list of six options, the most common belief is that the dead can be reunited with loved ones, which 57% of U.S. adults say is "definitely" or "probably" true. Fewer Americans believe it is true that the dead can assist, protect or give guidance to the living (46%), be aware of things that are going on with the living (44%) or communicate with them (42%).

(About four-in-ten Americans also say they have ever had a strong feeling that someone who has passed away was trying to communicate with them. For a discussion of this question, jump to <a href="https://doi.org/10.1001/jump-to-2.1001/jump-to-2.1001/jump-to-2.1001/jump-to-2.1001/jump-to-2.1001/jump-to-2.1001/jump-to-2.1001/jump-to-2.1001/jump-to-2.1001/jump-to-2.1001/jump-to-2.1001/jump-to-2.1001/jump-to-2.1001/jump-to-2.1001/jump-to-2.1001/jump-to-2.1001/jump-to-2.1001/jump-to-2.1001/jump-to-2.1001/jump-to-2.1001/jump-to-2.1001/jump-to-2.1001/jump-to-2.1001/jump-to-2.1001/jump-to-2.1001/jump-to-2.1001/jump-to-2.1001/jump-to-2.1001/jump-to-2.1001/jump-to-2.1001/jump-to-2.1001/jump-to-2.1001/jump-to-2.1001/jump-to-2.1001/jump-to-2.1001/jump-to-2.1001/jump-to-2.1001/jump-to-2.1001/jump-to-2.1001/jump-to-2.1001/jump-to-2.1001/jump-to-2.1001/jump-to-2.1001/jump-to-2.1001/jump-to-2.1001/jump-to-2.1001/jump-to-2.1001/jump-to-2.1001/jump-to-2.1001/jump-to-2.1001/jump-to-2.1001/jump-to-2.1001/jump-to-2.1001/jump-to-2.1001/jump-to-2.1001/jump-to-2.1001/jump-to-2.1001/jump-to-2.1001/jump-to-2.1001/jump-to-2.1001/jump-to-2.1001/jump-to-2.1001/jump-to-2.1001/jump-to-2.1001/jump-to-2.1001/jump-to-2.1001/jump-to-2.1001/jump-to-2.1001/jump-to-2.1001/jump-to-2.1001/jump-to-2.1001/jump-to-2.1001/jump-to-2.1001/jump-to-2.1001/jump-to-2.1001/jump-to-2.1001/jump-to-2.1001/jump-to-2.1001/jump-to-2.1001/jump-to-2.1001/jump-to-2.1001/jump-to-2.1001/jump-to-2.1001/jump-to-2.1001/jump-to-2.1001/jump-to-2.1001/jump-to-2.1001/jump-to-2.1001/jump-to-2.1001/jump-to-2.1001/jump-to-2.1001/jump-to-2.1001/jump-to-2.1001/jump-to-2.1001/jump-to-2.1001/jump-to-2.1001/jump-to-2.1001/jump-to-2.1001/jump-to-2.1001/jump-to-2.1001/jump-to-2.1001/jump-to-2.1001/jump-to-2.1001/jump-to-2.1001/jump-to-2.1001/jump-to-2.1001/jump-to-2.1001/jump-to-2.1001/jump-to-2.1001/jump-to-2.1001/jump-to-2.1001/jump-to-2.1001/jump-to-2.1001/jump-to-2.1001/jump-to-2.1001/jump-to-2.1001/jump-to-2.1001/jump-to-2.1001/jump-to-2.1001/jump-to-2.1001/jump-to-2.1001/jump-to-2.1

About one-quarter of adults say it is definitely or probably true that the dead can be reincarnated (i.e., reborn again and again in this world). The least common of these beliefs is that the dead can harm people who are still living: 18% of Americans say this is true.

Catholics and members of historically Black Protestant churches are among the most likely to believe it is definitely or probably true that people who have died can be reunited with others beyond this world, provide assistance to the living, be aware of things going on among those who are still living or communicate with them. Those who say their religion is "nothing in particular" are among the most likely to believe it is true that people can be reincarnated (39%) or harm people who are still living (25%).

Higher shares of women than men say it is probably true that the dead can interact with the human world, such as being aware of things going on among the living, communicating with the living, and assisting or harming the living. Women are also more likely than men to say they believe that the dead can be reincarnated and that the dead can be reunited with loved ones in the afterlife.

## Women are more likely than men to believe that the dead can interact with the living in various ways

% of U.S. adults who believe it is **definitely or probably true** that people who have died can ...

	Be united with other loved ones who have already died	Provide assistance, protection or guidance to people who are still living	Be aware of things going on among those who are still living	Communicate with people who are still living	Be reincarnated	Harm people who are still living
	%	%	%	%	%	%
U.S. adults	57	46	44	42	27	18
Religiously affiliated	66	49	49	44	25	17
Protestant	67	42	45	39	20	14
Evangelical	69	34	39	31	13	13
Mainline	63	49	50	45	25	15
Historically Black Prot	. 65	59	57	57	35	20
Catholic	71	64	57	54	30	19
Jewish	34	35	31	23	24	10
Religiously unaffiliated	38	38	34	36	31	19
Atheist	10	11	8	11	12	6
Agnostic	27	26	25	25	24	13
Nothing in particular	49	49	44	46	39	25
Men	50	37	37	31	21	15
Women	65	54	51	51	32	19
Ages 18-29	55	48	47	43	32	27
30-49	58	47	46	43	31	22
50-64	61	47	45	43	25	14
65+	55	40	39	36	17	7
White	57	40	41	38	21	13
Black	62	57	53	53	38	24
Hispanic	60	55	49	47	35	25
Asian	45	44	41	35	34	25
Rep/lean Rep	65	44	46	40	22	16
Dem/lean Dem	51	48	44	43	31	19

Note: White, Black and Asian adults include those who report being only one race and are not Hispanic. Hispanics are of any race. Estimates for Asian adults are representative of English speakers only.

Source: Survey of U.S. adults conducted July 31-Aug. 6, 2023.

<sup>&</sup>quot;Spirituality Among Americans"

Previously, in August 2023, Pew Research Center published a short report focused on Americans' views about communicating with the dead. Based on a survey conducted in spring 2023, we found that 53% of U.S. adults said they <u>had ever been visited by a dead family member in a dream or in any other form</u>, and that substantial shares said they'd had other types of interactions with dead relatives in the past 12 months, such as telling a dead relative about their life.

### 3. Spiritual practices

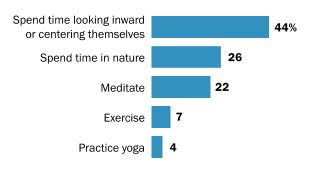
Asking about people's activities, habits and rituals is one way to explore how abstract concepts such as spirituality and religion show up in everyday life.

In this survey, we asked respondents to tell us whether they pursue a variety of activities – such as meditating and spending time in nature – for reasons that might be considered spiritual, such as to make a connection with something bigger than themselves or to connect with their "true self."

We also asked whether they possess a range of things – such as a cross, a home altar or crystals – for spiritual purposes. And we asked

### Americans pursue a range of activities to foster connection

% of U.S. adults who say they do each of the following monthly or more often mainly to feel connected with their 'true self,' with something bigger than themselves or with other people



Source: Survey of U.S. adults conducted July 31-Aug. 6, 2023. "Spirituality Among Americans"

PEW RESEARCH CENTER

whether they are involved in religious and spiritual communities and, if so, how important those involvements are to them.

#### We found that:

- 14% of Americans say they are involved in a spiritual community, including 8% who say they're involved in a spiritual community and that it's extremely or very important to them.
- 36% have a cross for spiritual reasons. Fewer say they possess jewelry (19%), crystals (12%) or a tattoo or piercing (9%) for spiritual purposes. Religiously unaffiliated Americans are more likely than religiously affiliated adults to own crystals for spiritual purposes.
- 64% of U.S. adults say they spend time each month looking inward or centering themselves.
   Most of them 44% of all U.S. adults say they do this primarily to feel connected with their "true self," with something bigger than themselves or with other people.

This chapter explores these questions in more detail. For the related topic of spiritual experiences, jump to <a href="#">Chapter 4</a>.

## Spiritual and religious communities

About four-in-ten U.S. adults say they are involved in a religious community, such as a church or religious congregation. This includes 54% of religiously affiliated Americans.

By comparison, relatively few Americans say they belong to a spiritual community, such as a group that helps them find a connection with something bigger than themselves, with nature or with other people (14%).

Most of these people – 10% of all U.S. adults – say they are involved in *both* a religious community and a spiritual community. Indeed, it is possible that some respondents are describing *the same community* as both religious and spiritual.

Just 4% of U.S. adults say they are involved in a spiritual community and not also in a religious community.

U.S. adults who are affiliated with a religion are much more likely than religiously unaffiliated Americans (sometimes called "nones") to be involved in a religious community (54% vs. 7%). The same is true of spiritual communities, though the gap is much narrower: 17% of religiously affiliated adults say they are part of a spiritual community, compared with 8% of "nones."

## More Americans are involved in a religious community than a spiritual one

% of U.S. adults who are involved in a ...

	Religious community %	Spiritual community
U.S. adults	39	14
Religiously affiliated	54	17
Protestant	58	18
Evangelical	65	19
Mainline	44	15
Historically Black Prot.	61	21
Catholic	49	11
Jewish	47	14
Religiously unaffiliated	7	8
Atheist	1	3
Agnostic	2	5
Nothing in particular	10	11
Men	37	12
Women	42	16
Ages 18-29	31	15
30-49	36	15
50-64	42	14
65+	47	14
White	38	13
Black	51	20
Hispanic	38	13
Asian	36	14
Rep/lean Rep	49	15
Dem/lean Dem	31	13

Note: White, Black and Asian adults include those who report being only one race and are not Hispanic. Hispanics are of any race. Estimates for Asian adults are representative of English speakers only.

Source: Survey of U.S. adults conducted July 31-Aug. 6, 2023. "Spirituality Among Americans"

And among U.S. adults who are involved in a spiritual community, those who have a religion are more likely than those who are religiously unaffiliated to say that being part of such a community is either extremely or very important to them.

Among religiously affiliated adults, 11% are involved with a spiritual community and say this is extremely or very important to them. The comparable figure among religious "nones" is 3%.

# 15% of members of historically Black Protestant churches say being involved in a spiritual community is extremely or very important to them

% of U.S. adults who say they are involved in a spiritual community and say being involved in a spiritual community is \_\_\_\_ to them

	Extremely/ Very important		Not too/ Not at all important	NET Involved in a spiritual community
	%	%	%	%
U.S. adults	8	4	2	14
Religiously affiliated	11	4	2	17
Protestant	13	4	1	18
Evangelical	14	3	1	19
Mainline	9	5	1	15
Historically Black Prot	. 15	4	2	21
Catholic	5	4	2	11
Jewish	7	3	5	14
Religiously unaffiliated	3	3	2	8
Atheist	1	1	2	3
Agnostic	2	2	1	5
Nothing in particular	4	4	2	11
Men	7	3	2	12
Women	10	5	2	16
Ages 18-29	5	6	3	15
30-49	8	4	2	15
50-64	9	3	1	14
65+	10	3	1	14
White	8	4	1	13
Black	12	4	3	20
Hispanic	6	5	2	13
Asian	6	5	2	14
Rep/lean Rep	9	4	1	15
Dem/lean Dem	7	4	2	13

Note: Those who did not answer are not shown. White, Black and Asian adults include those who report being only one race and are not Hispanic. Hispanics are of any race. Estimates for Asian adults are representative of English speakers only.

Source: Survey of U.S. adults conducted July 31-Aug. 6, 2023.

<sup>&</sup>quot;Spirituality Among Americans"

### Having things for spiritual purposes

Many Americans say they have one of the following items for spiritual purposes: a cross (36%), jewelry (19%), a shrine, altar or icon in their home (15%), crystals (12%) or a tattoo or piercing (9%).

Catholics are especially likely to own a cross: 72% say they have a cross for spiritual purposes, compared with 42% of Protestants.

## Roughly 7 in 10 U.S. Catholics own a cross for spiritual purposes

% of U.S. adults who have \_\_\_\_ for spiritual purposes

			A shrine, altar or icon		A tattoo or
	A cross	Jewelry	in the home		
	%	%	%	%	%
U.S. adults	36	19	15	12	9
Religiously affiliated	46	21	17	10	9
Protestant	42	17	7	7	8
Evangelical	41	14	4	4	7
Mainline	42	21	10	10	8
Historically Black Prot.	44	21	11	12	13
Catholic	72	30	33	11	8
Jewish	6	17	9	13	12
Religiously unaffiliated	13	15	11	16	11
Atheist	1	5	3	4	6
Agnostic	6	9	8	13	7
Nothing in particular	18	19	14	20	14
Men	31	13	13	7	8
Women	40	25	17	16	10
Ages 18-29	30	20	17	18	13
30-49	32	20	16	14	14
50-64	42	21	13	9	7
65+	39	16	12	5	2
White	33	17	11	9	8
Black	38	22	14	18	13
Hispanic	47	24	25	16	12
Asian	26	17	33	11	6
Rep/lean Rep	41	19	13	9	8
Dem/lean Dem	31	20	18	14	11

Note: White, Black and Asian adults include those who report being only one race and are not Hispanic. Hispanics are of any race. Estimates for Asian adults are representative of English speakers only.

Source: Survey of U.S. adults conducted July 31-Aug. 6, 2023.

<sup>&</sup>quot;Spirituality Among Americans"

Meanwhile, 18% of U.S. adults who describe their religious identity as "nothing in particular" say they have a cross for spiritual purposes, as do very small shares of agnostics (6%), Jews (6%) and atheists (1%).

Catholics are also more likely than others to have a shrine, altar or icon in their homes (33%), or to have jewelry for spiritual purposes (30%).

<sup>&</sup>lt;sup>6</sup> Readers wondering why Jews would have a cross for spiritual purposes should note that the survey's sample of Jews is small, with a correspondingly high margin of sampling error of plus or minus 9.8 percentage points. In addition, about one-third of Jews (defined by religious self-identification) who are married say their spouse is not Jewish (32%), according to the Center's 2020 survey of Jewish Americans.

There are also some differences by race and ethnicity. About half of Hispanic Americans (47%) say they have a cross for spiritual purposes, compared with fewer Black (38%), White (33%) or Asian Americans (26%).

Asian Americans (33%) are more likely than Hispanic (25%), Black (14%) or White (11%) Americans to have a shrine, altar or icon for spiritual purposes. Similarly, a recent Center survey designed specifically to collect data on Asian Americans, conducted in 2022-2023 in five Asian languages as well as English, found that 36% of Asian Americans have a shrine, altar or religious symbol that they use for worship in their home. This includes 63% of Asian American Buddhists and 79% of Asian American Hindus.

Another recent Center survey, conducted in July 2023, found that 32% of U.S. adults say they have a tattoo, including 22% who have more than one. The July survey did not ask whether the tattoos have a spiritual purpose. But it found that among Americans who have tattoos, 69% said one reason they have a tattoo is to "remember or honor someone or something," while 47% said they have a tattoo to "make a statement about what I believe." The July survey also found that 41% of religiously unaffiliated adults have at least one tattoo, compared with 29% of those affiliated with a religion.

### Activities that create connection

In this survey, we offered respondents a list of five activities and asked them how often they engage in each one. The activities were: spending time looking inward or centering yourself, spending time in nature, exercising, meditating, and practicing yoga.

We then asked people who engage in an activity at least a few times per month to choose the most important reason they do it. The options were: "To feel connected with something bigger than myself," "To get health benefits, including relaxation," "To feel connected with other people," "To feel connected with my true self," "To have fun and enjoy the experience" and "For a different reason" (which they were then asked to specify).

### **Looking inward**

More than four-in-ten U.S. adults say they spend time looking inward or centering themselves at least a few times a month mainly to feel some sort of connection – most commonly, with their "true self" (27%).

An additional 13% say the most important reason they look inward or center themselves is to connect with something bigger than themselves.

About one-in-five adults say they look inward regularly for health, enjoyment or other reasons.

#### Time in nature

Roughly one-in-five American adults (18%) say they spend time in nature a few times a month or more mainly to feel connected with something bigger than themselves.

Smaller shares say they do this to feel connected with their "true self" (6%) or to other people (2%).

Half of U.S. adults say they spend time in nature a few times a month or more mainly for health, enjoyment or other reasons.

### 27% of U.S. adults look inward monthly mainly to connect with their 'true self'

% of U.S. adults who say they ...

	%
Spend time looking inward or centering themselves at least a few times a month	64
Mainly to feel connected with	44
Their 'true self'	27
Something bigger than themselves	13
Other people	3
Mainly for health, enjoyment or other reasons	19
Seldom or never spend time looking inward or centering themselves	35

Note: Those who did not answer are not shown. Figures may not add to subtotals indicated due to rounding.

Source: Survey of U.S. adults conducted July 31-Aug. 6, 2023.

"Spirituality Among Americans"

#### PEW RESEARCH CENTER

### 18% of U.S. adults regularly spend time in nature mainly to connect with something bigger than themselves

% of U.S. adults who say they ...

	%
Spend time in nature at least a few times a month	77
Mainly to feel connected with	26
Their 'true self'	6
Something bigger than themselves	18
Other people	2
Mainly for health, enjoyment or other reasons	50
Seldom or never spend time in nature	23

Note: Those who did not answer are not shown. Figures may not add to subtotals indicated due to rounding.

Source: Survey of U.S. adults conducted July 31-Aug. 6, 2023.

"Spirituality Among Americans"

### **Exercise**

A large majority of U.S. adults who engage in exercise at least monthly cite health, enjoyment or other reasons as their main motivation (69%). Just 7% of adults say they engage in exercise monthly to feel some sort of connection.

## Relatively few U.S. adults regularly exercise mainly for connection

% of U.S. adults who say they ...

	%
Exercise at least a few times a month	76
Mainly to feel connected with	7
Their 'true self'	3
Something bigger than themselves	2
Other people	2
Mainly for health, enjoyment or other reasons	69
Seldom or never exercise	24

Note: Those who did not answer are not shown. Figures may not add to subtotals indicated due to rounding.

Source: Survey of U.S. adults conducted July 31-Aug. 6, 2023.

<sup>&</sup>quot;Spirituality Among Americans"

#### Meditation

About a fifth of U.S. adults (22%) say they meditate at least a few times a month with the primary goal of feeling some sort of connection.

Similar shares say they seek connection with their "true self" (11%) or with something bigger than themselves (10%). An additional 16% of American adults say they meditate regularly for health, enjoyment or other reasons.

#### Yoga

An overwhelming majority of U.S. adults (84%) say they seldom or never practice yoga. About one-in-ten say they do yoga at least a few times a month mainly for health, enjoyment or other reasons. Another 4% of U.S. adults say they practice yoga at least monthly primarily to feel connected with their "true self," with something bigger than themselves or with other people.

## 22% of Americans meditate regularly mainly to foster some sort of connection

% of U.S. adults who say they ...

	%
Meditate at least a few times a month	38
Mainly to feel connected with	22
Their 'true self'	11
Something bigger than themselves	10
Other people	1
Mainly for health, enjoyment or other reasons	16
Seldom or never meditate	61

Note: Those who did not answer are not shown. Figures may not add to subtotals indicated due to rounding.

Source: Survey of U.S. adults conducted July 31-Aug. 6, 2023.

"Spirituality Among Americans"

#### PEW RESEARCH CENTER

## Americans do yoga mainly for health and enjoyment, less for connection

% of U.S. adults who say they ...

	%
Practice yoga at least a few times a month	<b>1</b> 5
Mainly to feel connected with	4
Their 'true self'	2
Something bigger than themselves	1
Other people	1
Mainly for health, enjoyment or other reasons	11
Seldom or never do yoga	84

Note: Those who did not answer are not shown. Figures may not add to subtotals indicated due to rounding.

Source: Survey of U.S. adults conducted July 31-Aug. 6, 2023.

<sup>&</sup>quot;Spirituality Among Americans"

### 4. Spiritual experiences

Large majorities of Americans say they feel a deep sense of wonder about the universe (71%) or a deep sense of spiritual peace and well-being (66%) several times a year or more often.

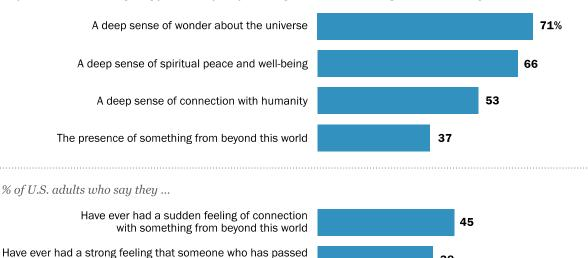
Other types of spiritual experience are less common, yet still experienced by many Americans.

Almost half of U.S. adults (45%) report ever having had a sudden feeling of connection with something from beyond this world, while three-in-ten say they have personally encountered a spirit or unseen spiritual force.

This chapter explores these topics in greater detail.

## 45% of Americans have had a sudden feeling of connection with something from beyond this world

% of U.S. adults who say they feel each of the following several times a year or more often



Source: Survey of U.S. adults conducted July 31-Aug. 6, 2023. "Spirituality Among Americans"

away was communicating with them from beyond this world

Have personally encountered a

spirit or unseen spiritual force

**PEW RESEARCH CENTER** 

38

30

### Regular experiences of wonder or connection

#### Wonder about the universe

Among all U.S. adults, 71% say they feel a deep sense of wonder about the universe at least several times a year, including 46% who have this feeling monthly or more often.

Atheists (60%) and agnostics (58%) are more likely than members of other religious groups in this analysis to say they feel a deep sense of wonder about the universe monthly or more often, as are adults under 50 compared with those who are older.

Asian adults (31%) are less likely than those who are White (46%), Black (46%) or Hispanic (45%) to feel a deep sense of wonder about the universe monthly or more often.

#### Spiritual peace and well-being

Two-thirds of U.S. adults say they feel a deep sense of spiritual peace and well-being at least several times a year, including 44% who have this feeling monthly or more often.

Jews (28%) and the religiously unaffiliated (30%) are less likely than Catholics (41%) and Protestants (53%) to say they feel a deep sense of spiritual peace and well-being monthly or more often. Evangelical Protestants and those in the historically Black Protestant tradition are the most likely of the religious and nonreligious groups analyzed in this report to say they feel this (60% and 56%, respectively).

Atheists are the least likely of all the religious and nonreligious groups in this analysis to say they regularly feel a deep sense of spiritual peace and well-being. In fact, most atheists -63% – say they seldom or never feel a deep sense of spiritual peace and well-being.

Nearly six-in-ten Black adults (57%) say they feel a deep sense of spiritual peace and well-being monthly or more often, which is greater than the share of Hispanic (46%), White (41%) or Asian (29%) adults who say the same.

Additionally, women are more likely than men to say they feel this sense of spiritual peace at least monthly (48% vs. 39%).

## Atheists are less likely than others to say they feel spiritual peace and well-being, but just as likely, or more likely, to say they experience a deep sense of wonder

% of U.S. adults who say they ...

	Feel a deep sense of wonder about the universe			Feel a deep sense of spiritual peace and well-being		
	Monthly or more often	Several times a year	Seldom/ Never	Monthly or more often	Several times a year	Seldom/ Never
	%	%	%	%	%	%
U.S. adults	46	25	28	44	22	32
Religiously affiliated	44	26	29	50	23	25
Protestant	45	24	30	53	22	22
Evangelical	45	23	30	60	19	19
Mainline	45	27	27	42	28	29
Historically Black Prot.	41	20	38	56	20	23
Catholic	36	31	32	41	26	31
Jewish	39	39	21	28	31	40
Religiously unaffiliated	50	23	25	30	21	48
Atheist	60	18	21	18	18	63
Agnostic	58	25	17	25	21	54
Nothing in particular	45	24	30	35	22	42
Men	47	25	27	39	23	37
Women	44	25	29	48	23	27
Ages 18-29	54	22	22	38	22	37
30-49	47	26	26	42	23	34
50-64	42	25	32	48	21	29
65+	41	26	31	45	23	31
White	46	26	27	41	22	34
Black	46	21	32	57	20	22
Hispanic	45	25	28	46	23	29
Asian	31	36	33	29	31	40
Rep/lean Rep	45	24	31	47	22	30
Dem/lean Dem	47	28	24	41	24	34

Note: Those who did not answer are not shown. White, Black and Asian adults include those who report being only one race and are not Hispanic. Hispanics are of any race. Estimates for Asian adults are representative of English speakers only. Source: Survey of U.S. adults conducted July 31-Aug. 6, 2023.

#### PEW RESEARCH CENTER

Pew Research Center previously asked these questions about <u>experiences of wonder and peace</u> in our 2007 and 2014 Religious Landscape Studies. However, those surveys were conducted by

<sup>&</sup>quot;Spirituality Among Americans"

telephone, and so it is <u>not clear whether those earlier results can be directly compared</u> with the new estimates (which come from a self-administered online survey).

#### Sense of connection with humanity

Roughly three-in-ten U.S. adults (31%) say they feel a deep sense of connection with humanity monthly or more often. Demographic differences on this question are relatively modest, though Black adults (38%) are more likely than White adults (28%) or Asian Americans (27%) to say they feel a deep sense of connection with their fellow humans monthly or more often.

### Feeling the presence of something from beyond

One-in-five Americans (22%) say they feel the presence of something from beyond this world at least monthly. That includes about three-in-ten Protestants (29%) and smaller shares of Catholics (19%), religiously unaffiliated adults (13%) and Jews (9%).

Additionally, adults who are Black (31%) or Hispanic (27%) are more likely than those who are White (20%) or Asian (11%) to say they feel the presence of something from beyond this world monthly or more often.

## Protestants more likely than others to feel presence of something from beyond this world monthly or more often

% of U.S. adults who say they ...

	Feel a deep sense of connection with humanity			Feel the presence of something from beyond this world		
	Monthly or more often	Several times a year	Seldom/ Never	Monthly or more often	Several times a year	Seldom/ Never
	%	%	%	%	%	%
U.S. adults	31	23	44	22	15	61
Religiously affiliated	32	23	42	26	17	56
Protestant	31	23	43	29	16	53
Evangelical	32	21	44	35	15	48
Mainline	30	26	42	20	17	61
Historically Black Prot.	36	24	39	29	14	55
Catholic	27	25	45	19	16	64
Jewish	34	24	42	9	20	71
Religiously unaffiliated	28	23	48	13	12	74
Atheist	29	16	53	4	4	91
Agnostic	27	25	47	9	7	85
Nothing in particular	28	24	47	16	17	66
Men	27	22	50	18	13	67
Women	34	24	39	25	17	56
Ages 18-29	32	22	43	20	15	62
30-49	29	24	46	24	16	60
50-64	30	24	44	23	16	59
65+	31	22	43	19	13	65
White	28	22	47	20	14	64
Black	38	25	36	31	16	51
Hispanic	34	22	41	27	16	55
Asian	27	27	45	11	16	72
Rep/lean Rep	28	21	49	25	15	58
Dem/lean Dem	33	27	39	19	16	64

Note: Those who did not answer are not shown. White, Black and Asian adults include those who report being only one race and are not Hispanic. Hispanics are of any race. Estimates for Asian adults are representative of English speakers only. Source: Survey of U.S. adults conducted July 31-Aug. 6, 2023.

<sup>&</sup>quot;Spirituality Among Americans"

### Sudden encounters with the spiritual realm

In addition to asking respondents about repeated or frequent experiences of spirituality, we also asked if they have *ever* had certain kinds of encounters.

#### Sudden connection with the beyond

Many U.S. adults (45%) say they have ever had a sudden or unexpected feeling of connection with something from beyond this world, including 49% of Protestants who say this.

Catholics, Jewish Americans and religiously unaffiliated adults look similar on this question, with roughly four-in-ten in each group saying they have had such an experience.

#### Personal encounters with spirits

Fewer U.S. adults say they have ever personally encountered a spirit or unseen spiritual force: 30% of Americans say they've had such an encounter, though roughly two-thirds *believe* in the existence of spirits or unseen spiritual forces. For a discussion of spiritual beliefs, turn to <a href="Chapter">Chapter</a>
2.

Of the country's large religious groups, Protestants (36%) are the most likely to say they have personally encountered a spirit or unseen spiritual force, while smaller shares of the religiously unaffiliated (26%), Catholics (25%) and Jews (11%) say the same.

Around one-third of women (35%) report having personally encountered a spirit or unseen spiritual force, compared with one-quarter of men.

And 39% of Black Americans have encountered a spirit or unseen spiritual force, compared with 30% of Hispanic adults, 29% of White Americans and 18% of Asian Americans.

#### **Communication from the deceased**

About four-in-ten Americans say they have ever had a strong feeling that someone who has passed away was trying to communicate with them. That includes 51% of adults in the historically Black Protestant tradition and 47% of Catholics.

Smaller shares of Jews (31%) and evangelical Protestants (30%) say they have ever had a strong feeling that a dead person was trying to communicate with them. Among the religiously unaffiliated, 35% say this.

### 30% of U.S. adults say they have encountered a spirit or unseen spiritual force

% of U.S. adults who say they ...

	Have ever had a sudden or unexpected feeling of connection with something from beyond this world	Have ever had a strong feeling that someone who has passed away was trying to communicate with them from beyond this world	Believe spirits or unseen spiritual forces exist and they have personally encountered one
	%	%	%
U.S. adults	45	38	30
Religiously affiliated	48	40	32
Protestant	49	36	36
Evangelical	50	30	39
Mainline	48	41	29
Historically Black Protestant	50	51	37
Catholic	42	47	25
Jewish	39	31	11
Religiously unaffiliated	38	35	26
Atheist	18	15	9
Agnostic	36	24	20
Nothing in particular	44	44	33
Men	42	29	25
Women	47	47	35
Ages 18-29	44	33	26
30-49	45	40	31
50-64	47	42	35
65+	42	37	28
White	44	36	29
Black	53	49	39
Hispanic	46	42	30
Asian	32	24	18
Rep/lean Rep	47	37	33
Dem/lean Dem	44	40	28
Nieter William Die eine Anter entrite in	and a second and as		:

Note: White, Black and Asian adults include those who report being only one race and are not Hispanic. Hispanics are of any race. Estimates for Asian adults are representative of English speakers only.

Source: Survey of U.S. adults conducted July 31-Aug. 6, 2023.

<sup>&</sup>quot;Spirituality Among Americans"

Among the religiously unaffiliated, 44% of those who say their religion is "nothing in particular" say they have had a strong feeling that someone who has passed away was communicating with them, compared with 24% of agnostics and 15% of atheists.

And women are much more likely than men to have had a strong feeling that a deceased person was trying to communicate with them (47% vs. 29%).

A recent Pew Research Center survey conducted in spring 2023 found that <u>53% of U.S. adults said</u> they had ever been visited by a dead family member in a dream or other form. That survey also found that in the past 12 months, 34% had felt the presence of a dead relative and 15% said dead family members communicated with them.

A different Center survey, conducted in September 2021, explored what Americans think heaven and hell are like. It found that among U.S. adults who believe in heaven, 25% think it is definitely or probably true that the deceased are able to have relationships with people who are still living on Earth.

Turn to Chapter 2 for a discussion of Americans' views about the deceased and their abilities.

### 5. Who are 'spiritual but not religious' Americans?

This chapter focuses on three groups of U.S. adults, based on their answers to the following four questions: Do you think of yourself as spiritual? Do you think of yourself as religious? How important is spirituality in your life? How important is religion in your life?

#### The three groups are:

- 22% of Americans who are categorized as spiritual but not religious (SBNR) because they say they think of themselves as spiritual or they consider spirituality very important in their lives, but they neither think of themselves as religious nor say religion is very important in their lives.
- 58% of Americans who fall into an overall or "**NET**" **Religious** category because they say they think of themselves as religious or they consider religion very important in their lives. This group can be subdivided into U.S. adults who are **both religious and spiritual** (48%) and those who are **religious but not spiritual** (10%)
- 21% of Americans who are categorized as **neither spiritual nor religious** because they
  don't think of themselves as spiritual, don't think of themselves as religious, don't consider
  spirituality very important in their lives and don't consider religion very important in their
  lives.

Most of the comparisons in this chapter are between the SBNR and the NET Religious categories. Compared with religious Americans, SBNRs tend to be younger, more likely to identify as Democrats or Democratic-leaning independents and less likely to affiliate with a religion.

SBNRs also differ from religious Americans on some key measures of belief and practice analyzed in this report. For example, SBNRs are far more likely than religious adults to say they believe that spirits or spiritual energies can be contained in animals other than humans (78% vs. 54%) or in parts of nature like mountains, rivers or trees (71% vs. 45%).

On the other hand, SBNRs are less likely than religious adults to believe in God as described in the Bible (20% vs. 82%), pray daily (21% vs. 64%) or attend religious services at least once a week (2% vs. 36%.)

Still, SBNRs hold many beliefs in common with religious Americans. For example, most people in both groups believe that there is something spiritual beyond the natural world, even if we cannot see it (88% of SBNRs and 92% of the religious) and that human beings have a soul or spirit in addition to their physical body (89% and 92%, respectively).

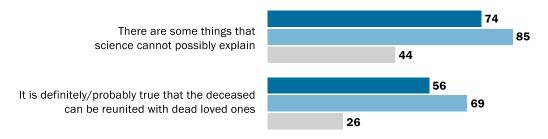
This chapter discusses these findings in more detail and shows how SBNR Americans and religious Americans differ on some measures presented in previous chapters.

### Vast majority of SBNRs and religious Americans say people have a soul ...

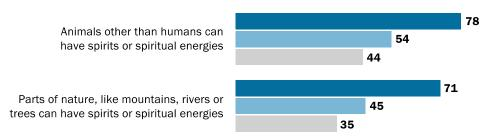
% of U.S. adults who believe each of the following



#### ... but SBNRs are less likely to believe loved ones are reunited after death ...



#### ... and more likely to believe that parts of nature have spirits or spiritual energy



Note: "SBNRs" are those who are spiritual but not religious. "Spiritual" are those who say they think of themselves as spiritual or say that spirituality is very important in their lives. "Religious" are those who say they think of themselves as religious or that religion is very important in their lives.

Source: Survey of U.S. adults conducted July 31-Aug. 6, 2023. "Spirituality Among Americans"

## Demographic characteristics

Compared with religious adults, SBNRs are relatively young (58% of adult SBNRs are under age 50, compared with 45% of religious Americans) and more likely to identify as Democrats or Democraticleaning independents (60% vs. 39%).

SBNRs and religious Americans are similar in their gender composition, with women accounting for a slight majority in each group.

Demographically, Americans who are neither spiritual nor religious stand out for being comprised predominantly of men (60%).

### Compared with those who are religious, 'spiritual but not religious' Americans tend to be younger, more Democratic

Demographic characteristics of each spiritual/religious category (%)

	Spiritual but not religious	NET Religious	Religious and spiritual	Religious but not spiritual	Neither spiritual nor religious
	%		%	%	%
A man	42	45	43	51	60
A woman	57	55	56	47	38
Identify some other way	<u>1</u>	<u>1</u>	<u>1</u>	<u>2</u>	<u>3</u>
	100	100	100	100	100
18-29	21	14	12	24	29
30-49	37	31	31	27	38
50-64	25	28	29	24	18
65+	<u>17</u>	<u>27</u>	<u>27</u>	<u>24</u>	<u>14</u>
	100	100	100	100	100
High school or less	31	38	37	44	32
Some college	32	30	30	30	28
College graduate	<u>37</u>	<u>31</u>	<u>32</u>	<u>26</u>	<u>40</u>
	100	100	100	100	100
White	64	59	60	54	69
Black	9	15	16	9	4
Hispanic	15	17	15	26	14
Asian	6	5	5	6	8
Other	<u>5</u>	<u>4</u>	<u>4</u>	<u>4</u>	<u>5</u>
	100	100	100	100	100
Rep/lean Rep	34	55	55	51	33
Dem/lean Dem	60	39	38	42	61
Other/refused-no lean	<u>6</u>	<u>7</u>	<u>7</u>	<u>6</u>	<u>6</u>
	100	100	100	100	100

Note: Gender, age, education and race and ethnicity recalculated to exclude those who did not answer. Figures may not add to 100% due to rounding. "Spiritual" are those who say they think of themselves as spiritual or that spirituality is very important in their lives.

<sup>&</sup>quot;Religious" are those who say they think of themselves as religious or that religion is very important in their lives. White, Black, and Asian adults include those who report being only one race and are not Hispanic. Hispanics are of any race. Estimates for Asian adults are representative of English speakers only.

Source: Survey of U.S. adults conducted July 31-Aug. 6, 2023.

<sup>&</sup>quot;Spirituality Among Americans"

When it comes to religious identification, SBNR Americans are divided between affiliating with a religion (45%) and not affiliating with one (54%).

By contrast, the vast majority of religious Americans identify with a religion (92%), while most adults who are neither spiritual nor religious are religiously unaffiliated (72%).

The most common response that SBNR Americans give when asked to select a religious identity is "nothing in particular" (38%). About one-fifth of SBNRs identify as Protestant, and 12% identify as Catholic.

### 45% of SBNR Americans identify with a religion

Religious affiliation of each spiritual/religious category (%)

	Spiritual but not religious	NET Religious	and	Religious but not spiritual	Neither spiritual nor religious
	%	%	%	%	%
Religiously affiliated	45	92	92	91	27
Protestant	21	60	62	50	11
Evangelical	8	35	37	24	3
Mainline	11	16	15	20	6
Historically Black Prot.	2	9	10	6	1
Catholic	12	23	21	32	10
Latter-day Saint (Mormon)	1	2	2	2	<1
Orthodox Christian	<1	1	<1	1	1
Other Christian	<1	1	1	<1	<1
Jewish	2	1	1	2	3
Muslim	1	1	1	<1	<1
Buddhist	2	1	1	2	1
Hindu	1	1	1	1	<1
Other religion	5	1	1	<1	2
Religiously unaffiliated	54	8	8	9	72
Atheist	5	<1	<1	<1	21
Agnostic	11	<1	<1	1	17
Nothing in particular	38	7	7	8	34
No answer	<u>1</u>	<u>&lt;1</u>	<u>&lt;1</u>	<u>&lt;1</u>	<u>&lt;1</u>
	100	100	100	100	100

Note: Figures may not add to 100% or to subtotals indicated due to rounding. "SBNR Americans" are those who are spiritual but not religious. "Spiritual" are those who say they think of themselves as spiritual or that spirituality is very important in their lives. "Religious" are those who say they think of themselves as religious or that religion is very important in their lives.

Source: Survey of U.S. adults conducted July 31-Aug. 6, 2023.

<sup>&</sup>quot;Spirituality Among Americans"

# Spiritual beliefs and practices

Some spiritual beliefs are widely shared by SBNRs and religious U.S. adults. For example, large shares of both SBNRs (89%) and religious Americans (92%) say they believe people have a soul or spirit in addition to their physical body. Most people in both groups also say that there is something spiritual beyond the natural world, even if we cannot see it (88% and 92%) and that spirits or unseen spiritual forces exist (72% and 74%).

However, SBNRs are somewhat less likely than religious Americans to say there are some things that science cannot possibly explain (74% vs. 85%).

### 9 in 10 SBNRs believe people have a soul or spirit in addition to their body

% of U.S. adults who say ...

	They believe people have a soul or spirit in addition to their physical body	There is something spiritual beyond the natural world, even if we cannot see it	There are some things that science cannot possibly explain	Spirits or unseen spiritual forces exist	They do NOT believe in God of Bible, but do believe in higher power or spiritual force
	%	%	%	%	%
U.S. adults	83	81	74	65	34
Spiritual but not religious	89	88	74	72	73
Religious	92	92	85	74	16
Religious and spiritual	94	94	87	77	15
Religious but not spiritual	85	82	78	60	20
Neither spiritual nor religious	52	43	44	31	43

Note: "SBNRs" are those who are spiritual but not religious. "Spiritual" are those who say they think of themselves as spiritual or that spirituality is very important in their lives. "Religious" are those who say they think of themselves as religious or that religion is very important in their lives.

Source: Survey of U.S. adults conducted July 31-Aug. 6, 2023.

<sup>&</sup>quot;Spirituality Among Americans"

### Beliefs on where spirits reside

SBNRs are far less likely than religious Americans to believe in God as described in the Bible (20% vs. 82%). Instead, they are much more likely to say they believe there is "some other higher power or spiritual force in the universe" (73% vs. 16%).

Also, SBNR Americans are more likely than religious Americans to say that animals, memorial sites, parts of nature or certain objects can have spirits or spiritual energies.

For example, 78% of SBNR Americans say that spirits or spiritual energies can reside in animals other than humans,

### Most 'spiritual but not religious' Americans believe animals, parts of nature and graveyards can have spirits or spiritual energies

% of U.S. adults who say they believe \_\_\_\_ can have spirits or spiritual energies

	Animals other than humans	Graveyards, cemeteries or other memorial sites	Parts of nature, like mountains, rivers or trees	Certain objects, like crystals, jewels or stones
	%	%	%	%
U.S. adults	57	50	48	26
Spiritual but not religious	78	63	71	42
Religious	54	51	45	24
Religious and spiritual	56	51	46	25
Religious but not spiritual	49	52	40	20
Neither spiritual nor religious	44	34	35	15

Note: "Spiritual" are those who say they think of themselves as spiritual or that spirituality is very important in their lives. "Religious" are those who say they think of themselves as religious or that religion is very important in their lives.

Source: Survey of U.S. adults conducted July 31-Aug. 6, 2023.

#### PEW RESEARCH CENTER

compared with 54% of religious adults. And 71% of SBNR adults say spirits can reside in parts of nature like mountains, rivers or trees, compared with 45% of religious adults who hold this view.

Fewer SBNRs say that objects like crystals, jewels or stones can have spirits or spiritual energies (42%). But that share is still larger than among religious Americans (24%).

<sup>&</sup>quot;Spirituality Among Americans"

### Beliefs about the afterlife

SBNR Americans are much less likely than religious Americans to say they believe in heaven (54% vs. 93%) or hell (40% vs. 83%). But SBNRs are much *more* likely than Americans who are neither spiritual nor religious to believe in heaven and hell.

SBNRs also stand out for their beliefs about reincarnation: 43% say it is definitely or probably true that people who have died can be reborn again in this world, compared with 24% of religious Americans who express the same view.

And there are some differences on other questions about the afterlife. For example, SBNRs are *less* likely than religious Americans to say that after people die, they definitely or probably can be reunited with loved ones who have already died (56% vs. 69%.)

# 38% of SBNRs believe in both heaven and hell, versus 82% of religious adults

% of U.S. adults who say they believe in ...

	Heaven %	Hell %	Both %
U.S. adults	71	61	60
Spiritual but not religious	54	40	38
Religious	93	83	82
Religious and spiritual	95	84	83
Religious but not spiritual	86	76	75
Neither spiritual nor religious	29	23	22

Note: "SBNRs" are those who are spiritual but not religious. "Spiritual" are those who say they think of themselves as spiritual or that spirituality is very important in their lives. "Religious" are those who say they think of themselves as religious or that religion is very important in their lives.

Source: Survey of U.S. adults conducted July 31-Aug. 6, 2023.

#### **PEW RESEARCH CENTER**

But both SBNRs and religious Americans are much more likely than those who are *neither spiritual nor religious* to say that people who have died can be aware of things going on among the living, can communicate with the living and can help or harm the living.

<sup>&</sup>quot;Spirituality Among Americans"

# SBNR Americans more likely than others to say it is definitely or probably true that people who have died can be reincarnated

% of U.S. adults who believe it is **definitely or probably true** that people who have died can ...

	Be united with other loved ones who have already died	guidance to	Be aware of things going on among those who are still living	Communicate with people who are still living	Be reincarnated	Harm people who are still living
	%	%	%	%	%	%
U.S. adults	57	46	44	42	27	18
Spiritual but not religious	56	55	49	53	43	24
Religious	69	50	51	45	24	17
Religious and spiritual	71	51	52	46	25	17
Religious but not spiritual	59	47	46	38	20	18
Neither spiritual nor religious	26	23	20	20	19	11

Note: "SBNR Americans" are those who are spiritual but not religious. "Spiritual" are those who say they think of themselves as spiritual or that spirituality is very important in their lives. "Religious" are those who say they think of themselves as religious or that religion is very important in their lives.

Source: Survey of U.S. adults conducted July 31-Aug. 6, 2023.

<sup>&</sup>quot;Spirituality Among Americans"

### **Spiritual practices**

Nearly six-in-ten "spiritual but not religious" Americans (58%) say they spend time looking inward or centering themselves at least a few times a month mainly for connection, including 43% who do so primarily to connect with their "true self." Fewer religious Americans and those who are neither spiritual nor religious say the same.

# 58% of SBNRs say they regularly spend time looking inward to connect with their 'true self,' with something bigger than themselves or with other people

% of U.S. adults who say they ...

	Spiritual but not religious	NET Religious	Religious and spiritual		Neither spiritual nor religious
	%	%	%	%	%
Spend time in nature at least a few times a month	83	76	77	72	71
Mainly to feel connected with	38	26	27	18	13
Their 'true self'	10	6	6	7	3
Something bigger than themselves	27	18	20	8	8
Other people	1	3	2	3	2
Mainly for health, enjoyment or other reasons	45	50	49	54	57
Seldom/Never spend time in nature	16	24	23	27	29
Spend time looking inward or centering themselves at least a few times a month	78	65	67	51	46
Mainly to feel connected with	58	45	49	29	26
Their 'true self'	43	24	25	18	21
Something bigger than themselves	11	18	21	6	2
Other people	4	3	3	4	2
Mainly for health, enjoyment or other reasons	20	19	18	21	20
Seldom/Never look inward or center themselves	21	34	32	48	53
Meditate at least a few times a month	48	43	46	24	17
Mainly to feel connected with	28	26	28	12	8
Their 'true self'	19	10	10	7	6
Something bigger than themselves	8	15	17	3	1
Other people	1	1	1	2	1
Mainly for health, enjoyment or other reasons	19	17	18	12	9
Seldom/Never meditate	52	57	53	75	83

Note: Those who did not answer are not shown. Figures may not add to subtotals indicated due to rounding. "SBNRs" are those who are spiritual but not religious. "Spiritual" are those who say they think of themselves as spiritual or that spirituality is very important in their lives. "Religious" are those who say they think of themselves as religious or that religion is very important in their lives. Source: Survey of U.S. adults conducted July 31-Aug. 6, 2023.

"Spirituality Among Americans"

SBNRs are also more likely than religious Americans and those who are neither spiritual nor religious to report that they spend time in nature at least a few times a month for connection, especially in order to connect with something bigger than themselves.

But SBNRs are as likely as religious-and-spiritual Americans to say they meditate at least a few times a month primarily to foster connections (28% each).

The new survey also asked whether people have a variety of things for spiritual purposes. SBNRs are notably less likely than religious Americans to say they have a cross (21% vs. 51%). But SBNRs are much more likely to say they own crystals (25% vs. 9%) and somewhat more likely to have a tattoo or piercing for spiritual purposes (15% vs. 9%). SBNRs and religious Americans are about equally likely to have a shrine, altar or icon in their home or to have jewelry for spiritual purposes.

### SBNRs are more likely than other groups to have crystals for spiritual purposes

% of U.S. adults who say they have \_\_\_\_ for spiritual purposes

	A cross	Jewelry	A shrine, altar or icon	Crystals	A tattoo or piercing	Have one or more
	%	%	%	%	%	%
U.S. adults	36	19	15	12	9	48
Spiritual but not religious	21	24	17	25	15	50
Religious	51	22	17	9	9	58
Religious and spiritual	52	23	17	10	9	59
Religious but not spiritual	45	16	17	7	8	55
Neither spiritual nor religious	10	7	7	4	5	19

Note: "SBNRs" are those who are spiritual but not religious. "Spiritual" are those who say they think of themselves as spiritual or that spirituality is very important in their lives. "Religious" are those who say they think of themselves as religious or that religion is very important in their lives.

Source: Survey of U.S. adults conducted July 31-Aug. 6, 2023.

<sup>&</sup>quot;Spirituality Among Americans"

### **Involvement in communities**

The survey asked respondents whether they are involved in three kinds of communities: a religious community "such as a church or religious congregation"; a spiritual community "such as a group that helps you find a connection with something bigger than yourself, nature or other people"; or a "nonreligious volunteer or community service group." Respondents could indicate they belong to all, some or none of these kinds of communities.

# Religious-and-spiritual Americans most likely to be involved in spiritual community

% of U.S. adults who say they are involved in the following types of communities

	A religious community	A nonreligious volunteer community	A spiritual community
	%	%	%
U.S. adults	39	16	14
Spiritual but not religious	11	15	13
Religious	62	16	18
Religious and spiritual	65	16	20
Religious but not spiritual	47	17	9
Neither spiritual nor religious	6	14	4

Note: "Spiritual" are those who say they think of themselves as spiritual or that spirituality is very important in their lives. "Religious" are those who say they think of themselves as religious or that religion is very important in their lives.

Source: Survey of U.S. adults conducted July 31-Aug. 6, 2023.

#### PEW RESEARCH CENTER

### SBNRs are much less likely

than religious Americans to say they are involved in a religious community (11% vs. 62%). They are also slightly less likely to be involved in a spiritual community (13% vs. 18%), though that difference masks a split within the religious category: Americans who are both religious *and* spiritual are much more likely than those who are religious *but not* spiritual to say they are involved in a spiritual community (20% vs. 9%).

Meanwhile, the survey finds no significant difference between SBNRs and religious Americans, overall, in their propensity to be involved in a nonreligious volunteer or community service group.

<sup>&</sup>quot;Spirituality Among Americans"

### Spiritual experiences

SBNRs are more likely than religious Americans (and U.S. adults as a whole) to have had a strong feeling that someone who has passed away was communicating with them from beyond this world: 48% of SBNRs say they have ever had such an experience, compared with 41% of religious Americans and 21% of U.S. adults who are neither spiritual nor religious.

SBNRs are also slightly more likely than religious Americans to say they have ever had a sudden feeling of connection with "something from beyond this world" (55% vs. 49%), but there is a substantial divide

# 55% of SBNRs have ever had a sudden feeling of connection with something from beyond this world

% of U.S. adults who ...

	Have had a sudden feeling of connection with something from beyond this world	passed away was	or unseen spiritual forces
	%	%	%
U.S. adults	45	38	30
Spiritual but not religious	55	48	37
Religious	49	41	35
Religious and spiritual	52	42	38
Religious but not spiritual	32	34	20
Neither spiritual nor religious	23	21	11

Note: "SBNRs" are those who are spiritual but not religious. "Spiritual" are those who say they think of themselves as spiritual or that spirituality is very important in their lives. "Religious" are those who say they think of themselves as religious or that religion is very important in their lives.

Source: Survey of U.S. adults conducted July 31-Aug. 6, 2023.

### **PEW RESEARCH CENTER**

within the religious category: 52% of Americans who are *both* religious and spiritual say they have had such an experience, compared with 32% of those who are religious *but not* spiritual.

<sup>&</sup>quot;Spirituality Among Americans"

The same patterns hold when comparing SBNRs with religious Americans on some other questions about experiences that might be considered spiritual. SBNRs are more likely than religious Americans (and *much* more likely than those who are religious but not spiritual) to say they feel a deep sense of wonder about the universe once a month or more often.

On the other hand, SBNRs are somewhat less likely than religious Americans (and *much* less likely than those who are both religious and spiritual) to say they feel a deep sense of spiritual peace and well-being at least monthly.

### (Chapter 4 shows the percentage of

U.S. adults who report having these experiences *at least a few times a year*, rather than monthly or more often.)

# 56% of 'spiritual but not religious' Americans feel a deep sense of wonder about the universe at least monthly

% of U.S. adults who say they feel \_\_\_\_ monthly or more often

	A deep sense of wonder about the universe	A deep sense of spiritual peace and well-being	A deep sense of connection with humanity	The presence of something from beyond this world
	%	%	%	%
U.S. adults	46	44	31	22
Spiritual but not religious	56	46	36	21
Religious	44	54	33	28
Religious and spiritual	47	60	36	32
Religious but not spiritual	28	24	17	13
Neither spiritual nor religious	40	13	18	5

Note: "Spiritual" are those who say they think of themselves as spiritual or that spirituality is very important in their lives. "Religious" are those who say they think of themselves as religious or that religion is very important in their lives.

Source: Survey of U.S. adults conducted July 31-Aug. 6, 2023.

<sup>&</sup>quot;Spirituality Among Americans"

### Change in personal spirituality over time

Most SBNRs say they have become less religious over the course of their lifetimes (59%). At the same time, 49% say they have become more spiritual over the years and 28% say their spirituality has fluctuated, sometimes increasing and other times decreasing.

By contrast, religious Americans are more likely to say that during their lifetimes, they have become more religious (40%) than to say they have become less religious (14%). Many religious Americans say they have either stayed about the same religiously (19%) or gone back and forth, sometimes becoming more religious and sometimes less (26%).

And religious Americans are just as likely as SBNRs to say they have become more spiritual over their lifetimes: 50% of religious Americans and 49% of SBNRs say this about themselves, while much smaller shares of both groups say they have become less spiritual (5% of religious Americans, 6% of SBNRs).

# 59% of 'spiritual but not religious' Americans say they have become less religious over the course of their lives

% of U.S. adults who have ...

	Become religious over the course of their			Become spiritual over the course of their lifetimes				
	More	Less	Some of both	About the same	More	Less	Some of both	About the same
	%	%	%	%	%	%	%	%
U.S. adults	24	33	21	21	41	13	23	22
Spiritual but not religious	3	59	18	19	49	6	28	16
Religious	40	14	26	19	50	5	23	20
Religious and spiritual	44	12	25	17	57	4	22	16
Religious but not spiritual	20	22	29	28	13	13	29	40
Neither spiritual nor religious	3 2	60	10	26	6	42	17	33

Note: Those who did not answer are not shown. "Spiritual" are those who say they think of themselves as spiritual or that spirituality is very important in their lives. "Religious" are those who say they think of themselves as religious or that religion is very important in their lives. Source: Survey of U.S. adults conducted July 31-Aug. 6, 2023. "Spirituality Among Americans"

# Religion and society

Spiritual but not religious
Americans, along with those
who are *neither* spiritual nor
religious, are more critical than
religious adults of religion's
impact on society. On balance,
38% of SBNRs say religion
does more harm than good,
while just 7% of religious
Americans share this view.

SBNRs are also more likely than religious Americans to say that the statement "religion causes division and intolerance" describes their views a great deal (42% vs. 11%).

And SBNR Americans are less likely than religious adults to

# 'Spiritual but not religious' more likely than religious adults to say religion causes division and intolerance

% of U.S. adults who say \_\_\_\_ describes their views "a great deal"

encourages people to do the right thing and treat other people well	society by giving people	Religion causes division and	Religion encourages superstition and illogical thinking
%	%	%	%
36	36	24	17
13	15	42	24
54	53	11	7
57	55	12	7
41	41	10	8
8	10	42	36
	people to do the right thing and treat other people well  % 36  13 54 57 41	encourages people to do the right thing and treat other people well  % 36 36 36 36 13 15 54 53 57 41 41	encourages people to do the right thing and treat other people well  % 36 36 36 36 42 13 15 42 54 57 55 41 41 41 10

Note: "Spiritual" are those who say they think of themselves as spiritual or that spirituality is very important in their lives. "Religious" are those who say they think of themselves as religious or that religion is very important in their lives.

Source: Survey of U.S. adults conducted July 31-Aug. 6, 2023.

### **PEW RESEARCH CENTER**

take the position that "religion encourages people to do the right thing and treat people well" (13% vs. 54%) and that "religion helps society by giving people meaning and purpose in their lives" (15% vs. 53%).

<sup>&</sup>quot;Spirituality Among Americans"

# What does 'spiritual' mean?

This survey also asked respondents to say, *in their own words*, what the term "spiritual" means to them. We categorized their responses based on the types of beliefs, experiences or other concepts they mentioned.

- 14% of SBNRs give descriptions tied to **organized religion**, compared with 36% of religious adults.
- About one-in-ten SBNRs relate spirituality to things outside of organized religion, compared with 2% of religious Americans.
- 43% of SBNRs offer responses that mention beliefs in what we categorized as "something else," such as belief in a higher power (18%) or belief in the unseen or otherworldly (9%). Among religious adults, 27% relate spirituality to beliefs in "something else."
- A sizable share of SBNRs (27%) also explain the term "spiritual" by referring to connections, such as with God, nature, their inner self or humanity in general. And 15% say "spiritual" relates to understanding themselves or guiding their own behavior, such as being kind or respectful.

### 27% of SBNRs say the term 'spiritual' relates to feelings of connection

% of U.S. adults who say the term "spiritual" means ...

	Spiritual but not religious	NET Religious	Religious and spiritual	Religious but not spiritual	Neither religious nor spiritual
	%	%	%	%	%
Belief in organized religion	14	36	40	20	15
Belief in God	8	16	18	8	5
Belief in Jesus/other Christian tenets	2	13	16	1	1
Obedience to God/following scripture, religious teachings	1	8	9	3	1
Faith/faithfulness	3	5	5	4	3
Religion/religious	1	3	3	6	6
Belief in something else	43	27	28	22	36
Belief in higher power	18	11	12	9	15
Belief in the unseen/otherworldly	9	5	5	4	12
Souls/spirits	6	6	7	5	5
Belief in something more/bigger than self	6	2	3	1	2
Life after death	3	3	3	4	3
Energy/vibrations	4	1	1	1	1
Universe	4	1	1	1	1
Belief outside of organized religion	9	2	2	4	5
Belief outside of religion/the church	5	2	1	4	3
Opposition/nonparticipation in organized religion	3	<1	1	<1	1
Connections	27	26	29	13	12
Connections with God	5	19	21	5	1
Connections with nature, outside world	10	2	2	3	2
Connections with self	6	3	3	4	3
Connections with higher power	4	2	2	2	3
Connections with other people, humanity	6	2	2	1	1
Connecting with something more/bigger than self	2	1	1	1	1
Related to self and others	15	9	10	9	6
Being kind/respectful	7	3	3	2	1
Inner peace	2	2	2	5	1
Purpose/meaning	3	1	2	1	2
Sense of guidance/direction	2	2	2	1	1
Mindfulness	3	1	1	1	1

Note: "SBNRs" are those who are spiritual but not religious. "Spiritual" are those who say they think of themselves as spiritual or that spirituality is very important in their lives. "Religious" are those who say they think of themselves as religious or that religion is very important in their lives. This was an open-ended question. Results may not add to subtotals indicated because more than one response was permitted. Up to three responses were coded. Not all responses are shown. Refer to the Topline for a full list of responses. Source: Survey of U.S. adults conducted July 31-Aug. 6, 2023.

<sup>&</sup>quot;Spirituality Among Americans"

### **Essential elements of spirituality**

To further gauge how Americans think about spirituality, the survey asked those who are spiritual whether each of 10 items are "essential," "important, but not essential," or "not an important part" to what being spiritual means to them. And a follow-up question asked whether there is anything else they consider essential to what being spiritual means to them (refer to the <u>Topline</u> for responses).

Most Americans who are spiritual but not religious say that "being connected with my true self" is essential to being spiritual (72%). Majorities also say "being open-minded" (66%), "being connected with something bigger than myself" (62%) and "being connected with nature" (59%) are essential.

Religious-and-spiritual Americans, on the other hand, are most likely to say "being connected with God" is essential to being spiritual.

# 72% of SBNRs say 'being connected with my true self' is essential to being spiritual

% of U.S. adults who say \_\_\_\_ is essential to what being spiritual means to them

	NET Spiritual	Spiritual but not religious	Religious and spiritual
	%	%	%
Being connected with something bigger than myself	74	62	80
Being connected with God	70	33	87
Being connected with my 'true self'	64	72	60
Being open-minded	53	66	48
Being connected with nature	43	59	35
Following a religious faith	1 40	4	56
Finding a set of beliefs I make for myself	39	44	36
Being connected with other people	39	38	40
Being connected with loved ones who have passed	31	32	31
Continuing family traditions	27	19	31

Note: "SBNRs" are those who are spiritual but not religious.

Source: Survey of U.S. adults conducted July 31-Aug. 6, 2023.

<sup>&</sup>quot;Spiritual" are those who say they think of themselves as spiritual or that spirituality is very important in their lives. "Religious" are those who say they think of themselves as religious or that religion is very important in their lives.

<sup>&</sup>quot;Spirituality Among Americans"

# Methodology

# The American Trends Panel survey methodology

### **Overview**

The American Trends Panel (ATP), created by Pew Research Center, is a nationally representative panel of randomly selected U.S. adults. Panelists participate via self-administered web surveys. Panelists who do not have internet access at home are provided with a tablet and wireless internet connection. Interviews are conducted in both English and Spanish. The panel is being managed by Ipsos.

Data in this report is drawn from ATP Wave 132, conducted from July 31 to Aug. 6, 2023. A total of 11,201 panelists responded out of 12,932 who were sampled, for a response rate of 87%. The cumulative response rate accounting for nonresponse to the recruitment surveys and attrition is 3%. The break-off rate among panelists who logged on to the survey and completed at least one item is 1%. The margin of sampling error for the full sample of 11,201 respondents is plus or minus 1.4 percentage points.

### **Panel recruitment**

The ATP was created in 2014, with the first cohort of panelists invited to join the panel at the end of a large, national, landline and cellphone random-digit-dial survey that was conducted in both English and Spanish. Two additional recruitments were conducted using the same method in 2015 and 2017, respectively. Across these three surveys, a total of 19,718 adults were invited to join the ATP, of whom 9,942 (50%) agreed to participate.

### **American Trends Panel recruitment surveys**

Recruitment dates	Mode	Invited	Joined	Active panelists remaining
Jan. 23 to March 16, 2014	Landline/ cell RDD	9,809	5,338	1,494
Aug. 27 to Oct. 4, 2015	Landline/ cell RDD	6,004	2,976	876
April 25 to June 4, 2017	Landline/ cell RDD	3,905	1,628	431
Aug. 8 to Oct. 31, 2018	ABS	9,396	8,778	4,097
Aug. 19 to Nov. 30, 2019	ABS	5,900	4,720	1,460
June 1 to July 19, 2020; Feb. 10 to March 31, 2021	ABS	3,197	2,812	1,535
May 29 to July 7, 2021; Sept. 16 to Nov. 1, 2021	ABS	1,329	1,162	783
May 24 to Sept. 29, 2022	ABS	3,354	2,869	1,685
April 17 to May 30, 2023	ABS	686	576	571
	Total	43,580	30,859	12,932

Note: RDD is random-digit dial; ABS is address-based sampling. Approximately once per year, panelists who have not participated in multiple consecutive waves or who did not complete an annual profiling survey are removed from the panel. Panelists also become inactive if they ask to be removed from the panel.

In August 2018, the ATP switched from telephone to address-based sampling (ABS) recruitment. A study cover letter and a pre-incentive are mailed to a stratified, random sample of households selected from the U.S. Postal Service's Delivery Sequence File. This Postal Service file has been estimated to cover as much as 98% of the population, although some studies suggest that the coverage could be in the low 90% range. Within each sampled household, the adult with the next birthday is asked to participate. Other details of the ABS recruitment protocol have changed over time but are available upon request.

We have recruited a national sample of U.S. adults to the ATP approximately once per year since 2014. In some years, the recruitment has included additional effort (known as an "oversample") to boost sample size with under-represented groups. For example, Hispanic adults, Black adults, and Asian adults were oversampled in 2019, 2022 and 2023, respectively.

Across the six address-based recruitments, a total of 23,862 adults were invited to join the ATP, of whom 20,917 agreed to join the panel and completed an initial profile survey. Of the 30,859 individuals who have ever joined the ATP, 12,932 remained active panelists and continued to receive survey invitations at the time this survey was conducted.

The American Trends Panel never uses breakout routers or chains that direct respondents to additional surveys.

### Sample design

The overall target population for this survey was noninstitutionalized persons ages 18 and older living in the U.S., including Alaska and Hawaii. All active panel members were invited to participate in this wave.

### Questionnaire development and testing

The questionnaire was developed by Pew Research Center in consultation with Ipsos. The web program was rigorously tested on both PC and mobile devices by the Ipsos project management team and Pew Research Center researchers. The Ipsos project management team also populated test data that was analyzed in SPSS to ensure the logic and randomizations were working as intended before launching the survey.

<sup>&</sup>lt;sup>7</sup> AAPOR Task Force on Address-based Sampling. 2016. "AAPOR Report: Address-based Sampling."

<sup>8</sup> Email pewsurveys@pewresearch.org.

### **Incentives**

All respondents were offered a post-paid incentive for their participation. Respondents could choose to receive the post-paid incentive in the form of a check or a gift code to Amazon.com or could choose to decline the incentive. Incentive amounts ranged from \$5 to \$20 depending on whether the respondent belongs to a part of the population that is harder or easier to reach. Differential incentive amounts were designed to increase panel survey participation among groups that traditionally have low survey response propensities.

### **Data collection protocol**

The data collection field period for this survey was July 31-Aug. 6, 2023. Postcard notifications were mailed to all ATP panelists with a known residential address on July 31.

Invitations were sent out in two separate launches: soft launch and full launch. Sixty panelists were included in the soft launch, which began with an initial invitation sent on July 31. The ATP panelists chosen for the initial soft launch were known responders who had completed previous ATP surveys within one day of receiving their invitation. All remaining English- and Spanish-speaking sampled panelists were included in the full launch and were sent an invitation on Aug. 1.

All panelists with an email address received an email invitation and up to two email reminders if they did not respond to the survey. All ATP panelists who consented to SMS messages received an SMS invitation and up to two SMS reminders.

Invitation and reminder dates, ATP Wave 132			
	Soft launch	Full launch	
Initial invitation	July 31, 2023	Aug. 1, 2023	
First reminder	Aug. 3, 2023	Aug. 3, 2023	
Final reminder	Aug. 5, 2023	Aug. 5, 2023	
PEW RESEARCH CENTER			

### **Data quality checks**

To ensure high-quality data, the Center's researchers performed data quality checks to identify any respondents showing clear patterns of satisficing. This includes checking for very high rates of leaving questions blank, as well as always selecting the first or last answer presented. As a result of this checking, one ATP respondent was removed from the survey dataset prior to weighting and analysis.

V--!---

### Weighting

The ATP data is weighted in a multistep process that accounts for multiple stages of sampling and nonresponse that occur at different points in the survey process. First, each panelist begins with a base weight that reflects their probability of selection for their initial recruitment survey. These weights are then rescaled and adjusted to account for changes in the design of ATP recruitment surveys from year to year.

Finally, the weights are calibrated to align with the population benchmarks in the accompanying table to correct for nonresponse to recruitment surveys and panel attrition. If only a subsample of panelists was invited to participate in the wave, this weight is adjusted to account for any differential probabilities of selection.

### **American Trends Panel weighting dimensions**

Variable	Benchmark source
Age (detailed) Age x Gender Education x Gender Education x Age Race/Ethnicity x Education Born inside vs. outside the U.S. among Hispanics and Asian Americans Years lived in the U.S.	2021 American Community Survey (ACS)
Census region x Metro/Non-metro	2021 CPS March Supplement
Volunteerism	2021 CPS Volunteering & Civic Life Supplement
Voter registration	2018 CPS Voting and Registration Supplement
Party affiliation Frequency of internet use Religious affiliation	2022 National Public Opinion Reference Survey (NPORS)
Additional weighting dimensions applied	within Black adults
Age Gender Education Hispanic ethnicity	2021 American Community Survey (ACS)
Voter registration	2018 CPS Voting and Registration Supplement
Party affiliation Religious affiliation	2022 National Public Opinion Reference Survey (NPORS)
Note: Estimates from the ACS are based on no	

Note: Estimates from the ACS are based on noninstitutionalized adults. Voter registration is calculated using procedures from Hur, Achen (2013) and rescaled to include the total U.S. adult population.

### PEW RESEARCH CENTER

Among the panelists who completed the survey, this weight is then calibrated again to align with the population benchmarks identified in the accompanying table and trimmed at the 1st and 99th percentiles to reduce the loss in precision stemming from variance in the weights. Sampling errors and tests of statistical significance take into account the effect of weighting.

The following table shows the unweighted sample sizes and the error attributable to sampling that would be expected at the 95% level of confidence for different groups in the survey.

Sample sizes and margins of error, ATP Wave 132 Unweighted			
Group	sample size	Plus or minus	
Total sample	11,201	1.4 percentage points	
Spiritual but not religious	2,463	3.0 percentage points	
Religious	6,600	1.9 percentage points	
Religious and spiritual	5,694	2.0 percentage points	
Religious but not spiritual	906	5.2 percentage points	
Neither spiritual nor religious	2,138	3.3 percentage points	
Religiously affiliated	7,832	1.7 percentage points	
Protestant	4,676	2.1 percentage points	
Evangelical	2,389	3.0 percentage points	
Mainline	1,489	3.8 percentage points	
Historically Black Prot.	798	5.2 percentage points	
Catholic	2,157	3.5 percentage points	
Jewish	222	9.8 percentage points	
Religiously unaffiliated	3,317	2.7 percentage points	
Atheist	658	5.8 percentage points	
Agnostic	678	6.0 percentage points	
Nothing in particular	1,981	3.5 percentage points	
Men	4,965	2.3 percentage points	
Women	6,108	1.9 percentage points	
Ages 18-29	966	4.4 percentage points	
30-49	3,579	2.4 percentage points	
50-64	3,216	2.5 percentage points	
65+	3,389	2.5 percentage points	
White	7,077	1.7 percentage points	
Black	1,465	4.0 percentage points	
Hispanic	1,447	4.5 percentage points	
Asian	677	6.0 percentage points	
Rep/lean Rep	5,052	2.1 percentage points	

Note: Estimates for Asian adults are representative of English speakers only.

### PEW RESEARCH CENTER

Dem/lean Dem

5,831

2.0 percentage points

Sample sizes and sampling errors for other subgroups are available upon request. In addition to sampling error, one should bear in mind that question wording and practical difficulties in conducting surveys can introduce error or bias into the findings of opinion polls.

## **Dispositions and response rates**

	AAPOR code	Total
Completed interview	1.1	11,201
Logged on to survey; broke off	2.12	162
Logged on to survey; did not complete any items	2.1121	70
Never logged on (implicit refusal)	2.11	1,496
Survey completed after close of the field period	2.27	2
Completed interview but was removed for data quality		1
Screened out		0
Total panelists sampled for the survey		12,932
Completed interviews	l	11,201
Partial interviews	Р	0
Refusals	R	1,728
Non-contact	NC	2
Other	0	1
Unknown household	UH	0
Unknown other	UO	0
Not eligible	NE	0
Total		12,932
AAPOR RR1 = I / (I+P+R+NC+O+UH+UO)		87%

# **Cumulative response rate as of ATP Wave 132**

	Total
Weighted response rate to recruitment surveys	11%
% of recruitment survey respondents who agreed to join the panel, among those invited	71%
% of those agreeing to join who were active panelists at start of Wave 132	49%
Response rate to Wave 132 survey	87%
Cumulative response rate	3%
PEW RESEARCH CENTER	

### Defining spiritual and religious categories

The report analyzes four main groups: people who are spiritual but not religious (22%); people who are religious and spiritual (48%); people who are religious but not spiritual (10%); and people who are neither spiritual nor religious (21%). These groups are created based on their answers to four questions:

- Do you think of yourself as spiritual? (Yes or No)
- Do you think of yourself as religious? (Yes or No)
- How important is spirituality in your life? (Very, somewhat, not too, or not at all important)
- How important is religion in your life? (Very, Somewhat, Not too, or Not at all important)

Anyone who says they think of themselves as spiritual or who says spirituality is very important in their life counts as spiritual. Likewise, anyone who says they think of themselves as religious or who says that religion is very important in their life counts as religious.

This method is one of several possible ways to create these categories. For example, one could create a four-way grouping using *only* the self-ID questions (Do you think of yourself as spiritual? Do you think of yourself as religious?). Doing so would result in a somewhat larger spiritual but not religious group (25%), a somewhat larger religious but not spiritual group (14%), and a somewhat smaller religious and spiritual group (38%). The category of people who are neither spiritual nor religious would be similar in size (22%).

Similarly, one could create a four-way grouping using *only* the salience questions (How important is spirituality in your life? How important is religion in your life?). Doing so would result in a smaller spiritual but not religious group (10%), a smaller religious and spiritual group (30%), and a larger group of people who are neither spiritual nor religious (52%). The category of people who are religious but not spiritual would be a slightly smaller size (8%).

We also grappled with the question of how to categorize people who say spirituality or religion is "somewhat" important in their life. For example, if a respondent says they do not think of themself as spiritual, and says that spirituality is "somewhat" important in their life, should they count as spiritual? We ultimately decided to leave people on this level of the spectrum out of the spiritual category. In other words, saying spirituality is "somewhat" important, by itself, does not suffice for a respondent to be categorized as spiritual. However, those who say spirituality is "somewhat"

important in their life *and* describe themselves as spiritual do cross the threshold into spiritual category. The same rule is applied to those whom we counted as religious.

Of course, some researchers might advocate for a different kind of definition altogether. For instance, they might define categories based on certain spiritual or religious beliefs or practices.

We settled on our definitions of who counts as spiritual and/or religious for two main reasons: face validity and empirical coherence. First, there are respondents who say they do not think of themselves as spiritual (or religious) but, nonetheless, say that spirituality (or religion) is "very important" in their lives. Regardless of how they think of themselves, they are indicating that spirituality (or religion) is a salient part of their lives, and therefore we think – as a matter of face validity – they should be counted as spiritual (or religious, as the case may be).

Second, in our judgment, this approach produces more cohesive and logically consistent groups. For example, defining groups based solely on the self-ID questions would produce a spiritual but not religious group that is more traditionally religious on a number of related measures: the respondents in this group would be more likely to affiliate with a religion (52% vs. 45%), to believe in God as described in the Bible (29% vs. 20%) and to say they pray daily (30% vs. 21%) than respondents in a spiritual but not religious group using our definition, which combines self-ID (how respondents say they think of themselves) with a measure of salience (how important they say spirituality and religion are in their lives). To state the obvious, it is more consistent for a group that is "not religious" to be lower on measures of traditional religiosity.

As with all Center surveys, the dataset will soon be made freely available to the public, and researchers will be able to use it to redefine these categories or create new ones as they see fit.

© Pew Research Center, 2023