

FOR RELEASE JAN. 22, 2020

What Americans Know About the Holocaust

FOR MEDIA OR OTHER INQUIRIES:

Becka A. Alper, Research Associate Alan Cooperman, Director of Religion Research Anna Schiller, Communications Manager

202.419.4372

www.pewresearch.org

RECOMMENDED CITATION

Pew Research Center, Jan. 22, 2020, "What Americans Know About the Holocaust"

About Pew Research Center

Pew Research Center is a nonpartisan fact tank that informs the public about the issues, attitudes and trends shaping America and the world. It does not take policy positions. The Center conducts public opinion polling, demographic research, content analysis and other data-driven social science research. It studies U.S. politics and policy; journalism and media; internet, science and technology; religion and public life; Hispanic trends; global attitudes and trends; and U.S. social and demographic trends. All of the Center's reports are available at <u>www.pewresearch.org</u>. Pew Research Center is a subsidiary of The Pew Charitable Trusts, its primary funder.

© Pew Research Center 2020

How we did this

Last year, Pew Research Center conducted its <u>second U.S. religious knowledge survey</u>, designed to gauge Americans' familiarity with a variety of religion-related facts. (The first was <u>conducted in</u> <u>2010</u>.) This time, we also included a few questions aimed at measuring how much Americans know about the Holocaust, resulting in this report.

The new data is based on a survey of 10,971 U.S. adults conducted in February 2019. Most of the people surveyed (10,429) were members of Pew Research Center's <u>American Trends Panel</u> (ATP), an online survey panel. An additional 542 respondents were sampled from the Ipsos KnowledgePanel – all of them Jewish, Mormon or Hispanic Protestant, to bolster the samples for these subgroups. Both the online survey panels used as a basis for this study recruited panelists by phone or mail via random sampling to ensure that nearly all U.S. adults have a chance of selection. Recruiting panelists this way gives us confidence that any sample can represent the whole population (watch our <u>Methods 101 explainer</u> on random sampling).

To further ensure that each survey reflects a balanced cross-section of the nation, the data are weighted to match the U.S. adult population by gender, race, ethnicity, partisan affiliation, education and other categories. Read more about the <u>ATP's methodology</u> and the <u>methodology for this report</u>.

Acknowledgments

This report is a collaborative effort based on the input and analysis of the following individuals. Find related reports online at pewresearch.org/religion.

Primary Researcher

Becka A. Alper, Research Associate

Research Team

Alan Cooperman, Director of Religion Research Gregory A. Smith, Associate Director of Research Besheer Mohamed, Senior Researcher Elizabeth Podrebarac Sciupac, Senior Researcher Kiana Cox, Research Associate Claire Gecewicz, Research Associate

Editorial and Graphic Design

Michael Lipka, *Editorial Manager* Aleksandra Sandstrom, *Copy Editor* Bill Webster, *Senior Information Graphics Designer*

Communications and Web Publishing

Stacy Rosenberg, Associate Director, Digital Travis Mitchell, Digital Producer Anna Schiller, Communications Manager Haley Nolan, Communications Associate

Others at Pew Research Center also gave valuable feedback on this report, including Claudia Deane, vice president of research; Nick Bertoni, panel manager; Andrew Mercer, senior research methodologist; and Arnold Lau, research analyst.

Pew Research Center also received valuable advice on this report from current and former staff at the United States Holocaust Memorial Museum, including Victoria Barnett and Rebecca Carter-Chand. Rabbi Andrew Baker at the American Jewish Committee also contributed.

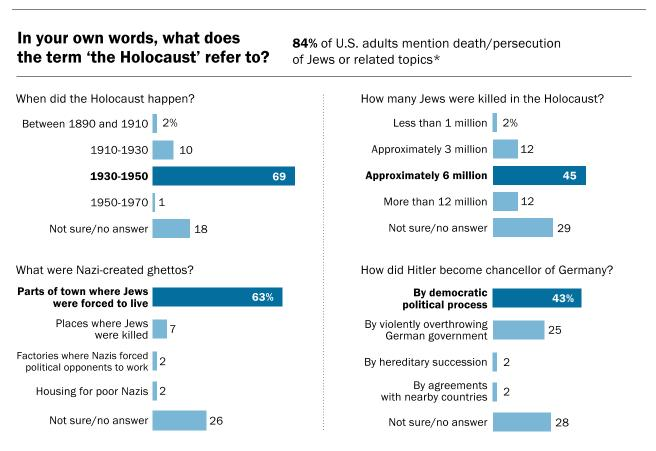
Stephen Prothero, professor of religion at Boston University and author of "Religious Literacy," provided expertise on the questionnaire.

While the analysis for this report was guided by our consultations with the advisers, Pew Research Center is solely responsible for the interpretation and reporting of the data.

What Americans Know About the Holocaust

Most U.S. adults know what the Holocaust was and approximately when it happened, but fewer than half can correctly answer multiple-choice questions about the number of Jews who were murdered or the way Adolf Hitler came to power, according to a new Pew Research Center survey.

When asked to describe in their own words what the Holocaust was, more than eight-in-ten Americans mention the attempted annihilation of the Jewish people or other related topics, such as concentration or death camps, Hitler, or the Nazis. Seven-in-ten know that the Holocaust happened between 1930 and 1950. And close to two-thirds know that Nazi-created ghettos were parts of a city or town where Jews were forced to live.



*Category includes mentions of the annihilation of Jews, death in general, persecution of Jews, Jews in general, Hitler, death/concentration/internment camps, World War II, Nazis/Nazism and persecution in general.

Note: Correct answer is shown in **bold**. See topline for exact question wording and order.

Source: Survey conducted Feb. 4-19, 2019, among U.S. adults.

"What Americans Know About the Holocaust"

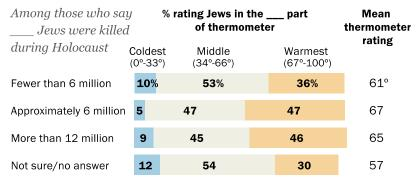
PEW RESEARCH CENTER

Fewer than half of Americans (43%), however, know that Adolf Hitler became chancellor of Germany through a democratic political process. And a similar share (45%) know that approximately 6 million Jews were killed in the Holocaust. Nearly three-in-ten Americans say they are not sure how many Jews died during the Holocaust, while one-in-ten overestimate the death toll, and 15% say that 3 million or fewer Jews were killed.

This raises an important question: Are those who underestimate the death toll simply uninformed, or are they Holocaust deniers – people with anti-Semitic views who "<u>claim that the Holocaust</u> <u>was invented or exaggerated</u> <u>by Jews as part of a plot to</u> <u>advance Jewish interests</u>"?¹

While the survey cannot answer this question directly, the data suggests that relatively few people in this group express strongly

Most who underestimate the number of Jews killed in Holocaust have neutral or warm feelings toward Jews



Note: Respondents who declined to rate Jews on the feeling thermometer not shown. Analysis is based on respondents who are not Jewish themselves. Source: Survey conducted Feb. 4-19, 2019, among U.S. adults. "What Americans Know About the Holocaust"

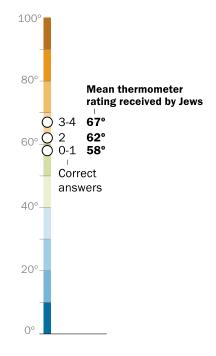
PEW RESEARCH CENTER

negative feelings toward Jews. On a "<u>feeling thermometer</u>" designed to gauge sentiments toward a variety of groups, nine-in-ten non-Jewish respondents who underestimate the Holocaust's death toll express *neutral* or *warm* feelings toward Jews, while just one-in-ten give Jews a cold rating. Similar shares express cold feelings toward Jews among those who *overestimate* the number of Holocaust deaths (9%) and among those who say they do not know how many Jews died in the Holocaust or decline to answer the question (12%).

¹ For more information, see United States Holocaust Memorial Museum. "<u>Holocaust deniers and public misinformation</u>." Holocaust Encyclopedia.

That said, respondents who get more questions right also tend to express warmer feelings toward Jews. For example, non-Jews who correctly answer at least three of the four multiple-choice questions about the Holocaust rate Jews at a relatively warm 67 degrees on the feeling thermometer, on average. By comparison, non-Jews who correctly answer one question or less (including those who get none right) rate their feelings toward Jews at 58 degrees, on average.

More Holocaust knowledge tied to warmer feelings toward Jews



Note: Respondents who declined to rate Jews on the feeling thermometer not shown. Analysis is based on respondents who are not Jewish themselves. Source: Survey conducted Feb. 4-19, 2019, among U.S. adults. "What Americans Know About the Holocaust" PEW RESEARCH CENTER

www.pewresearch.org

These are among the key findings of a survey conducted online Feb. 4 to 19, 2019, among 10,971 respondents. The study was conducted mostly among members of Pew Research Center's American Trends Panel (a nationally representative panel of randomly selected U.S. adults recruited from landline and cellphone random-digit-dial surveys and an address-based survey), supplemented by interviews with members of the Ipsos KnowledgePanel. The margin of sampling error for the full sample is plus or minus 1.5 percentage points.

A <u>previously published report</u> on this survey explored the public's answers to 32 knowledge questions about a wide range of religious topics, including the Bible and Christianity, Judaism, Islam, Hinduism, Buddhism, Sikhism, atheism and agnosticism, and religion and public life. In addition to the 32 questions about religious topics, the survey included five factual questions to test knowledge of the Holocaust: one open-ended question and four multiple-choice questions.

The four multiple-choice questions also were included in a separate survey of approximately 1,800 U.S. teens (ages 13 to 17). Overall, the teens display lower levels of knowledge about the Holocaust than their elders do. Like the adults, however, teens fare best on the questions about when the Holocaust occurred and what ghettos were. About half or more of teens answer those questions correctly. By comparison, 38% of teens know that approximately 6 million Jews perished in the Holocaust, and just one-third know that Hitler came to power through a democratic process. See page 14 for details.

The Holocaust knowledge questions were designed to measure some basic facts about the Holocaust, including when it happened and who it involved. However, the questions were not meant to include all of the most essential facts about the Holocaust.

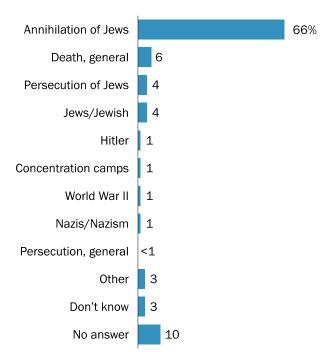
The open-ended question asked: "As far as you know, what does 'the Holocaust' refer to?" and invited respondents to write their answers in their own words. In response, two-thirds say the Holocaust refers to the attempted annihilation of the Jewish people, or words to that effect, mentioning the mass murder of Jews.

An additional 18% mention concepts that are more loosely associated with the Holocaust, including the general idea of death (6%), the persecution (but not murder) of Jews (4%), or just something about Jewish people (4%). This group also includes some respondents who reference Hitler, concentration camps, World War II, Nazis or persecution in general without mentioning Jews specifically.²

Just 3% of Americans mention something else, and an equal share say they don't know. Onein-ten decline to answer the question.

Most Americans say 'the Holocaust' refers to the annihilation of Jews

As far as you know, what does "the Holocaust" refer to?



Note: Figures may not add to 100% due to rounding. Source: Survey conducted Feb. 4-19, 2019, among U.S. adults. "What Americans Know About the Holocaust"

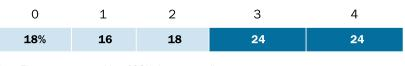
PEW RESEARCH CENTER

² Responses to this question were coded to prioritize knowledge of the mass murder of Jews during the Holocaust. For example, if a respondent said that the Holocaust refers to the attempted elimination of Jews by Hitler and his followers during World War II, that answer was coded into the "annihilation of Jews" category but not the Hitler or World War II categories. If the respondent did *not* mention Jews or the killing of Jews, the answer was coded to reflect any other aspects of the Holocaust that were mentioned (such as Nazis, Hitler or concentration camps) or the context in which the Holocaust occurred (for example, World War II). If a respondent mentioned more than one of these other aspects of the Holocaust (for example, "Hitler and the Nazis"), the first one mentioned was coded (in this example, Hitler).

Overall, the average respondent correctly answers about half (2.2) of the four multiple-choice Holocaust knowledge questions. Nearly half of Americans get at least three questions right, including one-quarter who correctly answer all four questions (24%). Roughly one-in-five respondents do not answer any

Nearly half of Americans get at least three of four questions right about the Holocaust

% who answer _____ questions correctly



Note: Figures may not add to 100% due to rounding. Source: Survey conducted Feb. 4-19, 2019, among U.S. adults. "What Americans Know About the Holocaust"

PEW RESEARCH CENTER

of the Holocaust knowledge questions correctly, mainly because they say they are "not sure" about the answers to the questions.

Jews, atheists and agnostics get more questions right about the Holocaust

Jews (3.2), atheists (3.1) and agnostics (3.1) get the most questions right about the Holocaust, answering an average of at least three of the four questions correctly. (These groups also rank among those with the highest levels of overall religious knowledge.) Mainline Protestants, Mormons, Catholics, evangelical Protestants and Americans who describe their religion as "nothing in particular" correctly answer about half of the questions, while members of the historically black Protestant tradition get one out of four right, on average.

Nearly nine-in-ten U.S. Jews (90%), agnostics (90%) and atheists (87%) know that the Holocaust happened between 1930 and 1950. Similarly, an overwhelming majority of

Atheists and agnostics most likely to know Hitler became chancellor of Germany through democratic political process

% who know ...

	The Holocaust happened between 1930 and 1950	Ghettos were parts of town where Jews were forced to live	million Jews were killed in the Holocaust	Hitler became chancellor of Germany by democratic political process	Avg. # correct out of 4
	%	%	%	%	
Total	69	63	45	43	2.2
Christian	66	59	42	39	2.1
Protestant	66	58	41	38	2.0
Evangelical	69	59	44	41	2.1
Mainline	74	68	45	46	2.3
Historically black	35	32	23	11	1.0
Catholic	67	62	43	40	2.1
Mormon	76	61	35	51	2.2
Jewish	90	86	86	57	3.2
Unaffiliated	72	69	48	52	2.4
Atheist	87	84	63	76	3.1
Agnostic	90	87	64	70	3.1
Nothing in particular	62	59	39	38	2.0
Source: Survey conducted Feb. 4-19, 2019, among U.S. adults.					

"What Americans Know About the Holocaust"

PEW RESEARCH CENTER

agnostics (87%), Jews (86%) and atheists (84%) know that ghettos were parts of a town or city where Jews were forced to live.

U.S. Jews are more likely than atheists and agnostics to know how many Jews were killed in the Holocaust. Nearly nine-in-ten Jews know that about 6 million Jews were killed in the Holocaust, compared with two-thirds of agnostics (64%) and atheists (63%) who get this question right. By contrast, more atheists and agnostics than Jews correctly answer the question about how Hitler became chancellor of Germany: Three-quarters of atheists (76%) and seven-in-ten agnostics know Hitler became chancellor through a democratic political process, compared with 57% of Jews.

Education, visiting a Holocaust museum and knowing someone who is Jewish are strongly linked with Holocaust knowledge

In addition to religious affiliation, several other factors are associated with how much Americans know about the Holocaust. For example, college graduates get an average of 2.8 out of the four multiple-choice questions right, while those whose formal education ended with high school correctly answer 1.7 questions.

Another factor linked with how much Americans know about the Holocaust is whether respondents have ever visited a Holocaust memorial or museum. U.S. adults who say they have visited a Holocaust memorial or museum (27% of all respondents) correctly answer

Educational attainment is associated with more knowledge about the Holocaust

% who know...

	happened between	Ghettos were parts of town where Jews were forced to live	million Jews were killed	Hitler became chancellor of Germany by democratic political process	Avg. # correct out of 4	
	%	%	%	%		
Total	69	63	45	43	2.2	
High school or less	55	47	33	29	1.7	
Some college	70	66	46	44	2.3	
College graduate	84	78	59	61	2.8	
Have you ever visited a Holocaust memorial or museum?						
Yes	86	82	60	62	2.9	
No	63	56	40	37	2.0	
Do you personally know someone who is Jewish?						
Yes	79	73	52	52	2.6	
No	48	43	31	26	1.5	
Source: Survey conducted Feb. 4-19, 2019, among U.S. adults.						

Source: Survey conducted Feb. 4-19, 2019, among U.S. adults "What Americans Know About the Holocaust"

PEW RESEARCH CENTER

2.9 questions right out of the four multiple-choice questions about the Holocaust. By comparison, those who have never visited a Holocaust memorial or museum answer 2.0 questions right, on average.

The survey included a question that asked respondents whether they personally know someone who is Jewish. Compared with those who say they do *not* know anyone who is Jewish, Americans who know a Jewish person answer about one additional question right, on average (2.6 vs. 1.5).

Older adults display slightly higher levels of Holocaust knowledge

There are modest differences in levels of knowledge about the Holocaust based on gender, race and ethnicity, age, and region. For example, men correctly answer 2.5 out of four multiple-choice questions, on average, while women get 1.9 right.³ And white respondents get an average of 2.5 questions right, compared with 1.2 questions among black adults and 1.7 questions among Hispanics.

In addition, Americans ages 65 and older correctly answer an average of 2.5 questions about the Holocaust, compared with 2.2 right answers among those under the age of 65. And U.S. adults who live in the West, Northeast and Midwest perform slightly better than those who live in the South.

Little difference between political parties in levels of Holocaust knowledge

% who know ...

	The Holocaust happened between 1930 and 1950	Ghettos were parts of town where Jews were forced to live	were killed in the	Hitler became chancellor of Germany by democratic political process	Avg. # correct out of 4
	%	%	%	%	
Total	69	63	45	43	2.2
Men	78	69	53	53	2.5
Women	61	58	38	35	1.9
Ages 18-29	59	65	44	47	2.2
30-49	66	61	41	43	2.1
50-64	71	59	44	39	2.1
65+	81	69	54	46	2.5
White	78	70	51	51	2.5
Black	39	39	27	18	1.2
Hispanic	53	52	33	33	1.7
Northeast	71	65	48	43	2.3
Midwest	72	66	45	47	2.3
South	62	57	41	38	2.0
West	74	68	48	49	2.4
Rep./lean Rep.	74	64	46	44	2.3
Dem./lean Dem.	67	64	45	45	2.2

Note: Whites and blacks are not Hispanic; Hispanics are of any race. Source: Survey conducted Feb. 4-19, 2019, among U.S. adults. "What Americans Know About the Holocaust"

PEW RESEARCH CENTER

Politically, Republicans and those who lean toward the Republican Party (2.3) correctly answer about as many Holocaust knowledge questions as Democrats and Democratic leaners do (2.2).

³ Men get more questions right, even after controlling for religious affiliation, education level, race and ethnicity, age, region, and marital status. One possible reason that men correctly answer more religious knowledge questions than women do is that <u>men tend to be more likely</u> to guess, even when they are unsure about the correct answer to knowledge questions.

U.S. teens' levels of Holocaust knowledge similar to those of adults without post-secondary education

The four multiple-choice questions about the Holocaust also were included in a recent Pew Research Center survey of U.S. teens ages 13 to <u>17</u>.

Like adults, more teens know when the Holocaust occurred (57%) and what Nazicreated ghettos were (53%) than know how many Jews were killed during the Holocaust (38%) or how Hitler became chancellor of Germany (33%).

On average, teens correctly answer slightly fewer questions than U.S. adults do (1.8 vs. 2.2, on average). This may reflect disparities in education. Among adults, those with a college degree correctly answer about one question more than those with a high school degree or less. Of course, teens between the ages of 13 and 17 have not yet had a chance to pursue postsecondary education. Overall, U.S. teens correctly answer about the same number of questions (1.8, on average) as adults whose formal education ended with high school (1.7).

However, one difference between teens and adults is the relationship between gender and Holocaust knowledge. While adult men answer slightly more questions right than women, teen boys and girls correctly answer a similar

Most U.S. teens and adults know when the Holocaust happened, fewer know how Hitler came to power

% who answer each question correctly (correct answers indicated in bold)

	U.S. adults U.S. teens	
	%	%
When did the Holocaust happen? Between 1890 and 1910, 1910 and 1930, 1930 and 1950 , 1950 and 1970	69	57
What were Nazi-created ghettos? Places where Jews were killed in gas chambers, factories where Nazis forced their political opponents to work, parts of a city/town where Jews were forced to live , housing developments for poor Nazis	63	53
In total, about how many Jews were killed in the Holocaust? Less than 1 million, approximately 3 million, approximately 6 million , more than 12 million	45	38
Which best describes how Adolf Hitler became chancellor of Germany? Violently overthrowing the German government, hereditary succession, agreements with neighboring countries, a democratic political process	43	33
Average number of questions answered correctly out of 4	2.2	1.8

Note: Correct answers are shown in **bold**. Respondents had the option to click "not sure" on all questions. See topline for full question wording and order.

Source: Surveys conducted Feb. 4-19, 2019, among U.S. adults and March 29-April 14, 2019, among U.S. teens ages 13-17. "What Americans Know About the Holocaust"

PEW RESEARCH CENTER

number of questions about the Holocaust (1.8 each, on average).

Sidebar: Previous Holocaust knowledge surveys

The 2019 Pew Research Center survey is not the first research conducted to assess how much American adults know about the Holocaust. In 1993, the American Jewish Committee (AJC) published the results of a study regarding what U.S. adults and students in the 10th, 11th and 12th grades knew about the Holocaust.⁴ And in 2018, the <u>Holocaust Knowledge and Awareness Study</u>, conducted by the Conference on Jewish Material Claims Against Germany, asked American adults many of the same questions that were discussed in the 1993 report.

There are several important differences between Pew Research Center's 2019 Holocaust knowledge questions and the other two surveys that make it so that they are not directly comparable (and thus unable to gauge whether levels of knowledge about the Holocaust have changed over time).

Even though some of the questions asked on the new survey are similar to those asked on previous surveys, these questions were not always asked in the exact same way. For example, all three surveys included a question asking approximately how many Jews were killed during the Holocaust. While the question wording was similar, Pew Research Center's question included five response options listed from smallest to largest: "Less than 1 million," "approximately 3 million," "approximately 6 million," "more than 12 million" or "not sure." The AJC study and the Holocaust Knowledge and Awareness Study each included six response options listed from largest to smallest: "20 million," "6 million," "2 million," "1 million," "100,000" and "25,000." (The AJC study included a "don't know" option, while the Knowledge and Awareness Study included "other" and "not sure" options.) And while all three studies included an open-ended question asking respondents to describe in their own words what "the Holocaust" refers to, the responses were not necessarily coded using the same criteria.

The respondents also took the surveys in different ways. The 2019 Pew Research Center survey was administered online on the American Trends

1993 American Jewish Committee study

% of U.S. adults who say ...

	%
Holocaust refers to the	
extermination of Jews	54
	25

About 6 million Jews were killed 35

Source: 1993 American Jewish Committee report, "What Do Americans Know About the Holocaust." "What Americans Know About the Holocaust"

PEW RESEARCH CENTER

2018 Holocaust Knowledge and Awareness Study

% of U.S. adults who say ...

	%
Holocaust refers to the extermination of Jews	62
About 6 million Jews were killed	49
Hitler came to power by democratic political process	39
Source: 2018 Holocaust Knowledge an Awareness Study. "What Americans Know About the	nd

Holocaust"

PEW RESEARCH CENTER

Panel, a nationally representative panel of randomly selected U.S. adults. By contrast, the survey discussed in the 1993 AJC report was administered by interviewers in respondents' homes. The 2018 Holocaust Knowledge and Awareness Study was administered mostly by interviewers over the phone, but also included some interviews administered online. Sometimes when the same question is asked in different modes, such as over the phone and online, there is a difference in results that is attributable to what survey methodologists call a <u>mode effect</u>. In other words, the presence of a live interviewer may encourage people to answer questions differently than they would if no one was observing their (self-recorded) responses.

⁴ Golub, Jennifer, and Renae Cohen. 1993. "What Do Americans Know About the Holocaust?" American Jewish Committee.

Methodology

This report is based mainly on a survey conducted on Pew Research Center's American Trends Panel (ATP). The survey also included supplemental interviews with members of the Ipsos KnowledgePanel who identified as Jewish, Mormon or Hispanic Protestant.

The ATP and KnowledgePanel are national probability-based online panels of U.S. adults. Panelists participate via self-administered web surveys. On both the ATP and KnowledgePanel, panelists who do not have internet access are provided with an internet connection and device that can be used to take surveys. Interviews are conducted in both English and Spanish. The ATP is managed by Ipsos.

The survey was conducted Feb. 4 to 19, 2019. A total of 10,971 panelists responded out of 14,415 who were sampled, for a response rate of 76%. This included 10,429 from the ATP and 542 respondents sampled from KnowledgePanel. The cumulative response rate accounting for nonresponse to the recruitment surveys and attrition is 3.2%. The margin of sampling error for the full

American Trends Panel recruitment surveys

Recruitment Dates	Mode	Invited	Joined	Active panelists remaining
Jan. 23 to March 16, 2014	Landline/ cell RDD	9,809	5,338	2,510
Aug. 27 to Oct. 4, 2015	Landline/ cell RDD	6,004	2,976	1,470
April 25 to June 4, 2017	Landline/ cell RDD	3,905	1,628	806
Aug. 8, 2018 to Oct. 31, 2018	ABS/web	9,396	8,778	8,726
	Total	29,114	18,720	13,512

Note: Approximately once per year, panelists who have not participated in multiple consecutive waves or who did not complete an annual profiling survey are removed from the panel. Panelists also become inactive if they ask to be removed from the panel.

PEW RESEARCH CENTER

sample of 10,971 respondents is plus or minus 1.5 percentage points.

The ATP was created in 2014, with the first cohort of panelists invited to join the panel at the end of a large, national, landline and cellphone random-digit-dial survey that was conducted in both English and Spanish. Two additional recruitments were conducted using the same method in 2015 and 2017, respectively. Across these three surveys, a total of 19,718 adults were invited to join the ATP, of which 9,942 agreed to participate.

In August 2018, the ATP switched from telephone to address-based recruitment. Invitations were sent to a random, address-based sample (ABS) of households selected from the U.S. Postal Service's Delivery Sequence File. In each household, the adult with the next birthday was asked to go online to complete a survey, at the end of which they were invited to join the panel. For a

random half-sample of invitations, households without internet access were instructed to return a postcard. These households were contacted by telephone and sent a tablet if they agreed to participate. A total of 9,396 were invited to join the panel, and 8,778 agreed to join the panel and completed an initial profile survey. Of the 18,720 individuals who have ever joined the ATP, 13,512

remained active panelists and continued to receive survey invitations at the time this survey was conducted.

The U.S. Postal Service's Delivery Sequence File has been estimated to cover as much as 98% of the population, although some studies suggest that the coverage could be in the low 90% range.⁵

KnowledgePanel has used a combination of random-digit dialing (RDD) and address-based sampling (ABS) methodologies to recruit panel members (in 2009, KnowledgePanel switched its sampling methodology for recruiting members from RDD to ABS).

KnowledgePanel continually recruits new panel members throughout the year to offset attrition (that is, people who leave the panel).

Weighting

The data was weighted in a multistep process that begins with a base weight incorporating the respondents' original survey selection probability and the fact that in 2014 and 2017 some respondents were subsampled for invitation to the panel. The next step in the weighting uses an iterative technique that aligns the sample to population benchmarks on the dimensions listed in the accompanying table. For this wave, religious affiliation

was added as a weighting dimension in order to account for the oversampling of various religious groups.

Weighting dimensions

Variable	Benchmark source			
Gender	2017 American			
Age	Community Survey			
Education	·			
Race/Hispanic origin				
Hispanic nativity				
Home internet access				
Region x	2018 CPS March			
Metropolitan status	Supplement			
Volunteerism	2015 CPS Volunteer Supplement			
Voter registration	2016 CPS Voting and Registration Supplement			
Party affiliation	Average of the three most recent Pew Research Center telephone surveys			
Religious affiliation	Average of ATP Waves 40, 41 and 42			

Note: Estimates from the ACS are based on non-institutionalized adults. Voter registration is calculated using procedures from Hur, Achen (2013) and rescaled to include the total U.S. adult population.

PEW RESEARCH CENTER

⁵ AAPOR Task Force on Address-based Sampling. 2016. "AAPOR Report: Address-based Sampling."

18 PEW RESEARCH CENTER

Sampling errors and tests of statistical significance take into account the effect of weighting. Interviews are conducted in both English and Spanish, but the American Trends Panel's Hispanic sample is predominantly U.S. born and English speaking.

In addition to sampling error, one should bear in mind that question wording and practical difficulties in conducting surveys can introduce error or bias into the findings of opinion polls.

The following table shows the unweighted sample sizes and the error attributable to sampling that would be expected at the 95% level of confidence for different groups in the survey:

Group	Unweighted sample size	Plus or minus
Total sample	10,971	1.5 percentage points
a		
Christian	6,914	1.8 percentage points
Protestant	4,482	2.2 percentage points
Evangelical	2,320	3.0 percentage points
Mainline	1,639	3.8 percentage points
Historically black	523	6.5 percentage points
Catholic	1,835	3.6 percentage points
Mormon	432	9.8 percentage points
Jewish	429	8.6 percentage points
Unaffiliated	3,170	2.6 percentage points
Atheist	656	5.7 percentage points
Agnostic	752	5.5 percentage points
Nothing in particular	1,762	3.4 percentage points

19 PEW RESEARCH CENTER

Group High school or less	Unweighted sample size 1,694	Plus or minus 3.0 percentage points
Some college	3,405	2.4 percentage points
College graduate	5,854	1.8 percentage points
Men	4,931	2.2 percentage points
Women	6,031	1.9 percentage points
Ages 18-29	1,439	3.7 percentage points
30-49	3,673	2.5 percentage points
50-64	3,228	2.8 percentage points
65+	2,625	2.9 percentage points
White	7,964	1.7 percentage points
Black	974	4.7 percentage points
Hispanic	1,191	4.4 percentage points
Northeast	1,796	3.5 percentage points
Midwest	2,448	3.0 percentage points
South	4,007	2.4 percentage points
West	2,720	3.0 percentage points
Republican/lean Rep.	4,547	2.2 percentage points
Democrat/lean Dem.	6,126	2.0 percentage points

Sample sizes and sampling errors for other subgroups are available upon request.

Details about the methods used in the survey of U.S. teens are available <u>here</u>.

© Pew Research Center, 2020