A Gender Reversal On Career Aspirations

Young Women Now Top Young Men in Valuing a High-Paying Career

By Eileen Patten and Kim Parker

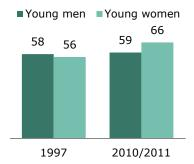
In a reversal of traditional gender roles, young women now surpass young men in the importance they place on having a high-paying career or profession, according to survey findings from the Pew Research Center. Two-thirds (66%) of young women ages 18 to 34 rate career high on their list of life priorities, compared with 59% of young men. In 1997, 56% of young women and 58% of young men felt the same way.

The past 15 years have also seen an increase in the share of middle-aged and older women who say being successful in a high-paying career or profession is "one of the most important things" or "very important" in their lives. Today about the same share of women (42%) and men (43%) ages 35 to 64 say this. In 1997, more middle-aged and older men than women felt this way (41% vs. 26%).

The survey question about career success is part of a battery that asks respondents to weigh the importance of key aspects of life. For men and women of all ages, being a good parent and having a successful marriage continue to rank significantly higher on their

Career Importance, by Gender

% of 18-34-year-olds saying being successful in a high-paying career or profession is "one of the most important things" or "very important" in their lives



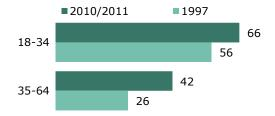
Note: "Somewhat important," "Not important" and "Don't know/refused" responses not shown. Based on adults ages 18-34. In 1997, n=188 for women and n=195 for men. In 2010/2011, n=610 for women and n=703 for men.

Source: 2010/2011 data combines two Pew Research Center surveys from Dec. 6-19, 2011, and Jan. 14-27, 2010. 1997 data from Washington Post/Kaiser/Harvard Univ. survey, Aug. 14-Sep. 7, 1997.

PEW RESEARCH CENTER

Women and Career Importance, by Age

% of women saying career success is "one of the most important things" or "very important" in their lives



Note: "Somewhat important," "Not important" and "Don't know/refused" responses not shown. Based on women ages 18-64; in 1997, n=534 and in 2010/2011, n=1,181.

Source: 2010/2011 data combines two Pew Research Center surveys from Dec. 6-19, 2011, and Jan. 14-27, 2010. 1997 data from Washington Post/Kaiser/Harvard Univ. survey, Aug. 14-Sep. 7, 1997.

PEW RESEARCH CENTER

¹ Current numbers are based on combined responses from two Pew Research Center surveys, one conducted Jan. 14-27, 2010 and one conducted Dec. 6-19, 2011. Data were compared and results were similar. They were combined in order to increase sample size and reliability.

list of priorities than being successful in a highpaying job or career. Thus, the increased importance women are now placing on their careers has not come at the expense of the importance they place on marriage and family.

Background: Women, Work and Education

Over the course of the past four decades, women have been making significant gains in their labor force participation and educational attainment.

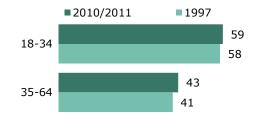
In 2010, women made up almost half of the labor force (46.7%). In 1997, women made up 46.2% of the labor force, and back in 1970 women made up only 38.1% of the labor force.²

There was some speculation that women's share of employment could surpass men's during the 2007-2009 Great Recession—often referred to as the "Mancession" because of disproportionate job losses in male-dominated fields such as construction and manufacturing. However, women have fared worse than men in the recovery that began in mid-2009.³

On the education front, women have made substantial strides in recent decades and now surpass men in both college enrollment and completion. Some 44% of women ages 18 to 24 were enrolled in college or graduate programs as of October 2010, compared with just 38% of men in the same age group.⁴ In addition, 36%

Men and Career Importance, by Age

% of men saying career success is "one of the most important things" or "very important" in their lives



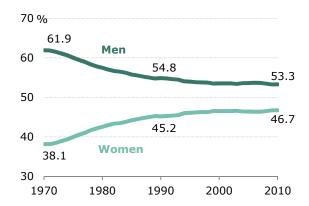
Note: "Somewhat important," "Not important" and "Don't know/refused" responses not shown. Based on men ages 18-64; in 1997, n=512 and in 2010/2011, n=1,308.

Source: 2010/2011 data combines two Pew Research Center surveys from Dec. 6-19, 2011, and Jan. 14-27, 2010. 1997 data from Washington Post/Kaiser/Harvard Univ. survey, Aug. 14-Sep. 7, 1997.

PEW RESEARCH CENTER

Women and Men Approach Parity in Labor Force

Share of labor force that is men, women, 1970-2010



Note: Annual averages based on civilian noninstitutional population age 16 and older. For changes to the Current Population Survey (CPS) over time, see www.bls.gov/cps/eetech_methods.pdf.

Source: U.S. Bureau of Labor Statistics, "Women in the Labor Force: A Databook," Table 2, Dec. 2011

PEW RESEARCH CENTER

² See U.S. Bureau of Labor Statistics, "<u>Women in the Labor Force: A Databook</u>," Report 1034, Dec. 2011.

³ See Rakesh Kochhar, "The Demographics of the Job Recovery," Pew Hispanic Center, March 21, 2012.

⁴ See the U.S. Census Bureau, Current Population Survey, <u>published tables</u>.

of women ages 25 to 29 had a bachelor's degree, compared with only 28% of men in the same age group—a record-high divergence. Women first surpassed men in these realms in the early 1990s, and the gap has been growing wider ever since.⁵

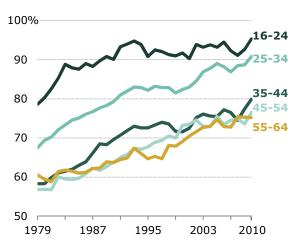
In spite of their educational advantage and increased presence in the workplace, women continue to lag behind men in terms of earning power. In 2010, women who were full-time or salaried workers had median weekly earnings of \$669, compared with \$824 for their male

counterparts. Still, women have made big strides in attaining equal pay. In 1979, when data of this sort began being collected, women earned on average 62% of what men earned. After steadily rising for the past two and a half decades, the growth in the women's-to-men's earnings ratio settled around 2004 and has remained in the 80-81% range since then.⁶

Today's wage gap is smaller among young workers than among their older counterparts. Among all workers ages 16 to 34, women's earnings are more than 90% of men's; this ratio drops for women ages 35 to 64, who earn 80% or less of what men earn across the board. While this could signal a changing workplace, women have tended to fall behind men as their careers progress, so it remains to be seen whether this is an age or generational phenomenon.⁷

The Earning Curve

Women's earnings as a percent of men's, 1979-2010



Note: Annual average median weekly earnings of full-time and salaried workers in 2010 dollars. For changes to the Current Population Survey (CPS) over time, see www.bls.gov/cps/eetech_methods.pdf.

Source: U.S. Bureau of Labor Statistics, "Highlights of Women's Earnings in 2010," Table 12, July 2011

PEW RESEARCH CENTER

As all of these long-term trend lines attest, there have been significant changes over the decades in the experiences of women and men in the labor force. Attitudes have changed as well. A 1978 Gallup survey asked respondents to rate how much they agree with the following

⁵ See Pew Research Center Social & Demographic Trends project, "<u>Women See Value and Benefits of College; Men Lag on Both Fronts, Survey Finds</u>," Aug. 17, 2011.

⁶ See U.S. Bureau of Labor Statistics, "<u>Highlights of Women's Earnings in 2010</u>," Report 1031, July 2011.

⁷ There are several explanations for women's lower earnings. One contributing factor is that professional women are not as well represented in higher paying job groups, such as computer and engineering fields, and are overrepresented in lower paying job groups, such as education and health care (See U.S. Bureau of Labor Statistics, "Highlights of Women's Earnings in 2010," Report 1031, July 2011). Also among the reasons is that women who have children earn less than men of a similar age and less than their childless counterparts (See Bryce Covert, "One Mancession Later, Are Women Really Victors in the New Economy?" *The Nation*, Feb. 27, 2012).

statement: "Commitment to a meaningful career is very important to me." Back then, 67% of young men ages 18 to 34 agreed strongly, while only 53% of young women said the same.⁸ The latest Pew Research survey question, while worded somewhat differently, shows young women valuing career success more than young men.

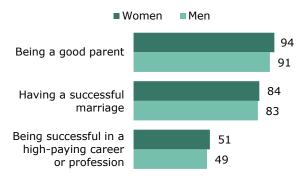
Family Still Trumps Career

Though women are increasingly focused on college and career, the share who place marriage and parenthood high on the list of priorities is undiminished. For both men and women, being a good parent and having a successful marriage remain much more important than career success.

The shares of working-age women and men who say having a successful marriage is "one of the most important things" or a "very important" thing in their lives exceed 80% now, just as they did in 1997. And the shares who place a high priority on being a good parent exceed 90% in both years. In comparison, only about half of women or men place the same level of importance on professional success.

Marriage and Parenthood Highly Valued for Men and Women

% saying ... is "one of the most important things" or "very important" in their lives



Note: "Somewhat important," "Not important" and "Don't know/refused" responses not shown. Based on 18- to 64-year-old women (n=1,181) and men (n=1,308).

Source: 2010/2011 data combines two Pew Research Center surveys from Dec. 6-19, 2011, and Jan. 14-27, 2010.

PEW RESEARCH CENTER

However, when the analysis is limited to the share saying marriage and parenting are "one of the most important things," some changes emerge over time. At the same time that young women are focusing more than young men on their career, they also are placing a higher value than young men on both marriage and parenthood.

The share of women ages 18 to 34 who say that having a successful marriage is one of the most important things in their lives has risen nine percentage points since 1997, from 28% to 37%.

⁸ Based on a survey conducted through in-person interviews by the Gallup Organization, April 14-17, 1978, N=1,523. Question wording: "Now I would like to read you thirteen statements. Would you tell me after each whether you strongly agree, moderately agree, are uncertain, moderately disagree, or strongly disagree? ... Commitment to a meaningful career is very important to me."

On the other hand, the share of young men ages 18 to 34 who say that having a successful marriage is one of the most important things has dropped from 35% in 1997 to 29% now. Today a significantly smaller share of young men (29%) than young women (37%) list marriage as one of their highest priorities; this represents a change from 1997, when men and women were statistically equal on this measure.

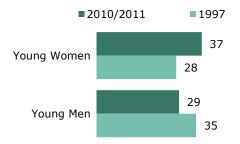
Among middle-aged and older women, the share placing the highest priority on marriage has risen only marginally during this time (32% to 37%). The share of middle-aged and older men who now say that a successful marriage is one of the most important things in their life has increased nine percentage points since 1997 and is nearly equal (36%) to the share of middle-aged and older women who say this today.

Parenting ranks even higher on the list of priorities for both women and men. The share of young women who rate parenting as a top priority has increased dramatically in recent years: up 17 percentage points. Today, nearly six-in-ten (59%) women ages 18 to 34 say being a good parent is one of the most important things in their life. The share of young men who feel this way is 47% now, up from 39% in 1997.

Both middle-aged and older women and men are significantly more likely to place parenting at the top of their priorities today than in 1997. More than half (56%) of women and nearly half (49%) of men ages 35 to 64 say being a

Importance of Marriage Among Young Women and Men

% of ... saying having a successful marriage is "one of the most important things" in their lives



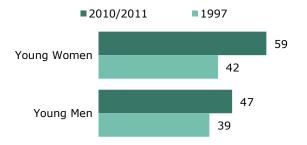
Note: "Very important," "Somewhat important," "Not important" and "Don't know/refused" responses not shown. Based on 18- to 34-year-olds. In 1997, n=188 for women and n=195 for men; in 2010/2011, n=802 for women and n=935 for men.

Source: 2010/2011 data combines two Pew Research Center surveys from Dec. 6-19, 2011, and Jan. 14-27, 2010. 1997 data comes from Washington Post/Kaiser/Harvard Univ., Aug. 14-Sep. 7, 1997.

PEW RESEARCH CENTER

Importance of Parenting Among Young Women and Men

% of ... saying being a good parent is "one of the most important things" in their lives



Note: "Very important," "Somewhat important," "Not important" and "Don't know/refused" responses not shown. Based on 18- to 34-year-olds. In 1997, n=188 women and n=195 men; in 2010/2011, n=802 women and n=935 men.

Source: 2010/2011 data combines two Pew Research Center surveys from Dec. 6-19, 2011, and Jan. 14-27, 2010. 1997 data comes from Washington Post/Kaiser/Harvard Univ., Aug. 14-Sep. 7, 1997.

PEW RESEARCH CENTER

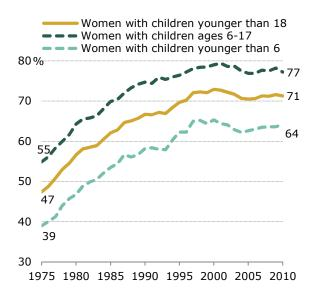
good parent is one of the most important things, with increases of 13 and 11 percentage points, respectively.

The increased value placed on marriage and family does not necessarily reflect the broader societal trends in these areas. Young adults today are marrying at lower rates and later ages than ever before—only a third (33%) of 18- to 34-year-old women are now married, compared with nearly three quarters (73%) of women this age in 1960. The median age for first marriage is now 27 for women, up from 20 in 1960.9 And the median age for first-time mothers is now 24, up from 22 in 1960.10 So while marriage and family still remain among women's top priorities, many are delaying these milestones when compared with earlier generations.

But women in today's workforce who do marry and have children are not necessarily leaving their careers to do so. Today's woman often balances her career with her husband and children. Fully 48% of married couples in 2010 consisted of two breadwinners. The share of dual-employed couples was slightly higher in 1997 (53%). Back in 1975, however, the share of families with both a husband and wife in the labor force was only 34%. The share of the

Labor Force Participation Rate of Mothers, 1975-2010

% of ... in the labor force



Note: Children include biological children, as well as stepchildren and adopted children. Data from 1994 on are not directly comparable with data for 1993 and earlier because of the introduction of a major redesign of the Current Population Survey.

Source: U.S. Bureau of Labor Statistics, "Women in the Labor Force: A Databook," Table 7, Dec. 2011

PEW RESEARCH CENTER

Today more than seven-in-ten mothers with children at home are in the labor force. The labor force participation rate of mothers with children younger than 18 has risen from 47% in 1975

⁹ Data based on Pew Research Center analysis of the 2010 American Community Survey and D'Vera Cohn et al., "Barely Half of U.S. Adults Are Married — A Record Low," Pew Research Center Social & Demographic Trends project, Dec. 14, 2011.

¹⁰ See Wendy Wang and Paul Taylor, "<u>For Millennials, Parenthood Trumps Marriage</u>," Pew Research Center Social & Demographic Trends project, March 9, 2011.

¹¹ See "Employment Characteristics of Families, 2010," Bureau of Labor Statistics News Release, March 24, 2011.

¹² See "Employment Characteristics of Families, 1997," Bureau of Labor Statistics News Release, May 21, 1998.

¹³ See Stella Potter Cromartie, "Labor Force Status of Families: A Visual Essay," Monthly Labor Review, July/Aug. 2007.

to 71% in 2010, a 24-percentage-point increase. For mothers with children younger than six the share in the labor force is slightly lower (64%) than for mothers whose children are ages six to 17 (77%).¹⁴

Generally, the public is supportive of more active roles for women in the workplace. A September 2011 Pew Research poll found that 73% of Americans feel that the trend toward more women in the workforce has been a change for the better in our society. ¹⁵ Furthermore, an October 2010 Pew Research poll found that a majority (62%) of the general public feels that a marriage where the husband and wife share the responsibilities of work and children is more satisfying than a more traditional marriage with a male breadwinner. However, the public remains conflicted about the impact these changes have had on young children. When asked whether the trend toward more mothers of young children working outside the home is a good thing or a bad thing for society, only 21% of Americans said it is a good thing. Some 37% said this is a bad thing for society, and roughly the same share (38%) said it hasn't made a difference. ¹⁶

¹⁴ See "Employment Characteristics of Families, 2010," Bureau of Labor Statistics News Release, March 24, 2011.

¹⁵ See "The Generation Gap and the 2012 Election," Pew Research Center for the People & the Press, Nov. 3, 2011.

¹⁶ See "<u>The Decline of Marriage and Rise of New Families</u>," Pew Research Center Social & Demographic Trends project, Nov. 18, 2010.

PEW SOCIAL & DEMOGRAPHIC TRENDS DECEMBER 6-19, 2011/JANUARY 14-27, 2010 COMBINED TOTAL N=4,068

NOTE: ALL NUMBERS ARE PERCENTAGES. THE PERCENTAGES GREATER THAN ZERO BUT LESS THAN 0.5 % ARE REPLACED BY AN ASTERISK (*). COLUMNS/ROWS MAY NOT TOTAL 100% DUE TO ROUNDING.

ASK ALL:17

Here are some goals that people value in their lives. Some people say these things are very important to them. Others say they are not so important. Please tell me how important each is to you personally. First [INSERT FIRST ITEM (ITEM e. SHOULD NOT COME FIRST); RANDOMIZE], is that one of the most important things in your life, very important but not the most, somewhat important, or not important? How about [INSERT NEXT ITEM]? [REPEAT AS NECESSARY "is that one of the most important things in your life, very important but not the most, somewhat important, or not important?"]

a. Being successful in a high-paying career or profession 18

WOMEN MEN Washington Post /Ka Total 18-34 35-64 18-34 35-64 Aug 196 9 18 7 11 9 One of the most important things 9 39 48 35 47 34 Very important but not the most 32 32 26 34 31 37 Somewhat important 20 1 * 1 * * Don't know/Refused (VOL.) * 1 * 1 * * Don't know/Refused (VOL.) * ** 1 (n=610) (n=571) (n=703) (n=605) * ** 1 * 1 * * * ** 1 * * * * * * ** 1 * 1 * * * * * * * * * * * * * *	
Total 18-34 35-64 18-34 35-64 18 35 34 35 47 34 Very important but not the most 32 32 26 34 31 37 Somewhat important 39 19 8 24 10 20 Not important 20 Not importan	
9 18 7 11 9 One of the most important things 9 39 48 35 47 34 Very important but not the most 32 32 26 34 31 37 Somewhat important 20 1 * 1 * 1 * * * Don't know/Refused (VOL.) * b. Having a successful marriage WOMEN MEN Total 18-34 35-64 18-34 35-64 36 37 37 29 36 One of the most important things 31 48 49 46 53 47 Very important but not the most 55 8 9 8 9 8 Somewhat important things 59 One of the most important things 48 49 46 53 47 Very important but not the most 55 8 9 8 9 8 Not important 7 7 5 7 8 8 8 Not important 7 1 * 1 1 1 1 Don't know/Refused (VOL.) 1 (n=802) (n=789) (n=935) (n=826) C. Being a good parent Women MEN Washington Post/Ka	<u>7</u>
39	
32	
19	
1	
Color Colo	
b. Having a successful marriage WOMEN MEN Washington Post/Ka Total 18-34 35-64 18-34 35-64 36 37 37 29 36 One of the most important things 48 49 46 53 47 Very important but not the most 55 8 9 8 9 8 Somewhat important 7 5 7 8 8 8 Not important 1 * 1 1 1 1 Don't know/Refused (VOL.) c. Being a good parent WOMEN MEN Washington Post/Ka Washington Post/Ka Washington Post/Ka	
Women	
Women	
Total 18-34 35-64 18-34 35-64 Aug 199 36 37 37 29 36 One of the most important things 31 48 49 46 53 47 Very important but not the most 55 8 9 8 9 8 Somewhat important 7 7 5 7 8 8 Not important 7 1 * 1 1 1 Don't know/Refused (VOL.) 1 (n=802) (n=789) (n=935) (n=826) Washington Post/Ka	
Total 18-34 35-64 18-34 35-64 Aug 199 36 37 37 29 36 One of the most important things 31 48 49 46 53 47 Very important but not the most 55 8 9 8 9 8 Somewhat important 7 7 5 7 8 8 Not important 7 1 * 1 1 1 Don't know/Refused (VOL.) 1 (n=802) (n=789) (n=935) (n=826) Washington Post/Ka	iser/Harvard
36	
48 49 46 53 47 Very important but not the most 55 8 9 8 9 8 Somewhat important 7 7 5 7 8 8 Not important 7 1 * 1 1 1 Don't know/Refused (VOL.) 1 (n=802) (n=789) (n=935) (n=826) C. Being a good parent WOMEN Washington Post/Ka	
8 9 8 Somewhat important 7 7 5 7 8 8 Not important 7 1 * 1 1 1 Don't know/Refused (VOL.) 1 (n=802) (n=789) (n=935) (n=826) c. Being a good parent Women Washington Post/Ka	
7 5 7 8 8 Not important 7 1 * 1 1 1 1 Don't know/Refused (VOL.) 1 (n=802) (n=789) (n=935) (n=826) c. Being a good parent WOMEN MEN Washington Post/Ka	
(n=802) (n=789) (n=935) (n=826) c. Being a good parent WOMEN MEN Washington Post/Ka	
c. Being a good parent WOMEN MEN Washington Post/Ka	
WOMEN MEN Washington Post/Ka	
WOMEN MEN Washington Post/Ka	
	iser/Harvard
53 59 56 47 49 One of the most important things 41	
40 36 37 43 43 Very important but not the most 54	
2 1 2 3 2 Somewhat important 2	
3 3 4 5 3 Not important 2	
2 1 1 1 3 Don't know/Refused (VOL.) 1	
(n=802) $(n=789)$ $(n=935)$ $(n=826)$	

¹⁷ Current numbers are based on combined responses from two Pew Research Center surveys, one conducted Jan. 14-27, 2010 and one conducted Dec. 6-19, 2011. Data were compared and results were similar. They were combined in order to increase sample size and reliability.

 $^{^{18}}$ This item was only asked of Form 1 in the Dec. 2011 survey.