FOR RELEASE September 12, 2014

# Wide Partisan Differences Over the Issues That Matter in 2014

GOP Continues to Hold Engagement Advantage

## FOR FURTHER INFORMATION ON THIS REPORT:

Carroll Doherty, Director of Political Research Jocelyn Kiley, Associate Director Rachel Weisel, Communications Associate

202.419.4372

www.pewresearch.org

# Wide Partisan Differences over the Issues that Matter in 2014

## GOP Continues to Hold Engagement Advantage

Heading into the final weeks before the midterm elections, Republican and Democratic voters are split not only over their candidate preferences, but also about the importance of key issues in the election.

Foreign policy, the budget deficit and immigration are among the most dominant issues for those planning to vote for Republican candidates; each is named by 70% or more as "very important" to their vote in the fall. But only about half of those who plan to vote Democratic say each of these issues are very important to their vote decisions.

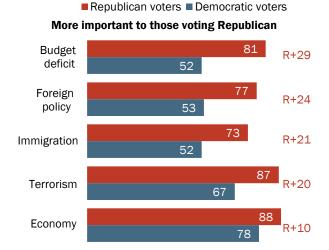
In contrast, both the environment and economic inequality rate as very important to about seven-in-ten Democratic voters—but no more than about four-in-ten Republicans.

The latest national survey by the Pew Research Center, conducted Sept. 2-9 among 2,002 adults (including 1,552 registered voters), finds that terrorism and the economy are top issues for both Republican and Democratic voters, though in both cases they rate as more important for Republicans than Democrats.

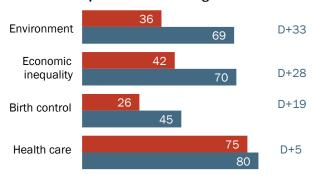
Health care also remains a key issue for voters in both parties this fall, with 77% saying it is very important to their vote. Democratic voters are more likely than Republican voters

# **Sizable Partisan Gaps over Importance of Deficit, Foreign Policy, Environment**

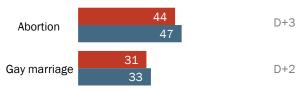
% saying each is "very important" to their vote for Congress...



#### More important to those voting Democratic



#### **About equally important to Reps and Dems**



Survey conducted September 2-9, 2014. Based on registered voters

(80% vs. 75%) to say health care will be very important to their vote in November.

Overall, opinions of the Affordable Care Act have changed little over the past year.
Currently, 44% approve of the law, while 52% disapprove.

The survey also finds that voters who support

GOP candidates continue to be more engaged
with the midterm election than those who
support Democrats. Republican voters are 15
points more likely than Democrats to say
they've given a lot of thought to the election, and 12 points
more likely to say they definitely will vote. GOP voters also
express more enthusiasm for voting in the upcoming
midterm than their Democratic counterparts.

As a result, while the so-called "generic ballot" slightly favors the Democrats (47% of voters say they plan to vote for the Democratic candidate or lean toward the Democrat, while 42% say they plan to vote for the Republican or lean Republican), the likely electorate is more favorable to Republican candidates than the overall electorate. When the generic ballot is narrowed to a subset of voters most likely to cast votes in November (1,150 likely voters), the result is more divided: 44% support the Democratic candidate, 47% support the Republican candidate.

At a comparable stage in 2010, Republicans held a 50%-43% lead among likely voters. <u>In the Pew Research Center's final pre-election survey in 2010</u>, Republicans held a 48% to 42% advantage.

#### **GOP Maintains Engagement Advantage**

% of registered voters who say they...

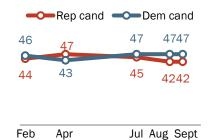
	tho	given a ught to election	the	Definitely will vote				
	2006	2010	2014	2006	2010	2014		
	%	%	%	%	%	%		
Rep voters	49	64	60	71	83	81		
Dem voters	44	41	45	69	69	69		
R-D gap	R+5	R+23	R+15	R+2	R+14	R+12		

Survey conducted September 2-9, 2014. Based on registered voters.

PEW RESEARCH CENTER

## Dems Hold Narrow Edge among Registered Voters...

% of registered voters who intend to vote for...



# **But GOP Runs Even among Likely Voters**

	Registered voters	Likely voters
	%	%
Rep cand	42	47
Dem cand	47	44
Other/DK	<u>11</u>	<u>8</u>
	100	100
Ν	1552	1150

Survey conducted September 2-9, 2014. Likely voter estimates based on a seven-question turnout scale.

The internal dynamics of the race are similar to the 2010 campaign. The GOP performs strongest among whites, men, older voters and evangelical Protestants, while Democratic candidates garner more support from non-whites, women, younger voters and the religiously unaffiliated.

### **GOP Leads among Whites, Older Voters; Post-Grads Favor the Democrats**

Vote preference for Congress (based on likely voters)...

	Rep	Nov. 1-4, 200 Dem	06	Oct Rep	t. 27-30, 2 Dem	010	Se Rep	pt. 2-9, 20 Dem	14	2014
	cand	cand	Adv	cand	cand	Adv	cand	cand	Adv	N
	%	%		%	%	%	%	%	%	
All likely voters	43	47	D+4	48	42	R+6	47	44	R+3	1150
Men	45	46	D+1	53	36	R+17	52	39	R+13	586
Women	41	48	D+7	44	47	D+3	43	49	D+6	564
18-49	44	48	D+4	48	44	R+4	43	50	D+7	310
50-64	44	45	D+1	47	44	R+3	49	43	R+6	428
65+	42	48	D+6	50	38	R+12	52	39	R+13	393
White, non-Hisp.	49	42	R+7	56	36	R+20	54	38	R+16	927
Non-white	21	68	D+47	21	70	D+49	25	66	D+41	205
Post-grad	39	52	D+13	42	52	D+10	39	58	D+19	263
College grad	46	46	Even	52	39	R+13	51	41	R+10	343
Some college	43	45	D+2	49	38	R+11	48	44	R+4	301
HS or less	44	46	D+2	48	43	R+5	48	40	R+8	238
Family income										
\$75,000 or more	50	43	R+7	53	41	R+12	49	45	R+4	460
\$30,000-\$74,999	49	44	R+5	48	43	R+5	51	41	R+10	386
Less than \$30,000	32	62	D+30	39	54	D+15	35	55	D+20	192
Republican	92	4	R+88	96	2	R+94	95	2	R+93	381
Democrat	2	94	D+92	6	91	D+85	5	92	D+87	363
Independent	35	42	D+7	45	32	R+13	44	38	R+6	368
White evang. Prot.	68	24	R+44	75	16	R+59	74	18	R+56	259
White mainline Prot.	45	45	Even	55	36	R+19	51	43	R+8	219
Catholic	43	48	D+5	48	45	R+3	51	40	R+11	228
Unaffiliated	20	71	D+51	31	60	D+29	30	59	D+29	205

Survey conducted September 2-9, 2014. Likely voter estimates based on a seven-question turnout scale. Whites include only those who are not Hispanic; non-Whites include Hispanics.

There are also wide differences in vote preferences by education: Those with post-graduate degrees are currently the only educational group to favor Democratic candidates for Congress, and they do so by a 19-point margin (58% vs. 39%). And while Democrats hold a 20-point advantage among low-income voters (55% to 35% among voters with family incomes under \$30,000), the Republicans lead among middle-income voters (\$30,000-\$75,000) by 10 points (51% to 41%).

#### **Issue Priorities for Voters**

The economy continues to be the top issue for voters, as it has been over the last several election

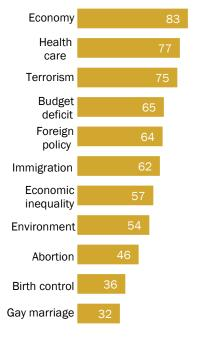
cycles. Today 83% say that the economy will be very important to their vote—in 2010, fully 90% of voters said this. Health care also remains a priority: 77% say it will be very important to their vote, which is identical to the share saying this in <u>August 2010</u>, a few months after the passage of the Affordable Care Act.

Three-quarters of voters (75%) say the issue of terrorism will be very important to their vote, little changed from about the same point in the 2010 campaign (71%). In September 2012, shortly before the presidential election, 60% of voters said terrorism would be very important. (The current survey finds that concerns over Islamic extremism have risen sharply in recent years; it was conducted before President Obama's Sept. 10 address on expanding U.S. military action against the militant group known as ISIS).

Majorities also view the budget deficit (65%), foreign policy (64%), immigration (62%) and economic inequality (57%) as very important to their vote. Two social issues — gay marriage and birth control — rank lower on the importance list; only about a third of voters say each will be very important to their vote this fall (36% birth control, 32% gay marriage).

## Economy, Health care, Terrorism Top Issues

% of registered voters saying each is "very important" to their vote for Congress



Survey conducted September 2-9, 2014. Based registered voters.

## Age, Gender Differences in Priorities

Foreign policy and immigration rate as much more important issues for older voters than younger voters. About seven-in-ten voters 65 and older (71%) view foreign policy as very important to their

vote, as do about as many of those 50 to 64 (70%). Among voters younger than 30, only about half (51%) say this.

Similarly, just 49% of voters under 30 rate immigration as a very important issue. Nearly seven-in-ten (69%) of those 65 and older and 65% of voters 50 to 64 view immigration as very important.

There also are racial and ethnic differences in views of immigration as a voting issue: 70% of Hispanic voters say immigration is very important, compared with 63% of whites and 46% of blacks.

Young voters are much more likely than older voters to consider the environment when casting their ballots: 64% of 18-29 year old voters say this will be very important to their vote, compared with only about half (51%) of voters 50 and older.

## Older Voters More Likely to Prioritize Foreign Policy, Immigration

% of registered voters saying each is "very important" to their vote for Congress

	18-29	30-49	50-64	65+	Young- old diff
	%	%	%	%	
Foreign policy	51	60	70	71	-20
Immigration	49	58	65	69	-20
Terrorism	68	70	79	82	-14
Health care	69	78	78	79	-10
Economy	75	84	85	83	-8
Federal budget deficit	62	63	66	70	-8
Abortion	50	44	44	50	0
Gay marriage	38	35	30	30	+8
Birth control	44	36	32	37	+7
Economic inequality	68	57	53	55	+13
Environment	64	55	52	48	+16

Survey conducted September 2-9, 2014. Based on registered voters.

Women are more likely than men to rate several issues as very important, particularly issues of health care and reproduction. For example, while more than half of women voters (55%) say abortion will be very important in their decision this fall, just 37% of men voters say this. And although birth control is not a dominant issue for either men or women, women are much more likely to say it is very important: 44% say this, compared with 27% of men.

More generally, health care is also more likely to be seen as important by women: 84% of women voters say health care will be very important to their vote this fall, 70% of men voters say the same.

Women also are more likely to view economic inequality as an important contributor to their vote choice: 64% say it is very important, compared with 49% of men.

# Gender Gap on Importance of Abortion, Birth Control, Inequality, Environment

% of registered voters saying each is "very important" to their vote for Congress

	Men	Women	M-W
	%	%	diff
Abortion	37	55	-18
Birth control	27	44	-17
Economic inequality	49	64	-15
Health care	70	84	-14
Environment	47	59	-12
Gay marriage	27	38	-11
Terrorism	72	78	-6
Economy	81	84	-3
Immigration	61	62	-1
Federal budget deficit	66	64	+2
Foreign policy	66	63	+3

Survey conducted September 2-9, 2014. Based on registered voters.

## ACA Remains Unpopular; More See Law's Impact on Country

Among the public overall, opinions about the 2010 health care law have changed little over the past year. Currently, 52% disapprove of the health care law while 44% approve of the measure.

More people say the law has had an impact on the country than did so a year ago. On balance, the law's effects continue to be seen as more negative than positive. Today, 45% say the law has had a mostly negative effect on the country, while 33% think its impact has been mostly positive; 18% say it has not had much of an effect. Last September, 38% said the law's impact on the country was

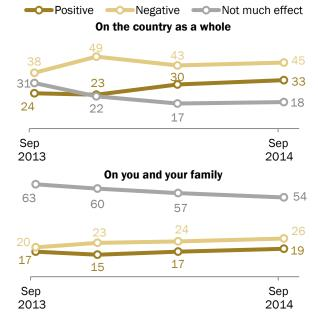
mostly negative, 24% said it was positive; 31% said it had not much of an impact.

A majority (54%) continues to say the health care law has not had much of an effect on themselves or their families, though somewhat fewer say this than did so a year ago (63%). Currently, about one-in-four (26%) see the health care law's personal effect as mostly negative, while 19% say it has been mostly positive.

The public also continues to express more negative than positive views about the law's future impact – both personally and on the country. Currently, 46% say that over the coming years the impact of the law on the country will be mostly negative, 37% anticipate a mostly positive effect and 13% do not think that the law will have much impact going forward. In terms of the law's future personal impact, 38% expect it will be mostly negative, 27% mostly positive, while a third (33%) say it will not have much of an effect.

# More Are Seeing the Health Care Law's Impact; Negatives Outweigh Positives

% saying impact of health care law \_\_\_\_ has been ...



Survey conducted Sept. 2-9, 2014. Don't know responses not shown.

More Democrats have a positive view of the health care law's impact on the country than did so a year ago. Currently, 56% say the law has had a positive effect, up 15 points from last September. The share saying the law has had a negative effect has held fairly steady (at 22%), while fewer Democrats say it has not had much of an effect.

College graduates also view the law's impact more positively. Today, about as many college graduates view the law's effect on the country as mostly positive (41%) as mostly negative (42%). A year ago, the balance of opinion among college graduates was more negative than positive (38% mostly negative, 23% mostly positive).

Among many other groups, however, there has been no

# College Grads, Democrats More Likely to See Positive Impact of Health Care Law on Country

% saying impact of ACA on the country has been...

	Mostly .	otember 20 Mostly negative	)13 Not much effect	September 2014 Mostly Mostly Not much positive negative effect			
	%	%	%	%	%	%	
Total	24	38	31	33	45	18	
18-29	30	32	30	36	37	23	
30-49	22	42	31	33	43	19	
50-64	23	41	29	33	49	14	
65+	21	35	34	29	49	15	
College grad+	23	38	34	41	42	14	
Some college	26	39	29	30	48	18	
HS or less	22	38	31	30	44	20	
Family income							
\$75,000 or more	20	42	34	37	45	16	
\$30,000-\$74,999	23	40	32	31	50	17	
Less than \$30,000	28	34	28	35	39	20	
Republican	8	59	29	12	73	13	
Democrat	41	20	31	56	22	17	
Independent	21	40	32	28	46	21	

Survey conducted Sept. 2-9, 2014.

Don't know responses not shown. Percentages read across.

#### PEW RESEARCH CENTER

improvement in opinions about the law's impact on the country. For instance, those who have only some college experience still view its effects more negatively than positively (48% mostly negative vs. 30% mostly positive) as do those with no more than a high school education (30% vs. 44%).

#### Familiar Divisions in Views of ACA

The health care law continues to draw more support from non-whites than from whites, and from more young adults than older people.

While 61% of non-Hispanic whites disapprove of the law, majorities of non-Hispanic blacks (73%) and Hispanics (60%) approve of it.

Among people under 30, more approve (55%) than disapprove (41%) of the law; among older age groups, there is more opposition than support.

Democrats continue to approve of the law by a wide margin (72%-23%), but Republicans oppose it by an even larger margin (88%-11%). These partisan differences carry over into midterm vote preferences: 90% of registered voters who support the Republican in their district disapprove of the health care law, while 73% of those who plan to vote Democratic approve of it.

# **GOP Voters Disapprove of ACA by Wider Margin than Democrats Approve of It**

	Approve %	Disapprove %	DK %
Total	44	52	4=100
Men	43	54	3=100
Women	45	50	5=100
White	34	61	5=100
Black	73	19	7=100
Hispanic	60	38	2=100
18-29	55	41	4=100
30-49	42	54	4=100
50-64	43	55	3=100
65+	36	56	8=100
College grad+	53	46	2=100
Some college	39	55	6=100
HS or less	41	54	5=100
Republican	11	88	2=100
Democrat	72	23	6=100
Independent	41	55	4=100
2014 vote among RVs			
Vote Republican	9	90	1=100
Vote Democratic	73	21	6=100

Survey conducted Sept. 2-9, 2014. Figures may not add to 100% because of rounding. Blacks and whites are non-Hispanic; Hispanics are of any race.

## **About the Survey**

The analysis in this report is based on telephone interviews conducted September 2-9, 2014 among a national sample of 2,002 adults, 18 years of age or older, living in all 50 U.S. states and the District of Columbia (801 respondents were interviewed on a landline telephone, and 1,201 were interviewed on a cell phone, including 673 who had no landline telephone). The survey was conducted by interviewers at Princeton Data Source under the direction of Princeton Survey Research Associates International. A combination of landline and cell phone random digit dial samples were used; both samples were provided by Survey Sampling International. Interviews were conducted in English and Spanish. Respondents in the landline sample were selected by randomly asking for the youngest adult male or female who is now at home. Interviews in the cell sample were conducted with the person who answered the phone, if that person was an adult 18 years of age or older. For detailed information about our survey methodology, see http://people-press.org/methodology/

The combined landline and cell phone sample are weighted using an iterative technique that matches gender, age, education, race, Hispanic origin and nativity and region to parameters from the 2012 Census Bureau's American Community Survey and population density to parameters from the Decennial Census. The sample also is weighted to match current patterns of telephone status (landline only, cell phone only, or both landline and cell phone), based on extrapolations from the 2013 National Health Interview Survey. The weighting procedure also accounts for the fact that respondents with both landline and cell phones have a greater probability of being included in the combined sample and adjusts for household size among respondents with a landline phone. Sampling errors and statistical tests of significance take into account the effect of weighting.

The following table shows the unweighted sample sizes and the error attributable to sampling that would be expected at the 95% level of confidence for different groups in the survey:

0	Unweighted	DI
Group	sample size	Plus or minus
Total sample	2,002	2.5 percentage points
Republican	540	4.9 percentage points
Democrat	637	4.5 percentage points
Independent	733	4.2 percentage points
Registered voters	1,552	2.9 percentage points
Republican RVs	463	5.3 percentage points
Democratic RVs	512	5.0 percentage points
Independent RVs	516	5.0 percentage points
House vote choice		
Support Rep candidate	701	4.3 percentage points
Support Dem candidate	702	4.3 percentage points
Likely voters	1,150	3.3 percentage points
Republican LVs	381	5.8 percentage points
Democratic LVs	363	5.9 percentage points
Independent LVs	368	5.9 percentage points

Sample sizes and sampling errors for other subgroups are available upon request.

In addition to sampling error, one should bear in mind that question wording and practical difficulties in conducting surveys can introduce error or bias into the findings of opinion polls.

© Pew Research Center, 2014

# PEW RESEARCH CENTER SEPTEMBER 2014 RELIGION & POLITICS SURVEY FINAL TOPLINE September 2-9, 2014 N=2,002

## RANDOMIZE Q.1 AND Q.2 ASK ALL:

Q.1 Do you approve or disapprove of the way Barack Obama is handling his job as President? [IF DK ENTER AS DK. IF DEPENDS PROBE ONCE WITH: Overall do you approve or disapprove of the way Barack Obama is handling his job as President? IF STILL DEPENDS ENTER AS DK]

Sep 2-9, 2014 Aug 20-24, 2014 (U) Jul 8-14, 2014 Apr 23-27, 2014 (U) Feb 27-Mar 16, 2014 Feb 14-23, 2014 Jan 15-19, 2014 (U) Dec 3-8, 2013 (U) Oct 30-Nov 6, 2013 Oct 9-13, 2013 Sep 4-8, 2013 (U) Jul 17-21, 2013 Jun 12-16, 2013 May 1-5, 2013 Mar 13-17, 2013 Feb 13-18, 2013 (U) Jan 9-13, 2013 Dec 5-9, 2012 Jun 28-Jul 9, 2012 Jun 7-17, 2012 May 9-Jun 3, 2012 Apr 4-15, 2012 Mar 7-11, 2012 Feb 8-12, 2012 Jan 11-16, 2012 Dec 7-11, 2011 Nov 9-14, 2011 Sep 22-Oct 4, 2011 Aug 17-21, 2011	Approve 42 42 44 44 44 44 43 45 41 43 45 41 43 46 49 51 47 51 52 55 50 47 46 46 50 47 44 46 46 43 43 43 44	Dis- Approve 50 50 49 50 49 48 49 53 51 49 46 43 43 46 41 40 39 43 45 42 45 41 43 48 43 46 48 49 48	VOL.) DK/Ref  8 8 6 7 7 8 8 6 6 6 8 7 7 6 8 7 7 8 11 9 9 10 8 11 8 9 7 8	May 5-8, 2011 May 2, 2011 (WP) Mar 30-Apr 3, 2011 Feb 22-Mar 1, 2011 Feb 2-7, 2011 Jan 5-9, 2011 Dec 1-5, 2010 Nov 4-7, 2010 Oct 13-18, 2010 Aug 25-Sep 6, 2010 Jul 21-Aug 5, 2010 Jun 16-20, 2010 May 6-9, 2010 Apr 21-26, 2010 Apr 8-11, 2010 Mar 10-14, 2010 Feb 3-9, 2010 Jan 6-10, 2010 Dec 9-13, 2009 Oct 28-Nov 8, 2009 Sep 30-Oct 4, 2009 Sep 10-15, 2009 Aug 20-27, 2009 Aug 11-17, 2009 Jun 10-14, 2009 Apr 14-21, 2009 Mar 31-Apr 6, 2009 Mar 9-12, 2009 Mar 9-12, 2009	Approve 50 56 47 51 49 46 45 44 46 47 47 48 48 47 47 48 49 49 51 52 55 52 51 54 61 63 61 59	39 38 45 39 42 44 43 44 45 44 41 43 42 42 43 43 39 42 40 36 36 37 37 37 37 37 37 36 26 26	(VOL.)  DK/Ref  11  6  8  10  9  10  13  12  9  12  11  9  11  11  11  11  9  12  12
Sep 22-Oct 4, 2011	43	48	9	Apr 14-21, 2009	63	26	11
	_			• •	~ =		_
Jul 20-24, 2011	44 46	48 45	8 8	Mar 9-12, 2009	59 64	26 17	15 19
Jun 15-19, 2011 May 25-30, 2011	52	39	10	Feb 4-8, 2009	04	1/	19

See past presidents' approval trends: George W. Bush, Bill Clinton

## RANDOMIZE Q.1 AND Q.2 ASK ALL:

Q.2 All in all, are you satisfied or dissatisfied with the way things are going in this country today?

	Satis-		(VOL.)		Satis-	Dis-	(VOL.)
C 2.0. 2014	<u>fied</u>	<u>satisfied</u>		Jan 7 11 2000	<u>fied</u>	<u>satisfied</u>	
Sep 2-9, 2014	25	71	4	Jan 7-11, 2009	20	73	7
Aug 20-24, 2014	24	72	4	December, 2008	13	83	4
Jul 8-14, 2014	29	68	4	Early October, 2008	11	86	3
Apr 23-27, 2014	29	65	6	Mid-September, 2008	25	69	6
Feb 12-26, 2014	28	66	6	August, 2008	21	74	5
Jan 15-19, 2014	26	69	5	July, 2008	19	74	7
Oct 30-Nov 6, 2013	21	75	3	June, 2008	19	76	5
Oct 9-13, 2013	14	81	5	Late May, 2008	18	76	6
Jul 17-21, 2013	27	67	6	March, 2008	22	72	6
May 1-5, 2013	30	65	5	Early February, 2008	24	70	6
Feb 13-18, 2013 (U)	31	64	5	Late December, 2007	27	66	7
Jan 9-13, 2013	30	66	4	October, 2007	28	66	6
Dec 17-19, 2012	25	68	7	February, 2007	30	61	9
Dec 5-9, 2012	33	62	5	Mid-January, 2007	32	61	7
Oct 18-21, 2012	32	61	8	Early January, 2007	30	63	7
Jun 28-Jul 9, 2012	31	64	5	December, 2006	28	65	7
Jun 7-17, 2012	28	68	5	Mid-November, 2006	28	64	8
May 9-Jun 3, 2012	29	64	7	Early October, 2006	30	63	7
Apr 4-15, 2012	24	69	6	July, 2006	30	65	5
Feb 8-12, 2012	28	66	6	May, 2006*	29	65	6
Jan 11-16, 2012	21	75	4	March, 2006	32	63	5
Sep 22-Oct 4, 2011	17	78	5	January, 2006	34	61	5
Aug 17-21, 2011	17	79	4	Late November, 2005	34	59	7
Jul 20-24, 2011	17	79	4	Early October, 2005	29	65	6
Jun 15-19, 2011	23	73	4	July, 2005	35	58	7
May 5-8, 2011	30	62	8	Late May, 2005*	39	57	4
May 2, 2011	32	60	8	February, 2005	38	56	6
Mar 8-14, 2011	22	73	5	January, 2005	40	54	6
Feb 2-7, 2011	26	68	5	December, 2004	39	54	7
Jan 5-9, 2011	23	71	6	Mid-October, 2004	36	58	6
Dec 1-5, 2010	21	72	7	July, 2004	38	55	7
Nov 4-7, 2010	23	69	8	May, 2004	33	61	6
Sep 23-26, 2010	30	63	7	Late February, 2004*	39	55	6
Aug 25-Sep 6, 2010	25	71	5	Early January, 2004	45	48	7
Jun 24-27, 2010	27	64	9	December, 2003	44	47	9
May 13-16, 2010	28	64	7	October, 2003	38	56	6
Apr 21-26, 2010	29	66	5	August, 2003	40	53	7
Apr 1-5, 2010	31	63	6	April 8, 2003	50	41	9
Mar 11-21, 2010	25	69	5	January, 2003	44	50	6
Mar 10-14, 2010	23	71	7	November, 2002	41	48	11
Feb 3-9, 2010	23	71	6	September, 2002	41	55	4
Jan 6-10, 2010	27	69	4	Late August, 2002	47	44	9
Oct 28-Nov 8, 2009	25	67	7	May, 2002	44	44	12
Sep 30-Oct 4, 2009	25	67	7	March, 2002	50	40	10
Sep 10-15, 2009 <sup>1</sup>	30	64	7	Late September, 2001	57	34	9
Aug 20-27, 2009	28	65	7	Early September, 2001	41	53	6
Aug 11-17, 2009	28	65	7	June, 2001	43	52	5
Jul 22-26, 2009	28	66	6	March, 2001	47	45	8
Jun 10-14, 2009	30	64	5	February, 2001	46	43	11
Apr 28-May 12, 2009	34	58	8	January, 2001	55	41	4
Apr 14-21, 2009	23	70	7	October, 2000 (RVs)	54	39	7
				September, 2000	51	41	8
1 to Contourber 10 15 2000				June, 2000	47	45	8
<sup>1</sup> In September 10-15, 2009 an asterisk, the question wa				April, 2000	48	43	9
satisfied or dissatisfied with				August, 1999	56	39	5
country today?"	•		-	January, 1999	53	41	6

#### Q.2 CONTINUED...

Q.2 CONTINUED							
	Satis-	Dis-	(VOL.)		Satis-	Dis-	(VOL.)
	<u>fied</u>	<u>satisfied</u>	DK/Ref		<u>fied</u>	<u>satisfied</u>	DK/Ref
November, 1998	46	44	10	July, 1994	24	73	3
Early September, 1998	54	42	4	March, 1994	24	71	5
Late August, 1998	55	41	4	October, 1993	22	73	5
Early August, 1998	50	44	6	September, 1993	20	75	5
February, 1998	59	37	4	May, 1993	22	71	7
January, 1998	46	50	4	January, 1993	39	50	11
September, 1997	45	49	6	January, 1992	28	68	4
August, 1997	49	46	5	November, 1991	34	61	5
January, 1997	38	58	4	Gallup: Late Feb, 1991	66	31	3
July, 1996	29	67	4	August, 1990	47	48	5
March, 1996	28	70	2	May, 1990	41	54	5
October, 1995	23	73	4	January, 1989	45	50	5
June, 1995	25	73	2	September, 1988 (RVs)	50	45	5
April, 1995	23	74	3				

#### **NO QUESTIONS 3-4**

#### **ASK ALL:**

The Congressional elections will be coming up later this year.

THOUGHT How much thought have you given to the coming November election... Quite a lot or only a little?

#### BASED ON REGISTERED VOTERS [N=1,552]:

	Quite <u>a lot</u>	(VOL.) Some	Only a <u>little</u>	(VOL.) None	(VOL.) DK/Ref
2014 Election					
Sep 2-9, 2014	51	3	42	3	1
Aug 20-24, 2014 (U)	49	3	44	3	1
2012 Election					
Oct 24-28, 2012	78	3	15	3	1
Oct 4-7, 2012	73	3	21	2	1
Sep 12-16, 2012	70	4	23	2	1
Jul 16-26, 2012	61	5	28	6	1
Jun 28-Jul 9, 2012	65	3	29	3	*
Jun 7-17, 2012	67	1	30	2 3	1
May 9-Jun 3, 2012	61	2	33		1
Apr 4-15, 2012	64	2	30	4	1
Mar 7-11, 2012	66	2	30	1	1
2010 Election					
Oct 13-18, 2010	55	4	34	5	1
Aug 25-Sep 6, 2010	50	5	42	3	1
Jul 21-Aug 5, 2010	44	5	44	6	1
2008 Election					
November, 2008	81	3 3	13	2	1
Late October, 2008	81	3	13	2	1
Mid-October, 2008	81	3 2	13	3 2	*
Early October, 2008	81		14	2	1
Late September, 2008	80	3	14	2	1
Mid-September, 2008	78	4	14	3 2	1
August, 2008	74	6	17		1
July, 2008	74	2	20	3 2	1
June, 2008	72	2	23	2	1
Late May, 2008	75	4	17	3	1
April, 2008	77	7	13	3 2 3	1
March, 2008	78	3	15	3	1
Late February, 2008	74	3	19	2	2

#### THOUGHT CONTINUED...

THOUGHT CONTINUED					
	Quite <u>a lot</u>	(VOL.) Some	Only a <u>little</u>	(VOL.) None	(VOL.) DK/Ref
2006 Election					
November, 2006	61	5	28	4	1
Late October, 2006	54	6	35	5	1
Early October, 2006	51	4	40	4	2
September, 2006	45	4	48	3	1
2004 Election					
November, 2004	82	3	12	2	1
Mid-October, 2004	76	5	15	3	1
Early October, 2004	74	4	19	2	1
September, 2004	71	3	22	3	1
August, 2004	69	2	26	2	1
July, 2004	67	2	28	2	1
June, 2004	58	3	36	2	1
May, 2004	59	6	30	4	1
Late March, 2004	60	4	31	4	1
Mid-March, 2004	65	2	31	2	*
2002 Election	03	2	31	2	
Early November, 2002	52	6	35	6	1
	45	6	45	4	1
Early October, 2002		5	45 54	4	1
Early September, 2002	36	5	54	4	1
2000 Election	70	6	10	2	
November, 2000	72	6	19	2	1 *
Late October, 2000	66	6	24	4	
Mid-October, 2000	67	9	19	4	1
Early October, 2000	60	8	27	4	1
September, 2000	59	8	29	3	1
July, 2000	46	6	45	3	*
June, 2000	46	6	43	5	*
May, 2000	48	4	42	5	1
April, 2000	45	7	41	7	*
1998 Election					
Late October, 1998	49	11	35	4	1
Early October, 1998	42	8	43	6	1
1996 Election					
November, 1996	67	8	22	3	*
October, 1996	65	7	26	1	1
Late September, 1996	61	7	29	2	1
Early September, 1996	56	3	36	4	1
July, 1996	55	3	41	1	*
June, 1996	50	5	41	3	1
1994 Election					
November, 1994	56	7	32	4	1
Late October, 1994	45	7	45	2	1
Early October, 1994	44	2	50	3	1
1992 Election					
Early October, 1992	77	5	16	1	1
September, 1992	69	3	26	1	1
August, 1992	72	4	23	1	*
June, 1992	63	6	29	1	1
1990 Election	03	O	23	-	-
Gallup: October, 1990 (GP) <sup>2</sup>	43	7	46	4	
1988 Election		,			
Gallup: November, 1988	73	8	17	2	
Gallup: October, 1988	69	9	20	2	
Gallup: September, 1988	57	18	23	2	
Gallup: August, 1988	61	10	27	2	

<sup>&</sup>lt;sup>2</sup> Gallup trends for 1990, 1982 and 1978 are based on general public.

#### THOUGHT CONTINUED...

1982 Election	Quite <u>a lot</u>	(VOL.) Some	Only a <u>little</u>	(VOL.) None/ DK/Ref
<i>Gallup</i> : October, 1982 ( <i>GP</i> ) <b>1978 Election</b>	29	22	37	12
Gallup: October, 1978 (GP) Gallup: September, 1978 (G	23 (P) 21	22 18	39 44	17 18

#### **ASK ALL:**

PRECINCT Have you ever voted in your precinct or election district?

#### **BASED ON REGISTERED VOTERS [N=1,552]:**

Sep 2-9 <u>2014</u> 91 Yes 8 No

\* Don't know/Refused (VOL.)

#### **ASK ALL:**

Q.5 Would you say you follow what's going on in government and public affairs [READ]?

	Most of	Como of	Only now	Hardly	()(01.)
	the time		Only now and then	Hardly at all	(VOL.) DK/Ref
Sep 2-9, 2014	51	25	14	9	1
Jan 23-Mar 16, 2014	48	29	14	9	*
Oct 31-Nov 3, 2012 (RVs)	69	21	7	3	*
Oct 24-28, 2012	51	27	13	9	1
Oct 4-7, 2012 (RVs)	65	23	8	4	*
Sep 12-16, 2012 (RVs)	60	26	10	4	*
Sep 22-Oct 4, 2011	47	28	15	8	1
Feb 22-Mar 14, 2011	50	29	14	6	1
Oct 27-30, 2010 (RVs)	56	29	10	5	*
Oct 13-18, 2010	49	28	12	10	1
Aug 25-Sep 6, 2010 <sup>3</sup>	52	25	13	10	1
January, 2007	53	28	11	7	1
November, 2006 (RVs)	58	26	10	6	*
Late October, 2006 (RVs)	57	30	8	5	*
December, 2005	50	28	14	8	*
December, 2004	45	35	14	5	1
November, 2004 (RVs)	61	27	9	3	*
Mid-October, 2004 (RVs)	63	26	8	3	*
June, 2004	44	34	15	7	*
August, 2003	48	33	12	6	1
November, 2002	49	27	14	9	1
August, 2002	54	30	11	5	*
March, 2001	49	27	13	10	1
Early November, 2000 (RVs)	51	32	12	5	*
September, 2000 (RVs)	51	34	10	4	1
June, 2000	38	32	19	11	*
Late September, 1999	39	32	20	9	*
August, 1999	40	35	17	8	*
November, 1998	46	27	14	13	*
Late October, 1998 (RVs)	57	29	10	4	*

In the Aug 25-Sep 6, 2010 survey, a wording experiment was conducted with one half of respondents asked the question wording shown above, and the other half was asked: "Some people seem to follow what's going on in government and public affairs most of the time, whether there's an election or not. Others aren't that interested. Would you say you follow what's going on in government and public affairs ..." No significant differences were found between questions and the combined results are shown above. All surveys prior to Sep 2010 used the longer question wording.

17 PEW RESEARCH CENTER

#### Q.5 CONTINUED...

	Most of		Only now	Hardly	(VOL.)
	the time	the time	and then	<u>at all</u>	DK/Ref
Early October, 1998 (RVs)	51	33	11	5	*
Early September, 1998	45	34	15	6	*
June, 1998	36	34	21	9	*
November, 1997	41	36	16	7	*
November, 1996 (RVs)	52	32	12	4	*
October, 1996 (RVs)	43	37	13	6	1
June, 1996	41	34	17	8	*
October, 1995	46	35	14	5	*
April, 1995	43	35	16	6	*
November, 1994	49	30	13	7	1
October, 1994	45	35	14	6	*
July, 1994	46	33	15	6	*
May, 1990	39	34	18	9	*
February, 1989	47	34	14	4	1
October, 1988 (RVs)	52	33	12	3	*
May, 1988	37	37	17	6	3
January, 1988	37	35	18	8	2
November, 1987	49	32	14	4	1
May, 1987	41	35	15	7	2
July, 1985	36	33	18	12	1

#### ASK ALL:

OFTVOTE How often would you say you vote... [READ]

#### BASED ON REGISTERED VOTERS [N=1,552]

			Part of		(VOL.)		
		Nearly	the		Never	(VOL.)	(VOL.)
	<u>Always</u>	<u>always</u>	<u>time</u>	<u>Seldom</u>	<u>vote</u>	<u>Other</u>	DK/Ref
Sep 2-9, 2014	58	27	10	4	2	*	*
Jul 8-14, 2014	58	25	10	4	2	*	*
Jan 23-Mar 16, 2014	61	24	8	5	1	*	*
Oct 31-Nov 3, 2012	62	23	7	5	2	1	*
Oct 24-28, 2012	59	24	8	5	3	1	*
Oct 4-7, 2012	67	20	6	4	1	1	0
Sep 12-16, 2012	64	22	7	4	2	1	*
Jun 7-17, 2012	64	24	6	4	1	*	*
Apr 4-15, 2012	57	29	8	4	1	*	*
Jan 4-8, 2012	60	24	8	6	1	1	*
Feb 22-Mar 14, 2011	62	24	8	4	1	*	*
Oct 27-30, 2010	58	24	11	5	2	1	*
Oct 13-18, 2010	57	27	10	4	2	1	*
Aug 25-Sep 6, 2010	59	26	9	4	1	*	*
June 16-20, 2010	52	31	11	5	1	1	1
Mar 31-Apr 6, 2009	62	23	7	5	1	1	1
November, 2008	60	23	8	5	2	2	*
Late October, 2008	57	26	8	5	3	1	*
Mid-October, 2008	57	27	7	5	3	1	*
Early October, 2008	53	27	9	6	3	1	1
Late September, 2008	55	27	9	6	2	1	*
Mid-September, 2008	54	28	10	5	2	1	*
August, 2008	55	29	9	4	2	1	*
July, 2008	53	30	10	4	1	1	1
January, 2007	58	29	9	3	1	*	*
November, 2006	58	26	8	5	2	1	*
Late October, 2006	58	27	9	4	1	1	*
Early October, 2006	47	36	10	3	2	1	1

18

OFTVOTE CONTINUED			Part of		(VOL.)		
		Nearly	the		Never	(VOL.)	(VOL.)
	<u>Always</u>	<u>always</u>	<u>time</u>	<u>Seldom</u>	<u>vote</u>	<u>Other</u>	DK/Ref
September, 2006	56	28	9	6	1	*	*
May, 2006	60	26	8	4	1	*	1
December, 2005	60	24	9	4	2	1 *	1
December, 2004	64	22	8	4	1		1 *
November, 2004	62	21	7	6	3	1	*
Mid-October, 2004	63	22	7	5	2	1	
Early October, 2004	58 50	25	9	4 5	2 2	1 1	1
September, 2004	58 56	27	9 9		2	1 *	1
August, 2004	56 54	28 31	9	5 4	1	*	1 *
July, 2004	5 <del>7</del>	29	9 7	5	1	1	1
June, 2004	56	29 27	10	4	2	1	1
May, 2004 April, 2004	55	29	9	5	1	1	1
Late March, 2004	50	31	11	6	1	*	1
Mid-March, 2004	55	30	9	5	1	*	*
February, 2004	55 55	29	12	3	*	*	*
January, 2004	54	30	10	4	2	1	*
August, 2003	53	30	10	5	1	*	*
June, 2003	48	36	11	3	1	*	0
Early November, 2002	52	30	11	6	1	0	1
Early October, 2002	50	33	11	4	*	1	1
Early September, 2002	59	25	11	4	1	*	*
August, 2002	53	32	10	4	1	*	*
May, 2002	53	31	9	5	1	*	1
Early November, 2000	57	26	8	6	2	1	*
Late October, 2000	52	30	9	6	1	2	0
Mid-October, 2000	54	27	10	6	*	3	*
Early October, 2000	51	29	10	6	3	1	*
September, 2000	61	21	9	7	2	*	*
July, 2000	48	30	13	6	2	1	*
June, 2000	58	26	10	4	1	1	*
May, 2000	52	29	12	6	1	1	*
April, 2000	50	30	12	6	2	1	*
March, 2000	49	34	12	4	1	1	0
February, 2000	53	32	10	4	1	0	*
January, 2000	50	34	12	4	1	*	*
October, 1999	39	47	9	2	1	*	*
Late September, 1999	40	47	9	3	1	*	*
Late October, 1998	56	28	10	5	1	*	*
Early October, 1998	50	32	11	5	1	1	*
Early September, 1998	53	33	9	4	-	1	*
Late August, 1998	48	35	13	4	*	0	*
June, 1998	49	33	12	5	-	1	0 *
May, 1998	52	29	12	6	1	1 *	*
November, 1997	42	44	10	3	1	*	*
October, 1997	62	26	8	3	1	*	*
June, 1997	54 55	30	10	4	1		*
November, 1996 October, 1996	55 52	28 30	8 9	6 5	2 2	1 2	*
Late September, 1996	52 52	30 31	9 10	5 4	2	1	*
Early September, 1996	52 53	29	10	4	1	*	*
July, 1996	52	33	8	5	1	1	*
June, 1996	52	33	9	4	1	1	*
Late April, 1996	44	37	11	5	1	1	1
Early April, 1996	49	35	10	5	1	*	*
February, 1996	42	41	11	4	1	1	*
,,				- -	=	=	

OFTVOTE CONTINUED		Nearly	Part of the		(VOL.) Never	(VOL.)	(VOL.)
	<u>Always</u>	always	time	<u>Seldom</u>	<u>vote</u>	Other	DK/Ref
October, 1995	53	35	7	4	1	*	*
April, 1995	53	34	9	4	*	*	*
November, 1994	58	28	8	5	*	1	0
Late October, 1994	55	32	10	3	*	*	*
July, 1994	52	34	10	4	*	*	*
May, 1993	57	31	7	4	1	1	*
Early October, 1992	54	33	8	4	*	1	*
September, 1992	52	33	8	5	1	1	*
June, 1992	60	29	7	3	1	*	*
May, 1992	50	35	10	4	1	*	*
Early May, 1992	49	35	10	4	1	*	*
March, 1992	47	36	11	6	*	*	*
February, 1992	50	36	9	4	*		2
January 1992 <i>(GP)</i> <sup>4</sup>	40	35	11	11	4		*
November, 1991	46	41	9	4	*	*	*
May, 1990	42	42	11	4	1	*	*
January, 1989 <i>(GP)</i>	45	30	10	8	6	1	*
Gallup: November, 1988	57	26	10	4	2	1	*
October, 1988	51	37	8	3	1	*	*
May, 1988	43	41	11	3	2	1	*
January, 1988	49	39	9	2	1	*	*
September, 1988	51	40	6	2	*	1	*
May, 1987	43	43	9	3	1	1	*

#### **ASK ALL:**

Q.6 If the elections for U.S. Congress were being held TODAY, would you vote for **[RANDOMIZE:** "the Republican Party's candidate" OR "the Democratic Party's candidate"] for Congress in your district? **ASK IF 'OTHER' 'DON'T KNOW/REFUSED' (0.6=3.9):** 

ASK IF 'OTHER' 'DON'T KNOW/REFUSED' (Q.6=3,9):
Q.7 As of TODAY, do you LEAN more to the [READ IN SAME ORDER AS Q.6; IF NECESSARY: "for U.S. Congress in your district"]?

#### **BASED ON REGISTERED VOTERS [N=1,552]:**

2014 Election	Rep/ Lean Rep	Dem/ <u>Lean Dem</u>	(VOL.) Other/ DK/Ref
Sep 2-9, 2014	42	47	11
Aug 20-24, 2014 (U)	42	47	11
Jul 8-14, 2014	45	47	9
Apr 23-27, 2014 (U)	47	43	9
Feb 12-26, 2014	44	46	10
Dec 3-8, 2013 (U)	44	48	8
Oct 9-13, 2013	43	49	8
2012 Election			
Jun 7-17, 2012	43	47	10
Aug 17-21, 2011	44	48	8
2010 Election			
Oct 27-30, 2010	43	44	12
Oct 13-18, 2010	46	42	12
Aug 25-Sep 6, 2010	44	47	9
Jul 21-Aug 5, 2010	44	45	11
Jun 16-20, 2010	45	45	10
Mar 11-21, 2010	44	44	12
Feb 3-9, 2010	42	45	13

<sup>&</sup>lt;sup>4</sup> Trends for January 1992 and January 1989 are based on general public.

#### Q.6/7 CONTINUED...

Oct 28-Nov 8, 2009		Rep/ Lean Rep	Dem/ Lean Dem	(VOL.) Other/ DK/Ref
Aug 20-27, 2009 2008 Election June, 2008 37 52 2006 Election November, 2006 Late October, 2006 Serly October, 2006 August, 2006 August, 2006 August, 2006 April, 2006 April, 2006 Ali 50 April, 2006 April, 2007 April, 2007 April, 2008 April, 2008 April, 2009 A	Jan 6-10, 2010	44	46	10
2008 Election June, 2008				11
June, 2008 2006 Election  November, 2006 Late October, 2006 September, 2006 August, 2006 August, 2006 April, 2006 April, 2006 April, 2006 Alid-September, 2005 April, 2004 Alid-September, 2005 April, 2004 Alid-September, 2005 April, 2004 Alid-September, 2005 April, 2004 Alid-September, 2002 Alid-September, 2001 Ali	Aug 20-27, 2009	44	45	10
November, 2006   40	2008 Election			
November, 2006 Late October, 2006 Sas 49 Late October, 2006 Sas 49 Serly October, 2006 September, 2006 September, 2006 August, 2006 August, 2006 August, 2006 April, 2007 April, 2006 April, 2007 April, 2008 April, 2008 April, 2009 April, 2000 Apri	June, 2008	37	52	11
Late October, 2006 38 49 13 Early October, 2006 38 51 13 September, 2006 39 50 13 August, 2006 41 50 99 April, 2006 41 51 88 February, 2006 41 50 99 Mid-September, 2005 40 52 88 2004 Election June, 2004 41 48 13 2002 Election Early November, 2002 44 46 16 Early September, 2002 44 46 16 Early September, 2001 44 46 16 Early November, 2001 47 2000 Election Early November, 2001 48 10 Early November, 2000 42 48 10 Early November, 2000 43 47 10 July, 2000 43 47 10 Gebruary, 2000 44 47 99 June, 1999 40 50 10  1998 Election Late October, 1998 40 47 13 Early September, 1998 45 46 99 Late August, 1998 44 45 13 Early August, 1998 44 45 13 Early August, 1998 44 46 16 March, 1998 40 52 88 February, 1998 41 50 99 January, 1998 41 50 99 January, 1998 41 50 99 Late September, 1996 41 48 11 Barly September, 1996 42 49 99 Late September, 1996 43 49 198 June, 1996 44 49 79 July, 1996 46 47 77 July, 1996 47 48 88 August, 1995 50 43 77 Late Cotober, 1994 45 43 12 Late October, 1994 47 44 Early October, 1994 45 40 88	2006 Election			
Early October, 2006 38 51 11 September, 2006 39 50 11 August, 2006 41 50 9 June, 2006 39 51 10 April, 2006 41 51 88 February, 2006 41 50 9 Mid-September, 2005 40 52 88 2004 Election June, 2004 41 48 11 Z002 Election Early November, 2002 42 46 12 Early October, 2002 44 46 10 June, 2002 44 46 10 Early November, 2001 44 46 10 June, 2002 44 46 10 Early November, 2001 44 46 10 Early November, 2001 47 40 Early November, 2001 48 10 Early November, 2000 49 40 40 Early October, 2000 41 40 41 12 Z000 Election Early November, 2000 42 48 10 Early October, 2000 43 47 10 February, 2000 43 47 10 October, 1999 40 50 10 Ingerial Selection Late October, 1998 40 47 13 Early September, 1998 43 44 13 Early September, 1998 44 45 13 Early August, 1998 44 45 13 Early August, 1998 44 45 13 Early August, 1998 44 46 10 March, 1998 40 52 88 February, 1998 41 51 89 June, 1999 40 50 89 February, 1998 41 51 89 June, 1998 44 46 10 March, 1998 45 46 10 March, 1998 40 52 89 February, 1996 41 48 71 1996 Election November, 1996 41 48 71 November, 1996 44 49 99 June, 1996 44 49 77 January, 1996 44 49 99 June, 1996 44 49 77 January, 1996 46 47 77 June, 1996 47 49 June, 1996 48 48 48 48 August, 1995 50 43 77 Early October, 1994 45 43 Late October, 1994 45 43 Late October, 1994 45 43 Late October, 1994 47 44 Early October, 1994 52 40 88		40	48	12
September, 2006 39 50 August, 2006 41 50 9 June, 2006 39 51 10 April, 2006 41 51 8 February, 2006 41 50 9 Mid-September, 2005 40 52 8  2004 Election June, 2004 41 48 11 Z002 Election Early November, 2002 42 46 16 Early September, 2002 44 46 16 June, 2002 44 46 16 Early September, 2001 44 46 16 Early November, 2001 44 44 12 Z000 Election Early November, 2001 44 44 12 Z000 Election Early November, 2001 44 47 12 Early October, 2000 42 48 10 Early October, 2000 43 47 10 July, 2000 43 47 10 February, 2000 44 47 99 June, 1999 40 50 10 1998 Election Late October, 1998 43 49 8 Early September, 1998 45 46 9 Late August, 1998 44 45 11 Early September, 1998 45 46 9 June, 1998 44 46 10 Barly September, 1998 45 46 9 Late August, 1998 44 46 10 Barly September, 1998 45 46 9 Late September, 1998 41 50 99 June, 1998 44 46 10 Barly 1998 45 46 10 Barly 1998 44 46 10 Barly 1998 45 46 10 Barly 1998 46 10 Barly 1998 47 48 10 Barly 1998 48 10 Barly 1998 49 15 18 18 1998 Barly September, 1998 41 50 99 June, 1998 41 50 99 June, 1998 44 46 10 Barly 1998 45 46 10 Barly 1998 47 48 11 Barly September, 1998 41 50 99 June, 1998 44 46 10 Barly 1998 45 46 10 Barly 1998 47 48 11 Barly September, 1996 41 48 11 Barly September, 1996 42 49 99 June, 1996 44 50 66 Barly September, 1996 46 47 77 July, 1996 46 47 77 July, 1996 46 47 77 July, 1996 47 48 84 84 44 Barly September, 1996 48 88 84 Barly September, 1996 49 99 June, 1996 40 40 97 June, 1996 40 97 Jun	Late October, 2006	38	49	13
August, 2006 June, 2006 June, 2006 April, 2006 April, 2006 April, 2006 April, 2006 April, 2006 All 50 Bebruary, 2007 Berlection June, 2004 All 48 All 2002 Election Early November, 2002 Early October, 2002 Early September, 2002 All 46 Berly September, 2002 All 46 Berly September, 2002 All 46 Berly November, 2001 All 47 Berly November, 2001 All 48 Berly October, 2000 Berlection Early November, 2000 Early November, 2000 All 47 Berly October, 2000 All 47 Berly October, 2000 All 47 Berly October, 1999 All 49 Berlection Late October, 1998 Berlection Late October, 1998 Berly September, 1998 Berly August, 1998 All 51 Berly August, 1998 All 50 Berly August, 1998 All 50 Berly August, 1998 All 50 Berluary,	Early October, 2006	38	51	11
June, 2006 April, 2006 April, 2006 April, 2006 April, 2006 Affebruary, 2006 Affebruary, 2005 April, 2004 Bection June, 2004 June, 2004 Bertion Early November, 2002 Early October, 2002 Early October, 2002 Early September, 2002 Affebruary, 2002 Affebruary, 2002 Affebruary, 2002 Affebruary, 2002 Affebruary, 2000 Bertion Early November, 2000 Early November, 2000 Bertion Early November, 2000 Affebruary, 2000 Affebru	September, 2006	39	50	11
April, 2006 February, 2006 Mid-September, 2005 June, 2004 February, 2006 April, 2004 February, 2006 April, 2004 February, 2004 April, 2002 April, 2003 April, 2004 April, 2006 Bearly November, 2001 April, 2006 Bearly November, 2000 April, 2000 Apr	August, 2006	41	50	9
April, 2006 February, 2006 Mid-September, 2005 June, 2004 February, 2006 April, 2004 February, 2006 April, 2004 February, 2004 April, 2002 April, 2003 April, 2004 April, 2006 Bearly November, 2001 April, 2006 Bearly November, 2000 April, 2000 Apr	June, 2006	39	51	10
February, 2006 41 50 99 Mid-September, 2005 40 52 88  2004 Election June, 2004 41 48 13 2002 Election Early November, 2002 42 46 16 Early September, 2002 44 46 16 June, 2002 44 46 16 Early September, 2002 44 46 16 June, 2002 44 46 16 Early November, 2001 44 46 17 2000 Election Early November, 2001 44 44 12 2000 Election Early November, 2000 42 48 16 Early October, 2000 43 47 16 July, 2000 43 47 16 October, 1999 40 50 16 Early September, 1998 40 47 13 Early September, 1998 43 44 13 Early September, 1998 44 45 13 Early August, 1998 42 49 99 June, 1998 44 46 16 March, 1998 40 52 88 February, 1998 41 50 99 February, 1998 41 50 99 January, 1998 41 50 99 January, 1998 41 51 88 August, 1997 45 48 7 1996 Election November, 1996 41 48 13 October, 1996 42 49 99 June, 1996 44 49 99 June, 1996 46 47 77 June, 1996 47 49 99 June, 1996 48 49 99 June, 1996 49 49 99 June, 1996 40 47 79 June, 1996 44 49 99 June, 1996 46 47 77 October, 1996 46 47 77 October, 1995 48 48 48 44 August, 1995 50 43 71 June, 1996 46 47 77 October, 1995 48 48 48 44 August, 1995 50 43 71 June, 1996 46 47 77 October, 1995 48 48 48 44 August, 1995 50 43 71 June, 1996 46 47 77 October, 1996 46 47 77 October, 1996 47 44 49 97 June, 1996 48 49 97 June, 1996 49 49 97 June, 1996 40 47 44 49 97 June, 1996 46 47 77 October, 1996 47 44 49 97 June, 1996 48 48 48 44 August, 1995 50 43 79 Late October, 1994 45 43 12 Late October, 1994 45 44 49 98 Early October, 1994 45 43 12 Late October, 1994 45 44 49 98 Early October, 1994 45 40 88		41	51	8
Mid-September, 2005 2004 Election June, 2004 41 48 13 2002 Election Early November, 2002 42 46 16 Early October, 2002 44 46 16 Early September, 2002 44 46 16 Early September, 2002 44 46 16 Early September, 2001 44 46 16 February, 2002 46 45 9 Early November, 2001 44 44 12 2000 Election Early November, 2000 42 48 16 Early October, 2000 43 47 16 July, 2000 43 47 16 October, 1999 43 49 80 June, 1999 40 50 16 Early October, 1998 43 44 13 Early September, 1998 45 46 9 Late August, 1998 44 45 13 Early August, 1998 42 49 9 June, 1998 40 52 8 February, 1998 41 50 9 June, 1998 41 51 8 August, 1998 41 51 8 August, 1997 45 48 7 1996 Election November, 1996 41 48 11 October, 1996 42 49 99 Late September, 1996 43 49 8 Early September, 1996 43 49 8 Early September, 1996 44 49 99 June, 1996 46 47 77 June, 1996 46 47 77 October, 1996 44 49 77 June, 1996 46 47 77 October, 1995 48 48 48 44 August, 1995 50 43 77 1994 Election November, 1994 45 43 12 Late October, 1994 45 43 12 Late October, 1994 45 43 12 Late October, 1994 47 44 99 Early October, 1994 47 44 Early October, 1994 52 40		41		9
2004 Election June, 2004 41 48 13 2002 Election Early November, 2002 42 46 12 Early September, 2002 44 46 10 June, 2002 44 46 10 June, 2002 44 46 10 June, 2002 44 46 10 February, 2002 46 45 9 Early November, 2001 44 44 12 2000 Election Early November, 2000 42 48 10 Early October, 2000 43 47 10 July, 2000 43 47 10 July, 2000 44 47 99 June, 1999 40 50 10 1998 Election Late October, 1998 40 47 13 Early September, 1998 45 46 99 Late August, 1998 44 45 13 Early August, 1998 40 52 88 February, 1998 41 50 99 June, 1998 44 46 10 March, 1998 41 51 89 June, 1996 42 49 99 Late September, 1996 43 49 88 Early September, 1996 43 49 88 Early September, 1996 44 49 79 July, 1996 46 47 77 October, 1996 44 49 77 June, 1996 46 47 77 October, 1995 48 48 48 48 48 48 48 48 48 48 48 48 48		40	52	8
June, 2004 41 48 12  2002 Election Early November, 2002 42 46 12 Early September, 2002 44 46 10 June, 2002 44 46 10 June, 2002 44 46 10 February, 2002 44 46 10 Early November, 2001 44 46 10 Early November, 2001 44 44 12  2000 Election Early November, 2000 42 48 10 Early October, 2000 43 47 10 July, 2000 43 47 10 October, 1999 43 49 8 June, 1999 40 50 10  1998 Election Late October, 1998 40 47 13 Early September, 1998 43 44 15 Late August, 1998 44 45 13 Early August, 1998 44 46 10 March, 1998 40 52 88 February, 1998 41 50 99 January, 1998 41 50 99 January, 1998 41 51 88 January, 1998 41 51 88 August, 1997 45 48 7  1996 Election November, 1996 41 48 11 October, 1996 42 49 99 July, 1996 44 49 99 July, 1996 46 47 77 June, 1996 44 49 77 June, 1996 46 47 77 November, 1994 47 48 48 48 44 48 48 48 48 49 49 49 49 49 49 49 49 49 49 49 49 49				
2002 Election Early November, 2002		41	48	11
Early November, 2002 42 46 12 Early October, 2002 44 46 16 Early September, 2002 44 46 16 June, 2002 44 46 16 February, 2002 46 45 9 Early November, 2001 44 44 12 2000 Election Early November, 2000 42 48 16 Early October, 2000 43 47 16 July, 2000 43 47 16 October, 1999 43 49 89 June, 1999 40 50 16 Early October, 1998 40 47 13 Early October, 1998 43 44 15 Early October, 1998 45 46 99 Late August, 1998 44 45 13 Early August, 1998 44 46 16 March, 1998 41 50 9 June, 1998 41 50 9 June, 1998 41 50 9 January, 1998 41 50 9 January, 1998 41 51 8 August, 1997 45 48 7 1996 Election November, 1996 41 48 13 July, 1996 44 49 99 June, 1996 44 49 99 June, 1996 44 49 77 June, 1996 46 47 77 June, 1996 47 48 48 48 48 August, 1995 50 43 77 1994 Election November, 1995 48 48 48 48 August, 1995 50 43 77 1994 Election November, 1994 45 43 12 Late October, 1994 47 44 99 Early October, 1994 52 40 88			.0	
Early October, 2002 44 46 10 Early September, 2002 44 46 10 June, 2002 44 46 10 February, 2002 46 45 9 Early November, 2001 44 44 12  2000 Election Early November, 2000 42 48 10 Early October, 2000 43 47 10 July, 2000 43 47 10 February, 2000 44 47 99 June, 1999 40 50 10  1998 Election Late October, 1998 43 44 13 Early October, 1998 45 46 9 Late August, 1998 44 45 13 Early August, 1998 44 46 10 March, 1998 40 52 8 February, 1998 41 50 99 January, 1998 41 50 99 January, 1998 41 51 88 August, 1997 45 48 7  1996 Election November, 1996 42 49 98 Early September, 1996 43 49 88 Early September, 1996 44 49 98 Early September, 1996 45 46 47 77 June, 1996 46 47 77 June, 1996 46 47 77 June, 1996 46 47 77 October, 1995 48 48 48 48 49 Innarry, 1996 46 47 77 June, 1996 47 77 October, 1995 48 48 48 48 48 August, 1995 50 43 77 1994 Election November, 1995 48 48 48 48 November, 1995 48 48 48 48 August, 1995 50 43 75 1994 Election November, 1994 45 43 12 Late October, 1994 47 44 99 Early October, 1994 52 40 88		42	46	12
Early September, 2002 44 46 10 June, 2002 44 46 10 February, 2002 46 45 9 Early November, 2001 44 44 12  2000 Election Early November, 2000 42 48 10 Early October, 2000 43 47 10 July, 2000 43 47 10 February, 2000 44 47 99 June, 1999 40 50 10  1998 Election Late October, 1998 40 47 13 Early September, 1998 45 46 99 Late August, 1998 44 45 13 Early August, 1998 44 46 10 March, 1998 40 52 8 February, 1998 41 50 99 January, 1998 41 50 99 January, 1998 41 51 88 August, 1997 45 48 7  1996 Election November, 1996 41 48 12 November, 1996 42 49 98 Early September, 1996 43 49 88 Early September, 1996 43 49 88 Early September, 1996 44 49 98 Early September, 1996 45 46 47 77 June, 1996 46 47 77 June, 1996 46 47 77 October, 1996 46 47 77 October, 1995 48 48 48 44 August, 1995 50 43 77 1994 Election November, 1995 48 48 48 44 November, 1995 48 48 48 44 Late October, 1994 45 43 12 Late October, 1994 45 43 12 Late October, 1994 47 44 99 Early October, 1994 52 40				
June, 2002				
February, 2002				
Early November, 2001 44 44 12 2000 Election Early November, 2000 42 48 10 Early October, 2000 43 47 10 July, 2000 43 47 10 February, 2000 44 47 99 October, 1999 40 50 10  1998 Election Late October, 1998 40 47 13 Early September, 1998 45 46 91 Late August, 1998 44 45 13 Early August, 1998 44 46 10 March, 1998 40 52 88 February, 1998 41 50 99 January, 1998 41 50 99 January, 1998 41 51 88 August, 1997 45 48 77 1996 Election November, 1996 41 48 13 Early September, 1996 43 49 89 Early September, 1996 43 49 88 Early September, 1996 44 49 99 Late September, 1996 45 46 47 77 June, 1996 47 77 June, 1996 48 48 48 48 48 August, 1995 50 43 77 1994 Election November, 1994 45 43 12 Late October, 1994 47 44 99 Early October, 1994 52 40 88				
2000 Election         Early November, 2000       42       48       10         Early October, 2000       43       47       10         July, 2000       43       47       10         February, 2000       44       47       9         October, 1999       43       49       8         June, 1999       40       50       10         1998 Election       10       198       10         Late October, 1998       43       44       13         Early October, 1998       43       44       13         Early September, 1998       45       46       9         Late August, 1998       44       45       13         Early August, 1998       42       49       9         June, 1998       44       46       10         March, 1998       40       52       8         February, 1998       41       50       9         January, 1998       41       50       9         January, 1998       41       48       11         August, 1997       45       48       7         1996 Election       42       49       9         Novemb				
Early October, 2000	2000 Election			
July, 2000				10
February, 2000 44 47 99 October, 1999 43 49 8 June, 1999 40 50 10  1998 Election Late October, 1998 43 44 13 Early October, 1998 45 46 99 Late August, 1998 44 45 13 Early August, 1998 44 45 13 Early August, 1998 44 46 16 March, 1998 40 52 88 February, 1998 41 50 99 January, 1998 41 50 99 January, 1998 41 51 88 August, 1997 45 48 7  1996 Election November, 1996 41 48 13 October, 1996 42 49 99 Late September, 1996 43 49 88 Early September, 1996 44 49 99 June, 1996 46 47 77 June, 1996 46 47 77 June, 1996 46 47 77 October, 1996 46 47 77 October, 1995 48 48 48 44 August, 1995 50 43 77  1994 Election November, 1994 45 43 12 Late October, 1994 47 44 99 Early October, 1994 52 40 88				
October, 1999		_		10
June, 1999 40 50 10  1998 Election  Late October, 1998 40 47 13  Early October, 1998 43 44 13  Early September, 1998 45 46 99  Late August, 1998 42 49 99  June, 1998 44 46 10  March, 1998 40 52 88  February, 1998 41 50 99  January, 1998 41 51 88  August, 1997 45 48 7  1996 Election  November, 1996 41 48 11  October, 1996 42 49 99  Late September, 1996 43 49 88  Early September, 1996 44 49 99  June, 1996 46 47 77  June, 1996 46 47 77  January, 1996 46 47 77  October, 1995 48 48 48 44  August, 1995 50 43 7  1994 Election  November, 1994 45 43 12  Late October, 1994 47 44 99  Early October, 1994 47 44  Early October, 1994 52 40				9
1998 Election         Late October, 1998       40       47       13         Early October, 1998       43       44       13         Early September, 1998       45       46       9         Late August, 1998       44       45       13         Early August, 1998       42       49       9         June, 1998       44       46       10         March, 1998       40       52       8         February, 1998       41       50       9         January, 1998       41       51       8         August, 1997       45       48       7         1996 Election       8       7       1996 Election       42       49       9         November, 1996       41       48       13       6       13       6       14       14       12         Cotober, 1996       42       49       9       8       8       14       14       13       14       14       14       15       14       14       14       14       14       14       14       14       14       14       14       14       14       14       14       14       14       14		_		8
Late October, 1998		40	50	10
Early October, 1998		40	47	10
Early September, 1998				
Late August, 1998				
Early August, 1998 42 49 99 June, 1998 44 46 10 March, 1998 40 52 88 February, 1998 41 50 99 January, 1998 41 51 88 August, 1997 45 48 7  1996 Election November, 1996 41 48 11 October, 1996 42 49 99 Late September, 1996 43 49 88 Early September, 1996 43 51 66 July, 1996 46 47 7 June, 1996 44 50 66 March, 1996 44 49 7 January, 1996 46 47 7 October, 1995 48 48 48 44 August, 1995 50 43 7  1994 Election November, 1994 45 43 12 Late October, 1994 47 44 99 Early October, 1994 52 40				
June, 1998				
March, 1998				9
February, 1998 41 50 9 January, 1998 41 51 8 August, 1997 45 48 7  1996 Election November, 1996 41 48 13 October, 1996 42 49 9 Late September, 1996 43 49 8 Early September, 1996 43 51 66 July, 1996 46 47 7 June, 1996 44 50 66 March, 1996 44 49 7 January, 1996 46 47 7 October, 1995 48 48 48 4 August, 1995 50 43 7  1994 Election November, 1994 45 43 12 Late October, 1994 47 44 99 Early October, 1994 52 40 8				10
January, 1998 41 51 8 August, 1997 45 48 7  1996 Election November, 1996 41 48 13 October, 1996 42 49 9 Late September, 1996 43 51 66 July, 1996 46 47 7 June, 1996 44 50 66 March, 1996 44 49 7 January, 1996 46 47 7 October, 1995 48 48 48 4 August, 1995 50 43 7  1994 Election November, 1994 45 43 12 Late October, 1994 47 44 99 Early October, 1994 52 40 8				8
August, 1997 45 48 7  1996 Election  November, 1996 41 48 13 October, 1996 42 49 9 Late September, 1996 43 51 July, 1996 46 47 7 June, 1996 44 50 66 March, 1996 44 49 7 January, 1996 46 47 7 October, 1995 48 48 48 4 August, 1995 50 43 7  1994 Election  November, 1994 45 43 12 Late October, 1994 47 44 99 Early October, 1994 52 40 8				9
1996 Election  November, 1996 41 48 13  October, 1996 42 49 99  Late September, 1996 43 49 88  Early September, 1996 43 51 66  July, 1996 46 47 7  June, 1996 44 50 66  March, 1996 44 49 7  January, 1996 46 47 7  October, 1995 48 48 48 4  August, 1995 50 43 7  1994 Election  November, 1994 45 43 12  Late October, 1994 47 44 99  Early October, 1994 52 40 88	January, 1998	41	51	8
November, 1996 41 48 13 October, 1996 42 49 99 Late September, 1996 43 49 8 Early September, 1996 43 51 66 July, 1996 46 47 7 June, 1996 44 50 66 March, 1996 44 49 7 January, 1996 46 47 7 October, 1995 48 48 48 August, 1995 50 43 7 1994 Election November, 1994 45 43 12 Late October, 1994 52 40 8	August, 1997	45	48	7
October, 1996 42 49 99 Late September, 1996 43 49 88 Early September, 1996 43 51 66 July, 1996 46 47 7 June, 1996 44 50 66 March, 1996 44 49 7 January, 1996 46 47 7 October, 1995 48 48 48 4 August, 1995 50 43 7 1994 Election November, 1994 45 43 12 Late October, 1994 52 40 88				
Late September, 1996 43 49 8 Early September, 1996 43 51 66 July, 1996 46 47 7 June, 1996 44 50 66 March, 1996 44 49 7 January, 1996 46 47 7 October, 1995 48 48 48 4 August, 1995 50 43 7 1994 Election November, 1994 45 43 12 Late October, 1994 47 44 99 Early October, 1994 52 40 8		41	48	11
Early September, 1996 43 51 66 July, 1996 46 47 7 June, 1996 44 50 66 March, 1996 44 49 7 January, 1996 46 47 7 October, 1995 48 48 48 4 August, 1995 50 43 7 1994 Election November, 1994 45 43 12 Late October, 1994 47 44 99 Early October, 1994 52 40 8	October, 1996	42	49	9
July, 1996     46     47     7       June, 1996     44     50     6       March, 1996     44     49     7       January, 1996     46     47     7       October, 1995     48     48     4       August, 1995     50     43     7       1994 Election       November, 1994     45     43     12       Late October, 1994     47     44     9       Early October, 1994     52     40     8	Late September, 1996	43	49	8
July, 1996     46     47     7       June, 1996     44     50     6       March, 1996     44     49     7       January, 1996     46     47     7       October, 1995     48     48     4       August, 1995     50     43     7       1994 Election       November, 1994     45     43     12       Late October, 1994     47     44     9       Early October, 1994     52     40     8	Early September, 1996	43	51	6
June, 1996 44 50 6 March, 1996 44 49 7 January, 1996 46 47 7 October, 1995 48 48 48 4 August, 1995 50 43 7  1994 Election November, 1994 45 43 12 Late October, 1994 47 44 9 Early October, 1994 52 40 8		46	47	7
March, 1996 44 49 7 January, 1996 46 47 7 October, 1995 48 48 4 August, 1995 50 43 7  1994 Election November, 1994 45 43 12 Late October, 1994 47 44 99 Early October, 1994 52 40 8		44	50	6
January, 1996 46 47 7 October, 1995 48 48 4 August, 1995 50 43 7  1994 Election November, 1994 45 43 12 Late October, 1994 47 44 9 Early October, 1994 52 40 8		44	49	7
October, 1995 48 48 4 August, 1995 50 43 7 <b>1994 Election</b> November, 1994 45 43 12 Late October, 1994 47 44 99 Early October, 1994 52 40 8		46	47	7
August, 1995 50 43 7  1994 Election  November, 1994 45 43 12  Late October, 1994 47 44 9  Early October, 1994 52 40 8				4
1994 Election         November, 1994       45       43       12         Late October, 1994       47       44       9         Early October, 1994       52       40       8				
November, 1994 45 43 12 Late October, 1994 47 44 9 Early October, 1994 52 40 8		50	.5	,
Late October, 1994 47 44 9 Early October, 1994 52 40 8		45	43	12
Early October, 1994 52 40 8				
3eptember, 1994 46 46 6				
	September, 1994	40	40	O

#### Q.6/7 CONTINUED...

			(VOL.)
	Rep/	Dem/	Other/
	<u>Lean Rep</u>	Lean Dem	DK/Ref
July, 1994	45	47	8

#### **ASK ALL:**

PLANTO1

Thinking ahead to November, do you yourself plan to vote in the Congressional election this November, or not?

#### **BASED ON REGISTERED VOTERS [N=1,552]:**

	Yes, plan to vote	No, don't plan to	(VOL.) DK/Ref
2014 Election			
Sep 2-9, 2014	91	6	2
Jul 8-14, 2014	93	6	1
2012 Election			
Oct 4-7, 2012 <sup>5</sup>	96	3	2
Sep 12-16, 2012	97	3 2 2	1
Jun 7-17, 2012	97	2	1
2010 Election			
Aug 25-Sep 6, 2010	94	4	3 2 2 3
Jul 21-Aug 5, 2010 <sup>6</sup>	91	7	2
Jun 16-20, 2010	90	8	2
Mar 11-21, 2010	91	6	3
2008 Election			
Mid-October, 2008	97	2 2	1
Early October, 2008	97	2	1
Late September, 2008	97	2	1
Mid-September, 2008	97	2	1
August, 2008	97	2 2 2 2 2	1
July, 2008	97	2	1
June, 2008	95	2	3
2006 Election		_	_
November, 2006	90	8	2 3 3 3
Late October, 2006	94	3	3
Early October, 2006	93	4	3
Early September, 2006	92	5	3
2004 Election		_	
November, 2004	97	2	1
Mid-October, 2004	98	1	1
Early October, 2004	98	1	1
September, 2004	98	1	1
August, 2004	98	2	*
June, 2004	96	2	2
2002 Election	0.0	•	_
Early November, 2002	90	8	2
Early October, 2002	95	3	2
2000 Election	0.6	2	
Early November, 2000	96	3	1
Late October, 2000	97	2	1
Mid-October, 2000	96	2	2
Early October, 2000	97	3 2 2 2 3	1
September, 2000	95	3	2

In October 2012, Mid-October 2008 and from Mid-October 2004 to November 2006 and in Early November 2002, the "Yes, Plan to vote" category also includes people who volunteered that they already voted. In November 2006, Early November 2002, Early November, 2000, Late October 1998, November 1996 and November 1994 the question was worded: "Do you yourself plan to vote in the election this Tuesday, or not?"

Surveys from March to August 2010 asked specifically about voting in the "Congressional" election this November and

began with "Thinking ahead to November....."

#### PLANTO1 CONTINUED...

	Yes, plan	No, don't	
	to vote	<u>plan to</u>	DK/Ref
June, 2000	95	2	3
1998 Election			
Late October, 1998	91	6	3
Early October, 1998	92	4	4
Early September, 1998	95	2	3
Late August, 1998	93	3 3	4
June, 1998	95	3	2
1996 Election			
November, 1996	96	2	2
October, 1996	98	1	1
Late September, 1996	98	1	1
Early September, 1996	96	2 3	2
July, 1996	95	3	2
June, 1996	96	2	2
1994 Election			
November, 1994	93	5 3	2
October, 1994	95	3	2
1992 Election			
October, 1992	98	1	1
September, 1992	98	1	1
August, 1992	97	1	2
June, 1992	97	1	2
1988 Election			
Gallup: November, 1988	8 97	2	1
October, 1988	98	1	1

#### **ASK ALL:**

Q.8 Compared to previous congressional elections, are you more enthusiastic about voting than usual, or less enthusiastic?

#### BASED ON REGISTERED VOTERS [N=1,552]:

	<u>More</u>	<u>Less</u>	(VOL.) <u>Same</u>	(VOL.) DK/Ref
2014 Election				
Sep 2-9, 2014	40	41	15	4
Jul 8-14, 2014	40	45	13	3
2010 Election				
Oct 27-30, 2010	47	34	15	3
Oct 13-18, 2010	47	31	19	3
Jun 16-20, 2010	46	36	16	2
2006 Election				
November, 2006	44	35	19	2
Late October, 2006	41	34	23	2
Early October, 2006	39	36	21	4
September, 2006	37	40	20	3
June, 2006	38	40	18	4
2002 Election				
June, 2002	41	33	23	3
1998 Election				
June, 1998	38	45	15	2
1994 Election				
Gallup: October, 1994 <sup>7</sup>	34	44	20	2

#### **NO QUESTIONS 9-12**

In October, 1994 Gallup asked "Compared to previous elections..." and did not specify congressional elections.

#### **ASK ALL:**

Q.13 As you think about the elections for Congress this November, how important are each of the following issues to you. Is the issue of [INSERT ITEM; RANDOMIZE] very important, somewhat important, not too important, or not at all important? How about [SECOND ITEM]? As you think about the elections for Congress this November, is the issue of [SECOND ITEM] very, somewhat, not too, or not at all important to you? And, how about [NEXT ITEM]? [IF NECESSARY: As you think about the elections for Congress this November, is the issue of [ITEM] very, somewhat, not too, or not at all important to you?] [INTERVIEWER: PLEASE RE-READ RESPONSE OPTIONS AS NECESSARY TO REMIND RESPONDENTS OF OPTIONS. IF RESPONDENT VOICES THEIR SUPPORT OR OPPOSITION TO AN ISSUE, CLARIFY: "this question is not about your position on each issue, just how important each issue will be to your vote."]

#### **BASED ON REGISTERED VOTERS [N=1,552]:**

_	The	Very <u>important</u>	Somewhat important	Not too important	Not at all important	(VOL.) DK/Ref
a.	The economy Sep 2-9, 2014 Sep 12-16, 2012 Apr 4-15, 2012 Jul 21-Aug 5, 2010 Mid-October, 2008 August, 2008 Late May, 2008 October, 2007 June, 2007 Mid-October, 2004 August, 2004	83 87 86 90 91 87 88 79 74 78	15 11 11 9 7 12 9 18 22 18 22	1 1 1 2 1 1 1 2 3 1	1 1 1 * * * 1 1 1 1	* 1 * 1 1 1 1 *
b.	Health care Sep 2-9, 2014 Sep 12-16, 2012 Apr 4-15, 2012 Jul 21-Aug 5, 2010 Mid-October, 2008 August, 2008 Late May, 2008 October, 2007 June, 2007 Mid-October, 2004 August, 2004	77 74 74 78 77 73 78 76 71 73	18 20 19 17 19 21 17 18 23 22 21	3 3 5 3 2 5 3 4 4 4 5	2 2 2 1 1 1 2 1 2 1 2	1 1 * * 1 * * 1 *
C.	Immigration Sep 2-9, 2014 Sep 12-16, 2012 Apr 4-15, 2012 Jul 21-Aug 5, 2010 Mid-October, 2008 August, 2008 Late May, 2008 October, 2007 June, 2007	62 41 42 58 49 52 54 56	28 37 35 29 32 33 32 31 34	5 13 15 8 13 10 9 7	5 6 6 4 5 4 3 4	1 2 1 1 1 1 2 2
d.	The environment Sep 2-9, 2014 Jul 21-Aug 5, 2010 Mid-October, 2008 August, 2008	54 57 57 59	32 33 31 31	9 7 8 6	5 3 3 3	1 1 1

In all 2004 trends and the June 2007 trend, question began: "In making your decision about who to vote for." In all 2008 and 2012 trends, question began: "In making your decision about who to vote for this fall." In the October 2007 trend, question began: "In making your decision about who to vote for in next year's election."

**24** PEW RESEARCH CENTER

#### Q.13 CONTINUED...

Q.13 C	Late May, 2008 October, 2007 June, 2007 Mid-October, 2004 August, 2004	Very important 62 58 55 53	Somewhat important 27 31 36 37 35	Not too important 8 8 6 7 7	Not at all important 3 2 3 2 3 2 3	(VOL.) <u>DK/Ref</u> * 1 * 1
e.	Gay marriage Sep 2-9, 2014 Jul 21-Aug 5, 2010 Mid-October, 2008 August, 2008 Late May, 2008 October, 2007 Mid-October, 2004 August, 2004	32 29 28 28 28 22 32 34	22 20 21 20 21 21 21 22	14 16 21 18 19 21 19	28 32 27 32 29 32 24 30	3 2 3 2 3 4 3 2
f.	Abortion Sep 2-9, 2014 Sep 12-16, 2012 Apr 4-15, 2012 Jul 21-Aug 5, 2010 Mid-October, 2008 August, 2008 Late May, 2008 October, 2007 June, 2007 Mid-October, 2004 August, 2004	46 46 39 43 41 39 40 39 40 47 45	24 24 25 24 29 26 27 26 30 27 25	11 13 14 13 16 17 15 17 13 12	16 14 18 17 12 15 15 13 14 11	3 4 3 2 3 5 3 3 3
g.	Terrorism	75 60 59 71 69 72 68 69 69 77	17 27 25 18 20 20 23 22 24 17	4 7 9 6 7 5 6 5 4 3	3 4 5 3 3 2 2 2 3 2 2 2	1 2 1 1 1 1 1 1 1 1
h.	The federal budget deficit Sep 2-9, 2014 Sep 12-16, 2012 Apr 4-15, 2012 Jul 21-Aug 5, 2010 Late May, 2008 October, 2007 Mid-October, 2004 August, 2004	65 68 74 69 69 61 57	25 23 19 22 21 28 32 35	5 6 4 5 4 8 7 7	3 2 2 2 3 1 3 3	2 1 1 2 3 2 1 *
i.	Foreign policy Sep 2-9, 2014 Sep 12-16, 2012 Apr 4-15, 2012	64 60 52	26 31 38	4 5 6	4 2 2	2 1 2

#### Q.13 CONTINUED...

		Very <u>important</u>	Somewhat <u>important</u>	Not too important	Not at all important	(VOL.) DK/Ref
j.	Birth control					
	Sep 2-9, 2014	36	25	17	19	3
	Apr 4-15, 2012	34	23	18	22	3
k.	Economic inequality					
	Sep 2-9, 2014	57	27	8	6	2

QUESTIONS 14, 18-19, 35-39, 42, 47, 52 HELD FOR FUTURE RELEASE QUESTIONS 15-16, 53-54 PREVIOUSLY RELEASED NO QUESTIONS 17, 20-34, 40-41, 43-46, 48-51, 55-58

#### **ASK ALL:**

Next,

Q.59 Do you approve or disapprove of the health care law passed by Barack Obama and Congress in 2010?

			(VOL.)
	<u>Approve</u>	<u>Disapprove</u>	DK/Ref
Sep 2-9, 2014	44	52	4
Apr 23-27, 2014	41	55	4
Apr 3-6, 2014 (U)	37	50	12
Feb 27-Mar 16, 2014	41	53	5
Dec 3-8, 2013 (U)	41	54	5
Oct 9-13, 2013	41	52	7
Sep 4-8, 2013 (U)	42	53	5
Jun 28-Jul 9, 2012 <sup>9</sup>	47	43	9
Jun 7-17, 2012	43	48	9
Apr 4-15, 2012	41	49	10
Mar 7-11, 2012	47	45	8
Jan 5-9, 2011	41	48	11
Nov 4-7, 2010	43	47	10
Sep 9-12, 2010	38	45	17
Aug 25-Sep 6, 2010	44	46	10
Jul 8-11, 2010	35	47	17
Apr 1-5, 2010	40	44	16

#### **NO QUESTION 60**

#### **ASK ALL:**

Q.61 So far, that is up until today, has the health care law had a mostly positive, mostly negative, or not much of an effect on you and your family?

		(U)	(U)	(U)
Sep 2-9		Apr 3-6	Dec 3-8	Sep 4-8
2014		2014	<u>2013</u>	2013
19	Mostly positive	17	15	17
26	Mostly negative	24	23	20
54	Not much of an effect	57	60	63
1	Don't know/Refused (VOL.)	2	2	1

Prior to September 2013, the question asked about "the health care legislation." In addition, the reference to when the law was passed has changed over time: January 2011 referenced the legislation passed "last year," November 2010 used "earlier this year," September through July, 2010 used "in March," and April 2010 used "last month."

#### **ASK ALL:**

Q.62 And looking ahead, do you think the overall effect of the health care law on you and your family over the coming years will be mostly positive, mostly negative, or will it not affect you much either way?

		(U)	(U)	(U)
Sep 2-9		Apr 3-6	Dec 3-8	Sep 4-8
<u>2014</u>		<u>2014</u>	<u>2013</u>	<u>2013</u>
27	Mostly positive	29	26	25
38	Mostly negative	35	38	41
33	Not much of an effect	30	32	31
3	Don't know/Refused (VOL.)	6	4	4

#### **ASK ALL:**

Now thinking about the effect of the 2010 health care law on the country as a whole...

Q.63 So far, that is up until today, has the health care law had a mostly positive, mostly negative, or not much of an effect on the country as a whole?

		(U)	(U)	(U)
Sep 2-9		Apr 3-6	Dec 3-8	Sep 4-8
<u>2014</u>		<u>2014</u>	<u>2013</u>	<u>2013</u>
33	Mostly positive	30	23	24
45	Mostly negative	43	49	38
18	Not much of an effect	17	22	31
5	Don't know/Refused (VOL.)	10	6	7

#### ASK ALL:

Q.64 And looking ahead, do you think the overall effect of the health care law on the country as a whole over the coming years will be mostly positive, mostly negative, or will it not affect the country much either way?

		(U)	(U)	(U)
Sep 2-9		Apr 3-6	Dec 3-8	Sep 4-8
2014		2014	<u>2013</u>	2013
37	Mostly positive	38	39	35
46	Mostly negative	44	45	47
13	Not much of an effect	12	11	14
3	Don't know/Refused (VOL.)	6	4	4

NO QUESTIONS 65-66, 70-77 QUESTIONS 67-68, 78-81 HELD FOR FUTURE RELEASE QUESTIONS 69 PREVIOUSLY RELEASED

**ASK ALL:** 

PARTY In politics TODAY, do you consider yourself a Republican, Democrat, or independent? **ASK IF INDEP/NO PREF/OTHER/DK/REF (PARTY=3,4,5,9):**PARTYLN As of today do you lean more to the Republican Party or more to the Democratic Party?

				(VOL.)	(VOL.)			
				No	Other	(VOL.)	Lean	Lean
<u>R</u>	<u>epublican</u>	<b>Democrat</b>	<u>Independent</u>	preference	party	DK/Ref	<u>Rep</u>	<u>Dem</u>
Sep 2-9, 2014	24	33	38	3	1	2	15	15
Aug 20-24, 2014	24	31	37	4	1	4	15	16
Jul 8-14, 2014	25	34	37	2	1	1	16	15
Apr 23-27, 2014	24	30	41	2	1	2	18	17
Jan 23-Mar 16, 2014	22	31	41	3	1	2	17	17
Feb 14-23, 2014	22	32	39	4	1	2	14	17
Jan 15-19, 2014	21	31	41	3	1	2	18	16
Dec 3-8, 2013	24	34	37	3	*	2	17	15
Oct 30-Nov 6, 2013	24	32	38	4	*	2	16	14
Oct 9-13, 2013	25	32	37	3	1	3	16	18
Sep 4-8, 2013	26	32	38	3	1	1	17	15
Yearly Totals								
2013	23.9	32.1	38.3	2.9	.5	2.2	16.0	16.0
2012	24.7	32.6	36.4	3.1	.5	2.7	14.4	16.1
2011	24.3	32.3	37.4	3.1	.4	2.5	15.7	15.6
2010	25.2	32.7	35.2	3.6	.4	2.8	14.5	14.1
2009	23.9	34.4	35.1	3.4	.4	2.8	13.1	15.7
2008	25.7	36.0	31.5	3.6	.3	3.0	10.6	15.2
2007	25.3	32.9	34.1	4.3	.4	2.9	10.9	17.0
2006	27.8	33.1	30.9	4.4	.3	3.4	10.5	15.1
2005	29.3	32.8	30.2	4.5	.3	2.8	10.3	14.9
2004	30.0	33.5	29.5	3.8	.4	3.0	11.7	13.4
2003	30.3	31.5	30.5	4.8	.5	2.5	12.0	12.6
2002	30.4	31.4	29.8	5.0	.7	2.7	12.4	11.6
2001	29.0	33.2	29.5	5.2	.6	2.6	11.9	11.6
2001 Post-Sept 11	30.9	31.8	27.9	5.2	.6	3.6	11.7	9.4
2001 Pre-Sept 11	27.3	34.4	30.9	5.1	.6	1.7	12.1	13.5
2000	28.0	33.4	29.1	5.5	.5	3.6	11.6	11.7
1999	26.6	33.5	33.7	3.9	.5	1.9	13.0	14.5
1998	27.9	33.7	31.1	4.6	.4	2.3	11.6	13.1
1997	28.0	33.4	32.0	4.0	.4	2.3	12.2	14.1
1996	28.9	33.9	31.8	3.0	.4	2.0	12.1	14.9
1995	31.6	30.0	33.7	2.4	.6	1.3	15.1	13.5
1994	30.1	31.5	33.5	1.3		3.6	13.7	12.2
1993	27.4	33.6	34.2	4.4	1.5	2.9	11.5	14.9
1992	27.6	33.7	34.7	1.5	0	2.5	12.6	16.5
1991	30.9	31.4	33.2	0	1.4	3.0	14.7	10.8
1990	30.9	33.2	29.3	1.2	1.9	3.4	12.4	11.3
1989	33	33	34					
1987	26	35	39					

#### ASK REPUBLICANS AND REPUBLICAN LEANERS ONLY (PARTY=1 OR PARTYLN=1):

TEAPARTY3 From what you know, do you agree or disagree with the Tea Party movement, or don't you have an opinion either way?

#### BASED ON REPUBLICANS AND REPUBLICAN LEANERS [N=863]

				(VOL.)		Not
			No opinion	Haven't	(VOL.)	heard of/
	<u>Agree</u>	<u>Disagree</u>	either way	heard of	Refused	<u>DK</u>
Sep 2-9, 2014	38	10	50	1	1	
Aug 20-24, 2014	34	10	53	*	2	
Jul 8-14, 2014	35	12	50	2	1	
Apr 23-27, 2014	33	11	54	1	1	
Jan 23-Mar 16, 2014	37	11	50	1	1	
Feb 14-23, 2014	36	9	54	1	1	
Jan 15-19, 2014	35	12	52	1	*	
Dec 3-8, 2013	32	9	57	1	1	
Oct 30-Nov 6, 2013	40	9	48	2	1	
Oct 9-13, 2013	41	11	45	2	1	
Sep 4-8, 2013	35	9	54	1	1	
Jul 17-21, 2013	37	10	50	2	1	
Jun 12-16, 2013	44	9	46	1	2	
May 23-26, 2013	41	7	48	1	3	
May 1-5, 2013	28	8	61	2	1	
Mar 13-17, 2013	43	7	47	1	1	
Feb 13-18, 2013	36	9	52	1	3	
Feb 14-17, 2013	43	9	45	1	2	
Jan 9-13, 2013	35	10	51	2	2	
Dec 5-9, 2012	37	11	51	1	*	
Oct 31-Nov 3, 2012 (RVs)	40	8	49	1	2	
Oct 4-7, 2012	38	9	50	1	3	
Sep 12-16, 2013	39	7	52	1	1	
Jun 28-Jul 9, 2012	40	9	47	2	1	
Jun 7-17, 2012	42	8	48	1	1	
May 9-Jun 3, 2012	36	9	53	1	2	
Apr 4-15, 2012	42	8	48	1	1	
Mar 7-11, 2012	38	10	49	2	1	
Feb 8-12, 2012	40	7	51	1	1	
Jan 11-16, 2012	42	8	47	1	1	
Jan 4-8, 2012	37	8	52	1	1	
Dec 7-11, 2011	40	9	48	2	1	
Nov 9-14, 2011	41	9	49	*	1	
Nov 9-14, 2011	41	9	49	*	1	
Sep 22-Oct 4, 2011	37	11	51	1	1	
Aug 17-21, 2011	43	7	49	*	1	
Jul 20-24, 2011	40	7	51	*	1	
Jun 15-19, 2011	42	9	47	1	1	
May 25-30, 2011	37	7	52	1	3	
Mar 30-Apr 3, 2011	45	9	46	*	1	
Mar 8-14, 2011	37	7	54	1	*	
Feb 22-Mar 1, 2011	41	9	48	1	1	
Feb 2-7, 2011 <sup>10</sup>	43	8	47	1	1	
Jan 5-9, 2011	45	6	47	1	1	
Dec 1-5, 2010	48	5	45	1	1	
Nov 4-7, 2010	51	5	42	1	1	
Oct 27-30, 2010 (RVs)	58	5	27		1	9

In the February 2-7, 2011, survey and before, question read "...do you strongly agree, agree, disagree or strongly disagree with the Tea Party movement..." In October 2010 and earlier, question was asked only of those who had heard or read a lot or a little about the Tea Party. In May 2010 through October 2010, it was described as: "the Tea Party movement that has been involved in campaigns and protests in the U.S. over the past year." In March 2010 it was described as "the Tea Party protests that have taken place in the U.S. over the past year."

#### **TEAPARTY3 CONTINUED...**

				(VOL.)		Not
			No opinion	Haven't	(VOL.)	heard of/
	<u>Agree</u>	<u>Disagree</u>	either way	heard of	Refused	<u>DK</u>
Oct 13-18, 2010 (RVs)	54	5	30		1	10
Aug 25-Sep 6, 2010 (RVs)	56	6	29		*	9
Jul 21-Aug 5, 2010	46	5	36		1	13
Jun 16-20, 2010	46	5	30		*	19
May 20-23, 2010	53	4	25		1	16
Mar 11-21, 2010	48	4	26		1	21

#### **QUESTIONS 82-87 HELD FOR FUTURE RELEASE**

#### ASK ALL REGISTERED VOTERS (REG=1):

PVOTE12A In the 2012 presidential election between Barack Obama and Mitt Romney, did things come up that kept you from voting, or did you happen to vote?

#### **BASED ON REGISTERED VOTERS [N=1,552]:**

Sep 2-9		July 17-21
<u>2014</u>		<u>2013</u>
88	Voted	87
11	Did not vote (includes too young to vote)	12
1	Don't remember if voted/Refused (VOL.)	*

#### ASK ALL REGISTERED VOTERS (REG=1):

SCALE10

I'd like you to rate your chance of voting in November on a scale of 10 to 1. If TEN represents a person who definitely will vote and ONE represents a person who definitely will NOT vote, where on this scale of 10 to 1 would you place yourself?

#### BASED ON REGISTERED VOTERS [N=1,552]:

2014 Floation	Definitel will vote <u>10</u>		<u>8</u>	<u>7</u>	<u>6</u>	<u>5</u>	<u>4</u>	<u>3</u>		efinitely I not vote <u>1</u>	(VOL.) DK/Ref
2014 Election Sep 2-9, 2014 2012 Election	71	7	8	3	2	4	1	1	*	2	2
Oct 31-Nov 3, 2012 <sup>11</sup> Oct 24-28, 2012	88 84	3	2 4	1 2	1	2	* * *	*	*	1 2	1 *
Oct 4-7, 2012 Sep 12-16, 2012 <b>2010 Election</b>	85 84	4 5	3 4	2 2	1 1	1 2	*	1 *	*	2 1	2 1
Oct 27-30, 2010 Oct 13-18, 2010 Aug 25-Sep 6, 2010	72 71 71	6 8 9	5 7 7	4 3 3	1 2 2	4 2 4	* 1 1	1 1 1	1 * *	3 4 2	1 1 1
2008 Election November, 2008 Late October, 2008	86 86	5 5	3 2	1 1	*	2 2	*	*	*	2 3	1 1
Mid-October, 2008 Mid-September, 2008 August, 2008 July, 2008	86 84 80 80	5 6 6 7	3 3 5 4	1 1 2 2	1 1 1 1	1 2 2 3	* 0 * *	* * 1 1	* 1 *	2 1 2 2	1 1 1 0
2006 Election November, 2006 Late October, 2006 Early October, 2006 September, 2006	72 71 68 67	7 8 10 9	5 9 9	3 4 4 2	2 2 1 2	4 3 4 5	* * *	1 1 1 1	1 * * 1	4 1 2 2	1 1 1 1

In Oct 31-Nov 3, 2012, Oct 24-28, 2012, Oct 4-7, 2012, Oct 27-30, 2010, Oct 13-18, 2010, Late October, Mid-October and November 2008, November 2006, November 2004 and Early November 2002, the "10 – definitely will vote" category also includes people who volunteered that they already voted.

#### SCALE10 CONTINUED...

Definitely									Definitely			
V	will vote							will not vote (VOL.)				
	<u>10</u>	<u>9</u>	<u>8</u>	<u>7</u>	<u>6</u>	<u>5</u>	<u>4</u>	<u>3</u>	<u>2</u>	<u>1</u>	DK/Ref	
2004 Election												
November, 2004	87	4	3	1	1	1	*	*	*	2	1	
Mid-October, 2004	87	4	3	1	1	1	*	*	*	2	1	
2002 Election												
Early November, 2002	66	9	9	3	1	4	1	1	1	5	1	
Early October, 2002	64	10	10	4	3	4	1	*	*	2	2	
2000 Election												
Early November, 2000	80	6	5	2	1	3	*	*	*	3	1	
Late October, 2000	83	5	5	1	1	2	*	1	1	1	*	
Mid-October, 2000	80	7	4	3 2	1	3 2	1	*	*	1	1	
Early October, 2000	78	7	5	2	2	2	*	1	1	1	1	
1998 Election												
Late October, 1998	70	6	7	4	1	4	1	1	1	4	1	
Early October, 1998	64	9	10	4	2	4	1	2	1	2	1	
1996 Election												
November, 1996	77	7	7	2	1	2	*	1	*	2	1	
October, 1996	77	9	7	2	2	2	*	*	*	1	*	
Late September, 1996	78	10	6	2	1	1	*	*	*	1	1	
1994 Election												
November, 1994	67	9	8	2	2	4	1	1	1	3	2	
Late October, 1994	66	10	9	4	2	4	1	1	*	2	1	
1992 Election												
Gallup: September, 1992	77	5	4	3	2	4	*	1	*	4	*	
1988 Election												
Gallup: November, 1988	77	7	6	2	1	3	*	*	*	2	2	
Gallup: October, 1988	73	8	7	3	2	3	1	*	*	1	2	

#### Key to Pew Research trends noted in the topline:

(U) Pew Research Center/USA Today polls

(WP) Pew Research Center/Washington Post polls